

ACC# 739022

DP-MS-80-129

EFFECT OF HYDROGEN ON WORK HARDENING OF TYPE 304L AUSTENITIC STAINLESS STEEL

by

George R. Caskey, Jr.

E. I. du Pont de Nemours & Company Savannah River Laboratory Aiken, South Carolina 29808

Proposed for publication in Scripta Metallurgica

This paper was prepared in connection with work under Contract No. DE-AC09-76SR00001 with the U. S. Department of Energy. By acceptance of this paper, the publisher and/or recipient acknowledges the U. S. Government's right to retain a nonexclusive, royaltyfree license in and to any copyright covering this paper, along with the right to reproduce and to authorize others to reproduce all or part of the copyrighted paper.

RECORD COPY

1 .

This document was prepared in conjunction with work accomplished under Contract No. DE-AC09-76SR00001 with the U.S. Department of Energy.

DISCLAIMER

This report was prepared as an account of work sponsored by an agency of the United States Government. Neither the United States Government nor any agency thereof, nor any of their employees, makes any warranty, express or implied, or assumes any legal liability or responsibility for the accuracy, completeness, or usefulness of any information, apparatus, product or process disclosed, or represents that its use would not infringe privately owned rights. Reference herein to any specific commercial product, process or service by trade name, trademark, manufacturer, or otherwise does not necessarily constitute or imply its endorsement, recommendation, or favoring by the United States Government or any agency thereof. The views and opinions of authors expressed herein do not necessarily state or reflect those of the United States Government or any agency thereof.

This report has been reproduced directly from the best available copy.

Available for sale to the public, in paper, from: U.S. Department of Commerce, National Technical Information Service, 5285 Port Royal Road, Springfield, VA 22161, phone: (800) 553-6847, fax: (703) 605-6900, email: orders@ntis.fedworld.gov online ordering: http://www.ntis.gov/ordering.htm

Available electronically at http://www.doe.gov/bridge

Available for a processing fee to U.S. Department of Energy and its contractors, in paper, from: U.S. Department of Energy, Office of Scientific and Technical Information, P.O. Box 62, Oak Ridge, TN 37831-0062, phone: (865) 576-8401, fax: (865) 576-5728, email: reports@adonis.osti.gov

DP-MS-80-129

. ۱۹ م میں میں

EFFECT OF HYDROGEN ON WORK HARDENING OF TYPE 304L AUSTENITIC STAINLESS STEEL*

by

G. R. Caskey, Jr.

E. I. du Pont de Nemours & Co. Savannah River Laboratory Aiken, SC 29808

ABSTRACT

The grain size and strain dependence of work hardening in Type 304L stainless steel were analyzed between 200 and 250 K where hydrogen damage is greatest. Tensile data were obtained for specimens of several grain sizes, both with and without prior exposure to hydrogen gas at 69 MPa pressure. The analysis suggests that hydrogen has little influence on lattice friction stress but has a large effect on dislocation interaction and the back stress of dislocation pileups.

- 1 -

^{*} The information contained in this article was developed during the course of work under Contract No. DE-AC09-76SR00001 with the U. S. Department of Energy.

INTRODUCTION

Hydrogen damage studies of Type 304L austenitic stainless steel over the past several years have emphasized fracture properties.¹,² In past studies, flow stress was observed to increase if hydrogen were dissolved in the alloy.² The present study examines the grain size dependence of flow stress at temperatures of 200 to 250 K where hydrogen damage in Type 304L austenitic stainless steel is greatest.³

EXPERIMENTAL DETAILS

Smooth-bar tensile specimens with a 4.8-mm diameter and a 25-mm-gage length were machined from the bar stock of a single heat of consumable electrode, vacuum-melted steel (Table 1). The average grain size of this steel was American Society for Testing Material (ASTM) 11.4 \pm 0.25 (6.4 \pm 0.2 μ m). Grain size was estimated according to the ASTM method of estimating grain size of metal (E112-77), except that both twin and grain boundaries were counted. Coherent twin boundaries were included because they have many properties in common with grain boundaries, such as acting as barriers to dislocation motion and dislocation sources during deformation.⁴ Specimens with ASTM grain sizes of about 7 (26 μ m), about 6 (50 μ m), and 1 (300 μ m) were obtained by vacuum annealing for 24 hours at 1170, 1270, and 1470 K, respectively.

- 2 -

The tensile specimens were saturated with hydrogen when exposed to deuterium gas at 620 K for three weeks at a pressure of 69 MPa. Deuterium concentrations of the specimens analyzed with a LECO^m model RH-1 Hydrogen Determinator (Leco Corp., St. Joseph, MI) averaged 4.7-cc D_2/cc alloy (54 wt. ppm).

Specimens were broken in tension at a constant crosshead speed of 0.0085 mm/sec. The test temperature was 200 to 240 K, which was within the region of maximum hydrogen damage for Type 304L stainless steel. Stress-strain curves are shown in Figure la for specimens without any hydrogen exposure and in Figure 1b for specimens exposed to 69 MPa hydrogen. Plastic deformation of Type 304L stainless steel was strongly influenced by the planar slip mode and the formation of strain-induced martensite at these temperatures. The stress-strain curves are not linear on a loglog plot because of the martensite transformation which becomes detectable at a strain of 0.05. Furthermore, because exposure to hydrogen prior to testing suppresses the stain-induced transformation to martensite at the indicated test temperature, the stress-strain curves of the hydrogen-saturated specimens (Figure 1b) differ slightly in shape from the stress-strain curves with no hydrogen⁵ (Figure 1a).

ANALYSIS OF WORK HARDENING

The grain size dependence of the flow stress (σ_f) was analyzed by the Hall-Petch relation $\sigma_f = \sigma_0 + k_f d^{-1/2}$

- 3 -

where σ_0 and k_f were constants, and d was the grain diameter. Hall-Petch plots were made for several values of plastic strain from $\varepsilon_p = 0.01$ to 0.20. Representative plots are shown in Figure 2 for strains of 0.05 and 0.10. The grain size dependence of σ_f was small as observed in other alloys with a face-centered cubic lattice.⁶ Furthermore, both σ_0 and k_f were functions of strain.

Hydrogen dissolved in the specimens increased the grain size dependence of the flow stress. However, when specimens that did not contain dissolved hydrogen were tested in a high-pressure hydrogen environment, the grain size dependence of the flow stress was unchanged (Figure 3). This contrast in behavior between internal and external hydrogen sources indicated that external hydrogen damage was related to surface or near-surface processes only as suggested by other studies.⁷

The constants σ_0 and k_f were further analyzed by a technique proposed by Meakin and Petch.⁸ As seen in Figures 4a and 4b, σ_0 varied linearly with strain, whereas k_f had a parabolic strain dependence up to a strain of 0.07 with no hydrogen and a strain dependence of 0.04 with hydrogen. The strain dependence of σ_0 may be written $\sigma_0 = \sigma_0'$ as where σ_0' and a (work hardening rate) are new constants dependent on the hydrogen content of the alloy. As seen in Table 2, hydrogen at a level of about 5 cc H_2/cc alloy increased σ_0 but decreased a. Thus, a small

- 4 -

increase occurred in lattice friction associated with the interstitial hydrogen. Linear strain hardening of σ_0 continued to a strain of 0.2, the largest strain that was analyzed.

1.

The strain hardening contribution of k_f was parabolic to strains of around 0.04 to 0.07. This dependence may be expressed as $k_f = k_f' + b\epsilon^{1/2}$. The constant k_f' was decreased about 50% by hydrogen, and the constant b was increased by a factor of nine (Table 2). The major effect of hydrogen on work hardening, as reflected in the large change in b, appears to be associated with dislocation interactions in the grain boundary regions.⁶ The effect of hydrogen on lattice friction was secondary.

The planar slip mode in Type 304L stainless steel was clearly reflected at low strain $\varepsilon_p < 0.05$ where k_f has a parabolic dependence on strain. Similar behavior was reported for alpha brass⁸ and Type 330 stainless steel⁹, alloys which also had lowstacking fault energies.

The parabolic strain hardening term was explained by an average slip distance comparable to the grain size and work hardening by dislocation intersection.⁸ This latter process is responsible for the break in the parabolic strain dependence of k_f . In the present case, strain-induced martensite formation begins at a strain of about 0.05⁵ and may also contribute to reduction in k_f with further strain.

- 5 -

Evidence from analysis of grain size dependence of flow stress in Type 304L stainless steel indicates that the back stress of dislocation pileups controls work hardening rather than the forward stress across grain boundaries. Furthermore, hydrogen renders dislocation intersection substantially more difficult, an effect that may rise from hydrogen trapped in the dislocation stress fields.

.

1.5

REFERENCES

 M. R. Louthan, Jr., G. R. Caskey, Jr., J. A. Donovan, and D. E. Rawl, Jr. Mat. Sci. Eng. 10, 357 (1972). 28 54

- 2. G. R. Caskey, Jr. Scripta Met. 11, 1077 (1977).
- G. R. Caskey, Jr. "Hydrogen-Induced Brittle Fracture in Type 304L Austenitic Stainless Steel." <u>Fractography in Materials</u> <u>Science.</u> ASTM STP American Society for Testing and <u>Materials</u>, Special Technical Publication (to be published in 1981).
- 4. D. Kuhlman-Wilsdorf and H. Wilsdorf. <u>Acta Met. 1</u>, 394, (1953).
- 5. G. R. Caskey, Jr. "The Role of Twinning and Transformation in Hydrogen Embrittlement Degradation of Engineering Materials." <u>Environmental Degradation of Engineering</u> <u>Materials.</u> p. 437, Ed. M. R. Louthan, Jr. and R. P. McNitt, Virginia Polytechnic Institute, Blacksburg, VA (1977).
- 6. H. Mecking. "Deformation of Polycrystals." <u>Strength of Metals and Alloys</u>. Vol. 3, pp. 1573-1574, Ed. P. Haasen, V. Gerold, and G. Kortorz, Pergamon Press, New York, NY (1980).
- G. R. Caskey, Jr. and J. A. Donovan. "Effect of Heat Treatment on Fracture of Type 304L Stainless Steel in a Hydrogen Environment." <u>AIME Fall meeting</u>. CONF. 790910-3, September 16-20, 1979, Milwaukee, WI (1980).
- 8. J. D. Meakin and N. J. Petch. "Substructure and Flow Stress of Polycrystals." Symposium on the <u>Role of Substructure in</u> <u>the Mechanical Behavior of Metals</u>. Aeronautical Systems <u>Division Report ASD-TDR-63-324</u>, p. 243, Wright Patterson Air Force Base, OH (1963).
- 9. S. E. Sonon and G. V. Smith. Trans. ASM 58, 353, (1965).

- 7 -

TABLE	1
-------	---

. . . .

Type 304L Stainless Steel Chemical Composition, wt %

<u>C</u>	Mn	<u>P</u>	<u>S</u>	Si	Cr	<u>Ni</u>	Mo
0.03	1.57	0.015	0.008	0.43	18.35	10.29	0.17

11

-

.

TABLE 2

. .

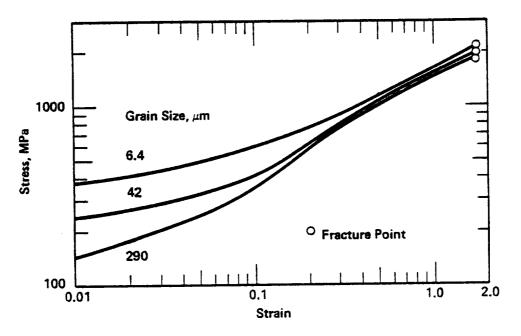
.

σο			k _f			
Exposure	σ _o ', MPa	a, MPa/strain	k _f ' MPaõm	b, MPa√µm/√strain		
None	78	2370	660	360		
69 MPa H ₂	106	1860	430	3330		

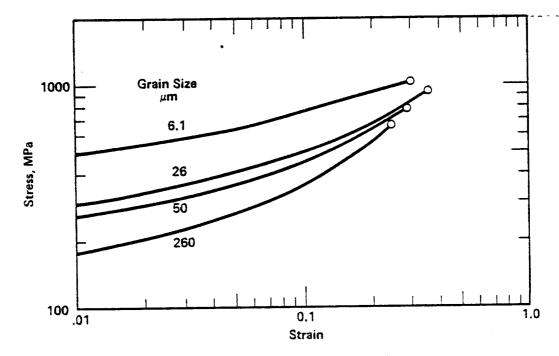
Hall-Petch Parameters

- 9 -

-



la. No Hydrogen Exposure



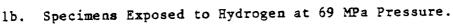


FIGURE 1. True Stress - Natural Strain Curves in Type 304L Stainless Steel

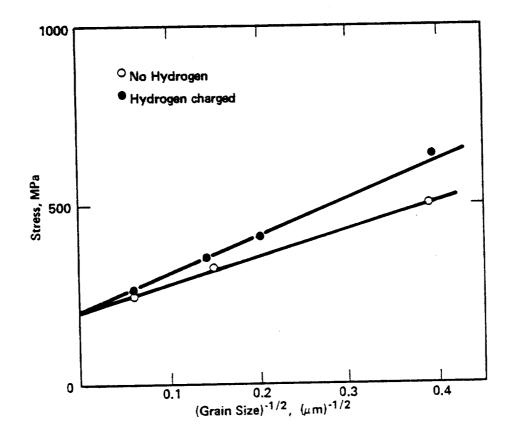


FIGURE 2. Hall-Petch Plot of Flow Stress at 0.05 Plastic-Strain.

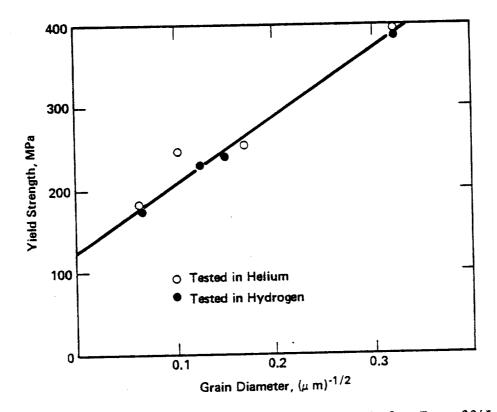
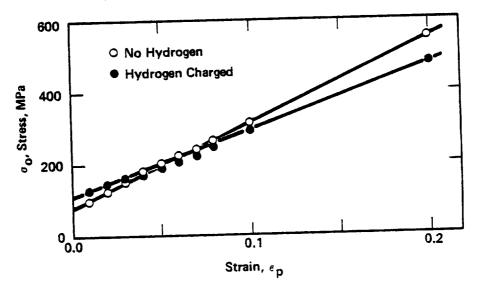
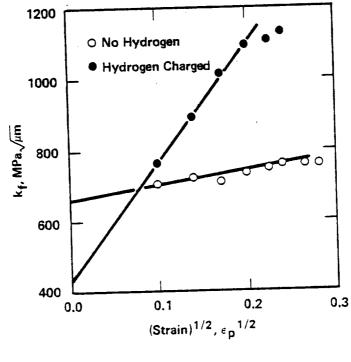


FIGURE 3. Hall-Petch Plot of Yield Strength for Type 304L Stainless Steel Tested in High-Pressure Helium or Hydrogen Environments



4a. Strain, ε_p



4b. k_f

FIGURE 4. Strain Dependence of Hall-Petch Parameters

CC: J. M. Gaver, DOE-SR S. Mirshak -I. B. New, SRL R. L. Folger E. J. Majzlik TIS

April 27, 1981

TO DISTRIBUTION

K

Attached is a copy of the following:

DP-MS-80-129, "Effect of Hydrogen on Work Hardening of Type 304L Austenitic Stainless Steel," by G. R. Caskey, Jr.

This paper is proposed for publication in Scripta Metallurgica.

If there are comments about its release, notify the TIS office within 14 days (Ext. 3598).

For any technical clarification, we suggest you call:

R. L. Folger, Research Manager Hydrogen & Ceramic Technology Division Savannah River Laboratory