USAR Command and Control – Northeast

Recommendation: Realign Pitt USARC, Coraopolis, PA by disestablishing the HQ 99th Regional Readiness Command and establishing a Northeast Regional Readiness Command Headquarters at Ft. Dix, NJ. Close Camp Kilmer, NJ and relocate the HQ 78th Division at Ft. Dix, NJ. Realign Ft. Totten, NY by disestablishing the HQ 77th Regional Readiness Command and establishing a Maneuver Enhancement Brigade at Ft. Dix, NJ. Realign Ft. Sheridan IL by relocating the 244th Aviation Brigade to Ft. Dix, NJ. Realign Ft. Dix, NJ by relocating Equipment Concentration Site 27 to the New Jersey Army National Guard Mobilization and Training Equipment Site joint facility at Lakehurst, NJ. Close Charles Kelly Support Center and relocate units to Pitt US Army Reserve Center, PA. Close Carpenter USARC, Poughkeepsie, NY, close McDonald USARC, Jamaica, NY, close Ft. Tilden USARC, Far Rockaway, NY, close Muller USARC, Bronx, NY, and

relocate units to a new Armed Forces Reserve Center at Ft. Totten, NY. Close the United States Army Reserve Center on Ft. Hamilton, NY and relocate the New York Recruiting Battalion Headquarters and Army Reserve units into a new Armed Forces Reserve Center on Ft. Hamilton, NY. The new AFRC shall have the capacity to accommodate units from the NYARNG 47th Regiment Marcy Armory, Brooklyn and the Brooklyn Bedford Armory/OMS, Brooklyn NY if the state decides to relocate those National Guard units.

Justification: This recommendation transforms Reserve Component facilities and command and control structure throughout the Northeast Region of the United States. The implementation of this recommendation will enhance military value, improve homeland defense capability, greatly improve training and deployment capability, create significant efficiencies and cost savings, and is consistent with the Army's force structure plans and Army transformational objectives.

This recommendation is the result of a nation-wide analysis of Reserve Component installations and facilities conducted by a team of functional experts from Headquarters, Department of the Army, the Office of the State Adjutant General, and the Army Reserve Regional Readiness Command.

This recommendation transforms Army Reserve command and control by consolidating four major headquarters onto Ft. Dix, NJ; this recommendation supports the Army Reserve's nationwide Command and Control restructuring initiative to reduce Regional Readiness Commands from ten to four. The realignment of Pitt USARC, Coraopolis, PA by the disestablishment of the 99th Regional Readiness Command allows for the establishment of the Northeast Regional Readiness Command Headquarters at Ft. Dix, New Jersey which will further support the re-engineering and streamlining of the Command and Control structure of the Army Reserves throughout the United States. This restructuring will allow for the closure of Camp Kilmer, NJ and the relocation of the HQ 78th Division to Ft. Dix and establishment of one of the new Army Reserve Sustainment Units of Action which establishes a new capability for the Army Reserve while increasing the support capabilities of the Army Reserve to the Active Army. To further support restructuring; the realignment of Ft. Totten and the disestablishment of the HQ

77th RRC will enable the establishment of a Maneuver Enhancement Brigade at Ft. Dix resulting in a new operational capability for the Army Reserve. The realignment of Ft. Sheridan, IL by relocating the 244th Aviation Brigade to Ft. Dix coupled with the Department of the Navy recommendation to close NAS Willow Grove, PA and relocate Co A/228th Aviation to Ft. Dix; consolidates Army aviation assets in one location. Other actions supporting restructuring include realigning maintenance functions on Ft. Dix, the closure of Charles Kelly Support Center, PA and relocation of multiple subordinate units to Pitt USARC, PA; and the closure of five US Army Reserve Centers in the greater New York City area with relocation of those units to Ft. Totten. These actions will significantly enhance training, mobilization, equipment readiness and deployment.

This recommendation reduces military manpower and associated costs for maintaining existing facilities by closing one Camp, five Army Reserve Centers, realigning five facilities and relocating forces to multiple installations throughout the Northeast Region of the United States. These actions will also improve business processes. The implementation of this recommendation and creation of these new command structures will enhance military value, improve homeland defense capability, greatly improve training and deployment capability, create significant efficiencies and cost savings, and is consistent with the Army's force structure plans and Army transformational objectives. The Department understands that the State of New York will close NYARNG Armories: 47th Regiment Marcy Armory, Brooklyn and Brooklyn Bedford Armory/OMS 12. The Armed Forces Reserve Centers will have the capability to accommodate these units if the State decides to relocate the units from these closed facilities into a new AFRC on Ft. Hamilton, NY.

This recommendation provides the opportunity for other Local, State, or Federal organizations to partner with the Reserve Components to enhance Homeland Security and Homeland Defense at a reduced cost to those agencies.

This recommendation considered feasible locations within the demographic and geographic areas of the closing facilities and affected units. The sites selected were determined as the best locations because they optimize the Reserve Components ability to recruit and retain Reserve Component soldiers and to train and mobilize units impacted by this recommendation.

Although not captured in the COBRA analysis, this recommendation avoids an estimated \$168,335,000 in mission facility renovation costs and procurement avoidance associated with meeting Anti Terror / Force Protection construction standards and altering existing facilities to meet unit training and communication requirements. Consideration of these avoided costs, would reduce costs and increase the net savings to the Department of Defense in the 6-year BRAC implementation period, and in the 20-year period used to calculate NPV.

Payback: The total estimated one-time cost to the Department of Defense to implement this recommendation is \$171.2M. The net of all costs and savings to the Department of Defense during the implementation period is a cost of \$44.3M. Annual recurring savings to the Department after implementation are \$35.9M with a payback expected in 5 years.

The net present value of the costs and savings to the Department over 20 years is a savings of \$302.1M.

Economic Impact on Communities: Assuming no economic recovery, this recommendation could result in the maximum potential job reductions (direct and indirect) over the 2006-2011 period, as follows:

Economic Area	<u>Direct Job</u> Reductions	Indirect Job Reductions	Total Job Reductions	% of Economic Area Employment
Edison, NJ Metropolitan				
Division	44	32	76	Less than 0.1%
New York-White Plains,				
NY-NJ Metropolitan				
Statistical Area	149	72	221	Less than 0.1%
Lake County-Kenosha				
County, IL-WI				
Metropolitan Division	34	53	87	Less than 0.1%
Pittsburgh Metropolitan				
Statistical Area	530	317	847	Less than 0.1%
Poughkeepsie-Newburgh-				
Middletown Metropolitan				
Statistical Area	9	5	14	Less than 0.1%

The aggregate economic impact of all recommended actions on these economic regions of influence was considered and is at Appendix B of Volume I.

Community Infrastructure Assessment: A review of the community attributes revealed no significant issues regarding the ability of the infrastructure of the communities to support missions, forces, and personnel. There are no known community infrastructure impediments to implementation of all recommendations affecting the installations in this recommendation.

Environmental Impact: This recommendation will require Air Conformity determination and New Source Review analysis and permitting at Fort Hamilton, Fort Totten, and Fort Dix. If facility demolition is required to enable new construction at Fort Hamilton, this may impact historic resources, causing construction delays and increased costs. Historic resources at Fort Dix and Fort Totten must be evaluated on a case-by-case basis, possibly causing construction delays and increased costs. Closure of Kelly Support Center will require consultations with the State Historic Preservation Office to ensure that historic properties are continued to be protected. Significant mitigation measures to limit releases may be required at Fort Hamilton and Fort Totten to reduce impacts to water quality and achieve US EPA water quality standards. Restoration and or monitoring of groundwater is required at Charles Kelly Support Center. This recommendation has no impact on dredging; land use constraints or sensitive resource areas; marine mammals, resources, or sanctuaries; noise; threatened and endangered species or critical habitat;

waste management; or wetlands. This recommendation will require spending approximately \$1.3M for waste management and/or environmental compliance activities. These costs were included in the payback calculation. Although no restoration costs were reported for Charles Kelly Support Center, future costs are likely. This recommendation does not otherwise impact the costs of environmental restoration, waste management, and environmental compliance activities. The aggregate environmental impact of all recommended BRAC actions affecting the installations in this recommendation has been reviewed. There are no known environmental impediments to implementation of this recommendation.

ARMY RC ASSETS (000 ft2)

Inst_Name	Aircraft Maint Hangar		Dining Facility	General Admin Bldg	Gen Purp Instr Bldg	Large Unit HQ Bldg	Org Classroom	RC Training Facility	Small Unit HQ Bldg	Vehicle Maint Shop	Vehicle Maint Shop, ARNG	Vehicle Maint Shop, USAR	Vehicle Parking
63rd RSC			5,087					1,497,025		192		225,013	509,961
65th RSC								290,086		40,655		95,260	201,743
70th RSC	12,000			19,000				705,061		6,150	5,200	120,110	217,305
77th RSC								1,760,898				352,022	501,588
81st RSC	86,390				22,209			3,604,549		8,658		578,802	1,183,963
88th RSC			5,210	21,954	38,216		18,944	4,202,727		3,280	8,150	1,002,992	1,834,808
89th RSC								1,750,285				293,984	536,654
90th RSC	33,717							2,839,776		526		477,381	821,199
94th RSC								1,023,006				263,910	305,271
96th RSC							1,800	1,143,705		1,757		227,135	359,786
99th RSC	164,561							2,713,564		265		615,378	988,879
Alabama (-)	181,135		2,800	88,651	21,327	3,272		2,407,896	7,064	1,718	280,000	6,773	325,746
Alaska	114,254	5,000	12,630	69,539	36,187			473,030		432	44,852		116,297
Arizona	147,418	18,250	27,971	100,790	15,400	42,575		473,502	6,165	36,614	195,715		339,875
Arkansas (-)								985,177			80,673		
Ashland			10,407	18,640	59,849								21,553
California (-)	265,604	27,252	54,950	259,460	107,505	20,140	5,582	2,226,325	13,680	2,794	301,224	62,058	318,329
Camp Atterbury		3,116	98,967	12,420	32,826	15,304		64,370	34,844	12,338	54,779		175,941
Camp Beauregard			34,589	28,740	18,634	6,289		53,909	8,476	19,257	75,730		11,024
Camp Blanding		2,815	71,262	62,824	66,189	27,937		39,199	32,073	2,626	60,007		137,709
Camp Dawson			21,537	16,051	8,595	1,706	1,200	19,745	3,982		65,925		9,661
Camp Dodge		140,396	17,887	127,025	24,570	17,646		192,230	17,121	36,288	81,395		206,751
Camp Edwards		2,304	25,470	20,417	845	28,751			324		32,135		199,377
Camp Ethan Allen		2,160	18,556	3,470	55,574	6,248	2,106	98,346	10,856	1,440	25,254		116,208
Camp Grafton		9,620	31,936	22,462	23,237	5,894		7,312	30,432		60,858		122,241
Camp Gruber		2,341	45,530	14,546	14,893	13,684			27,490		21,607		41,090
Camp Guernsey	2,800		31,619	15,590	25,003			1,123	3,437		26,383		
Camp McCain		2,840		2,918	13,132	2,030	18,900	29,405	10,257	272	44,708		35,986
Camp Rilea		4,500	5,300	4,392		11,934	13,087	22,620			22,583		66,666
Camp Ripley	14,340	720	216,230	67,477	116,105	98,646		80,968	62,484		329,896		374,909
Camp Roberts			92,480	61,961	23,548	20,793			38,616	801	94,144		135,304
Camp Robinson	45,830	2,100	45,073	178,169	148,484	4,846		135,163		8,260	191,424		646,686
Camp Santiago			70,485	42,738	2,048	12,991		15,590	21,320	3,168	76,830		80,783
Camp Shelby	35,744	28,159	244,883	136,155	157,031	76,015		75,786	96,585	99,674	207,591		28,733
Camp Smith		1,000	16,880	46,303	28,282			16,186			39,076		134
Camp Swift			19,485	21,608	2,392	2,386		27,490	8,624	441	7,910		3,933
Camp Williams			27,470	64,385	28,929	14,312	5,400	64,035	768	11,481	13,320		66,925
Camp Wolters			9,036	2,013						2,016	8,967		26,115
Colorado	38,716	144		64,737	31,864	13,128		474,487			127,779		73,884
Connecticut	180,165		5,080	20,264	117,410	16,410		1,036,243	3,840	2,400	107,451		82,166
Custer		23,567	37,844	9,206	52,168			64,739	8,700		12,988		159,112
Delaware	40,978	1,920	8,800	38,244	10,074			432,156	1,900	839	61,717		52,257
District of Columbia	20,186	·			,			677,564	,		38,807		,
Florida (-)	141,838			75,018				1,204,945		518	126,219		271,251
Fort Chaffee	,		120,695	99,614	75,225	126,526	22,007	5,261	93,531	219,700			137,407
Fort Harrison			10,239	40,271	23,321	1,000	,,,,,,	200,790	,	.,	50,508		25,200
Fort McClellan		728	50,790	94,963	58,987	25,438		3,594	30,717	10,177		İ	87,943
Fort Pickett	12,810	7.20	22,140	2,780	11,459	11,792		36,349	14,130	1,440		2,688	191,980
Georgia	116,880		240,471	144,886	23,536	31,010	17,679	1,117,233	73,420	5,750	187,180	,	656,280
Gowen Field	83,531	63,548	38,163		3,200	26,679	,570	44,670	89,361	100			388,123

Draft Deliberative Document - For Discussion Purposes Only - Do Not Release Under FOIA

ARMY RC ASSETS (000 ft2)

Inst_Name	Aircraft Maint Hangar	Applied Inst Bldg	Dining Facility	General Admin Bldg	Gen Purp Instr Bldg	Large Unit HQ Bldg	Org Classroom	RC Training Facility	Small Unit HQ Bldg	Vehicle Maint Shop	Vehicle Maint Shop, ARNG	Vehicle Maint Shop, USAR	Vehicle Parking
Grayling	45,019	5,152	174,183	105,576	9,276	31,597	1,412	29,403	106,650		66,576		99,330
Greenlief TS			5,104	4,281	8,000					2,928	9,378		15,189
Guam Territory		8,150	4,800	84,137	4,000		6,243	46,374			5,000		7,340
Hawaii	101,868		66,069	276,132	19,618	12,000		676,319			76,925		111,227
Idaho (-)			4,381	24,974				295,454			34,385		111,827
Illinois	83,813	754	17,152	131,042	26,760	32,224		2,367,689		8,710	191,702	22,171	1,648,524
Indiana (-)	99,105			80,921				1,628,801			209,400		650,618
Indiantown Gap	112,565		65,008	116,117	98,327		22,224	235,275		6,770	95,484	39,283	119,762
lowa (-)	114,665	100						852,479		8,843	87,638		224,663
Kansas	114,759	49,347	4,749	62,431	123,546	22,765	14,545	902,353	7,127	21,330	229,706		191,352
Kentucky (-)	53,744	3,036		58,042	2,400	10,000		892,130			231,887		292,341
Louisiana (-)	129,932	10,000	18,003	82,612	40,090	4,184	5,525	1,203,345	4,465	76,210	219,462		85,182
Maine	70,863	6,740	5,067	27,456	101,672	34,989	,	736,176	7,501	,	92,941		245,389
Maryland	51,609	6,385	7,084	60,741	43,848	13,226		888,195	6,431	2,629	131,289		476,196
Massachusetts (-)	98,057	12,768	4,100	97,531	-,			1,271,709	-, -	11,910	133,354		343,761
McCrady		,	19,151	12,146	194,468	8,414		, , ,	19,861	1,400	8,300		, -
Michigan (-)	120,042		10,101	9,046	101,100	-,		1,329,035	5,440	1,812	179,296		407,559
Minnesota (-)	58,427	5,400		38,153				1,564,864		1,01	83,000		292,599
Mississippi (-)	112,727	5,492		129,925	26,422		4,461	1,343,778		4,533	89,861		52,583
Missouri	138,678		36,388	138,338	62,321	8,992	9,655	1,539,062	29,124	2,113	196,839	5,200	523,892
Montana (-)	118,393	13,786	00,000	100,000	02,021	0,002	0,000	467,249	20,121	2,110	72,410	0,200	179,386
Nebraska (-)	64,160	10,700		25,500				694,367			135,741		150,823
Nevada	73,879		3,066	8,055	5,851			257,868	8,393		86,124		216,661
New Hampshire	21,581	7,162	5,458	50,594	10,055			394,753	0,000		55,735		78,019
New Jersey	199,182	5,687	20,790	122,417	120,096	11,766	22,717	1,472,037			213,952		209,308
New Mexico	28,130	3,007	2,727	121,454	22.621	11,700	22,717	729,166	725	3,225	177,752		226,825
New York (-)	93,120	6,030	700	156,227	13,249	750		3,183,718	120	5,225	324,429		346,487
North Carolina	128,084	56,919		36,661	24,692	513	1,140	1,622,537	19,580	12,975	145,342		138,355
North Dakota (-)	59.639	30,313	3,031	55,586	24,032	313	1,140	527.330	13,300	12,575	69.142		136,044
Ohio	164,677	6,186	69,045	97,676	72,078	7,627		1,444,926	2,671	22,085	229,029		189,102
Oklahoma (-)	104,077	0,100	16,291	82,270	37,118	7,027		1,511,300	1,904	505	212,091		51,384
Oregon (-)	137,835	4.459		112,331	83,513	2,567	4,816	988,513	1,904	998	195,412		176,388
Pennsylvania (-)	137,033	4,433	7,769	4,314	15,220	2,307	5,000	2,304,214	40,000	16,845	155,034		140,419
Puerto Rico (-)	51,150		12,674	45,248	37,910		3,000	656,752	40,000	698	39,629		397,206
Rhode Island	68,503		6,848	25,722	14,135		840	435,024		090	41,595		114,326
South Carolina (-)	93,691	5,095	15,018	39,010	6,300		14,569	1,527,226		194,974	304,213		596,174
South Dakota	71,545	5,095	28,070	48,541	26,460	3,712	15,777	670,997	7,762	1,834	111,818		136,864
Tennessee (-)	34,800		14,973	58,832	20,400	3,712	640	2,124,527	3,144	9,903	140,936	28,641	588,559
		7,520			20.244		2,012	2,771,800	3,144	26,383		13,194	
Texas (-)	273,265		10,979		38,311	4.004	2,012	724,409	40.550		654,042	13,194	658,933
Utah (-)	86,046		14,482	30,084	6,000	4,364		,	12,550	1,136	135,254		91,056
Vermont (-)	39,744	2,698	2,031	32,302	5,025			390,020			74,434		16,019
Virgin Islands	00.440	0.075	04.005	21,400	5,400	0.040	540	105,924	04.400	0.070	27,064		4,577
Virginia (-)	62,149	3,075	24,065	273,541	13,083	8,313	540	970,190	21,406	2,870	93,282		570,044
VTS Milan			13,700	13,225	16,148				7,620	13,071	10,382		26,891
VTS Smyrna	126,645	24,369		69,721	34,643			89,083	1,250	2,367	81,093		147,551
Washington	140,624		5,268	76,873	41,880	5,402		1,100,277	17,558	5,809	228,017		181,204
West Virginia (-)	133,623	480,000		89,634			1,260	686,239	2,880		97,583		1,125,036
Western Kentucky			10,412	14,492	19,319	2,812					37,300		86,595
Wisconsin	94,650		19,512	107,334	36,017			1,466,382			327,823		383,450
Wyoming (-)	47,309			10,945				356,629		5,964	31,573		30,814

ARMY RC REQUIREMENTS (000 ft2)

Inst_Name	Aircraft Maint Hangar	Applied Inst Bldg	Dining Facility	General Admin Bldg	Gen Purp Instr Bldg	Large Unit HQ Bldg	Org Classroom	RC Training Facility	Small Unit HQ Bldg	Vehicle Maint Shop	Vehicle Maint Shop, ARNG	Vehicle Maint Shop, USAR	Vehicle Parking
63rd RSC	2,000	202	5,087	7,614	2,916	52,810		1,953,025	20,746	5,907		237,193	1,342,254
65th RSC				4,374	11,340			331,486		40,655		95,260	443,564
70th RSC				31,266	1,710			659,771			5,200	120,110	457,408
77th RSC				59,454				1,722,026				341,867	1,359,728
81st RSC	11,500			88,614	90	10,528		4,925,164	29,887	11,814		668,909	2,097,238
88th RSC			5,210	174,636	4,770			4,437,693	11,605	8,091	8,150	998,349	3,556,289
89th RSC	44,300		1,000	259,173				2,048,875		14,394		227,844	1,643,644
90th RSC	123,763			142,884	1,170	111,128		2,853,027	34,815	8,852		1,243,683	2,142,407
94th RSC				38,070				975,940				265,568	799,018
96th RSC				44,388				858,701				263,275	733,877
99th RSC	2,000					13,768		3,506,500	9,141	5,907		706,705	2,028,270
Alabama (-)	155,776			194,076	9,234	27,538		3,561,770	11,605	16,350	304,449	6,773	1,939,896
Alaska	17,500		5,500	28,836	3,078	,		247,381	1,450		125,283		238,327
Arizona	91,471			90,558	37,759			634,480	,		60,426		583,770
Arkansas (-)	2.,			4,374	0.,.00			1,527,056			85,741		684,956
Ashland			13.245	4,212	20,961			26,882					165,169
California (-)	342,071		11,000	176,904	20,001	3,150		3,029,187	5,800	2,310	454,493	62,058	2,316,362
Camp Atterbury	2,000		93,500	32,238	1,890	22,050	3,320		49,300	16,170		02,000	313,676
Camp Beauregard	2,000		38,500	36,774	7,470	9,450	1,660		21,750	6,930	92,432		283,848
Camp Blanding			11,000	27,378	15,498	3,150	1,000	57,524	5,800	2,310	. , .		223,101
Camp Dawson			11,000	4,860	5,535	0,100		67,064	1,450	2,010	12,449		187,052
Camp Dodge			38,500	82,296	9,945	9,450	1,660	102,573	20,300	6,930	81,395		407,694
Camp Edwards			27,500	13,284	5,616	6,300	1,660		14,500	4,620	32,135		216,717
Camp Ethan Allen			5,500	14,742	7,524	3,150	1,000	55,849	4,350	2,310			186,124
Camp Grafton			11,000	5,670	14,526	3,150		41,747	5,800	2,310			185,575
Camp Granton Camp Gruber			22,000	5,670	14,526	6,300	1,660	41,747	11,600	4,620	21,607		179,109
Camp Guernsey			22,000	6,480	6,300	6,300	1,660	29,846	11,600	4,620			185,519
Camp McCain			22,000	2.916	6,300	0,300	1,000	38,109	11,000	4,620	44,708		161,498
Camp Rilea			5,500	4,374		3,150		29,846	4,350	2,310	22,583		168,152
			55,000	17,172	11,115	12,600	1,660	80,968	29,000	9,240			
Camp Ripley Camp Roberts			60,500	28,674	12,906	15,750	3,320		33,350	11,550	179,280		310,177 247,139
	55 570					15,750	3,320		33,350	11,550			
Camp Robinson	55,578		27,550 44,000	122,148 5,994	47,197	0.450	1,660	114,816 54,998	21,750	6,930	103,737 65,361		381,901 217,913
Camp Santiago					00.000	9,450							
Camp Shelby			137,889	63,018	39,996	25,200	4,980	133,147	67,220	18,480	207,591		426,329
Camp Smith				6,318	9,945			47,896			39,076		168,838
Camp Swift								26,314			7,910		158,606
Camp Williams		2,697	18,745	22,032	19,557			96,541	1,450		13,320		285,874
Camp Wolters	4=4		 					0			8,967		004 =
Colorado	151,294	403		23,166	914			654,965			271,886		391,727
Connecticut	91,293			42,282	5,967			663,696			116,912		426,420
Custer				6,318	11,142			55,878	1,450		19,482		192,948
Delaware	19,590			18,792	3,393			424,470			61,717		217,077
District of Columbia	22,200			35,802	2,826			164,774			38,807		207,351
Florida (-)	40,470			51,030	7,749			1,810,651			126,219		1,037,276
Fort Chaffee	ļ		99,000	35,964		22,050	3,320	40,161	53,650	16,170			254,835
Fort Harrison	ļ		5,500	46,980	3,843			101,170	2,900		50,508		250,519
Fort McClellan	ļ		22,000	14,418		6,300	1,660	27,003	13,050	4,620	27,980		207,965
Fort Pickett	1		55,000	21,222	13,473	12,600	1,660		29,000	9,240		2,688	290,756
Georgia	29,090			66,258	10,431			1,769,897			187,180		1,057,061
Gowen Field	104,618	5,493	16,500	109,674	12,366	3,150		114,617	8,700	2,310			337,288
Grayling			5,500	13,122				57,446	1,450		66,576		213,497

Draft Deliberative Document - For Discussion Purposes Only - Do Not Release Under FOIA

ARMY RC REQUIREMENTS (000 ft2)

Inst_Name		Applied Inst Bldg	Dining Facility	General Admin Bldg	Gen Purp Instr Bldg	Large Unit HQ Bldg	Org Classroom	RC Training Facility		Vehicle Maint Shop	Vehicle Maint Shop, ARNG	Vehicle Maint Shop, USAR	Vehicle Parking
Greenlief TS				2,592							14,600		151,054
Guam Territory				15,876	21,446			74,416			38,000		64,641
Hawaii	2,000			46,332	8,460			380,806			71,171		288,206
Idaho (-)				1,134				416,877			29,435		213,445
Illinois	131,760			73,062	8,820			1,678,689			244,739	20,158	1,172,365
Indiana (-)	105,990			86,184				1,897,777			216,622		1,245,110
Indiantown Gap	181,752		77,389	203,796	35,361	12,600	1,660	167,534	36,770	9,240	98,592	39,283	573,715
lowa (-)	126,992							1,216,413			87,638		677,204
Kansas	13,500			53,622	16,767			1,205,962			237,138		837,777
Kentucky (-)	106,744			46,332				1,177,351			231,887		722,183
Louisiana (-)	31,700			70,146	3,213			1,709,278			244,756	5,740	1,100,597
Maine	32,488			36,450	2,439			533,324			92,941		293,821
Maryland				38,880	6,939			1,197,130			131,289		636,188
Massachusetts (-)	123,818			45,522	0,000			1,646,638			133,354		854,617
McCrady	.,,			8,910	13,797			39,131			17,894		174,268
Michigan (-)	29,420			51,192				1,335,848			179,296		933,553
Minnesota (-)	116,710			51,516				2,149,394			83,000		1,069,735
Mississippi (-)	139,593			54,918				3,024,365			269,000		1,109,568
Missouri	189,003			66,744	7.875			1,674,882	1.450		198.339	5,200	1,041,752
Montana (-)	35,180			30,7 11	7,070			436,026	1,100		72,410	0,200	270,555
Nebraska (-)	120,500			29,808				841,573			177,947		472,629
Nevada	2.000			32,886	3,483			312,522			52,545		255,056
New Hampshire	30,488			33,048	3,744			397,941			55,735		238,802
New Jersey	32,920			10,854	1,350			1,079,026			221,493		771,451
New Mexico	32,488			40,500	10,188			852,231			144.947		571.975
New York (-)	122,710			72,576	10,100			1,928,772			265,140		1,406,382
North Carolina	142,944			74,358				1,956,816			330,773		1,127,939
North Dakota (-)	17,590			20,088				486,044			69,142		386,619
Ohio	114.550			65,124	10,786			1.837.291			214,290		1,222,866
Oklahoma (-)	100,458			67,230	11,799			1,302,615			193,290		799,826
Oregon (-)	32,488			48,276	8,739			1,287,714			198,568		684,628
Pennsylvania (-)	23,420			40,270	0,733			2,665,099			176,447		1,756,790
Puerto Rico (-)	8,000	4,306	13,245	54,270	22,178			1,119,852			39,629		710,231
Rhode Island	29.090	4,300	13,245	20.736	3,672			461,595			47.447		328,858
South Carolina (-)	40,470		13,245	59,130	11,700			2,272,754			306,588		1,242,420
			-	32,562		0.200	1.000		11 500	4.000			
South Dakota Tennessee (-)	30,488 93,442		27,500	68,202	5,589	6,300	1,660	682,389 2,696,291	14,500	4,620	113,331 197,275	28,641	491,968 1,461,272
					2.000								2,024,253
Texas (-) Utah (-)	120,750 40,470			170,586 59,940	3,969	-		2,732,050 596,043			654,042 135,254	13,194	390,495
	116,659			40,662	8,624			647,410			74,434		390,495
Vermont (-)				28,350									
Virgin Islands	12,980				1,692			139,256			27,064 123,396		101,204 875,258
Virginia (-)	26,480			255,312	4.001			1,500,409			-,		
VTS Milan	0.000			0.700	1,991			20.00=			12,512		152,037
VTS Smyrna	8,000		 	3,726	8,127			80,385			81,093		251,008
Washington	2,000			71,280	10,179			739,804			177,046		575,259
West Virginia (-)	57,578	324		31,428	5,784			888,202			97,583		492,098
Western Kentucky				12,312				30,058			41,936		160,811
Wisconsin	31,700			26,892				1,814,873			327,823		895,136
Wyoming (-)	30,488			24,786				297,191			31,573		180,035

ARMY RC EXCESS-SHORTAGE (000 ft2)

Sign RSC	Inst_Name	Aircraft Maint Hangar	Applied Inst Bldg	Dining Facility	General Admin Bldg	Gen Purp Instr Bldg	Large Unit HQ Bldg	Org Classroom	RC Training Facility	Small Unit HQ Bldg	Vehicle Maint Shop	Vehicle Maint Shop, ARNG	Vehicle Maint Shop, USAR	Vehicle Parking
220,000 1,700 1,200 1,200 1,200 1,200 1,000 1,	63rd RSC	-2,000	-202		-7,614	-2,916	-52,810		-456,000	-20,746	-5,715		-12,180	-832,293
778 RSC	65th RSC				-4,374	-11,340			-41,400)				-241,821
## 1818 SC	70th RSC	12,000			-12,266	-1,710			45,290)	6,150			-240,103
980 R SC	77th RSC				-59,454				38,872	2			10,155	-858,140
Sear RSC -44,300 -1,00 -299,175 -1,106,599 -14,398 -1,4398 -1,106,599 -1,106,5	81st RSC	74,890			-88,614	22,119	-10,528		-1,320,615	-29,887	-3,156		-90,107	-913,275
990 R SCC	88th RSC				-152,682	33,446		18,944	-234,966	-11,605	-4,811		4,643	-1,721,481
94th RSG	89th RSC	-44,300		-1,000	-259,173				-298,590)	-14,394		66,140	-1,106,990
98th RSC 162.581	90th RSC	-90,046			-142,884	-1,170	-111,128		-13,251	-34,815	-8,326		-766,303	-1,321,208
99h RSC 162.561	94th RSC				-38,070				47,066	6			-1,658	-493,747
Alabama (·) 25,509 2,800 -1,05,428 12,033 -24,268 -1,153,374 -4,541 -14,632 -24,448 -1,614,150 -1,	96th RSC				-44,388			1,800	285,004	Į.	1,757		-36,140	-374,091
Alaska 96,754 18,250 27,373 40,703 33,109 225,649 14,869 432 80,431 1,122,039 Alazona 55,947 18,259 27,379 10,232 22,2359 42,575 1,160,978 6,165 38,614 135,229 12,3359 14,328 38,88	99th RSC	162,561					-13,768		-792,936	-9,141	-5,642		-91,327	-1,039,391
Alzona 55,947 18,250 27,971 10,232 22,359 42,575 160,078 6,165 36,614 135,259 243,836 Alzanas () 5,5668 38,649 36,684 36,884	Alabama (-)	25,359		2,800	-105,425	12,093	-24,266		-1,153,874	-4,541	-14,632	-24,449		-1,614,150
Akansas ()	Alaska	96,754	5,000	7,130	40,703	33,109			225,649	-1,450	432	-80,431		-122,030
Ashland Ashlan	Arizona	55,947	18,250	27,971	10,232	-22,359	42,575		-160,978	6,165	36,614	135,289		-243,895
Calfornia C	Arkansas (-)				-4,374				-541,879)		-5,068		-684,956
California	Ashland			-2,838	14,428	38,888			-26,882	2				-143,616
Camp Beauragand Camp Camp Beauragand Camp Camp Camp Camp Camp Camp Camp Camp	California (-)	-76,467	27,252	43,950	82,556		16,990	5,582	-802,862	7,880	484	-153,269		
Camp Beauragand Camp Camp Beauragand Camp Camp Camp Camp Camp Camp Camp Camp	Camp Atterbury	-2,000	3,116	5,467	-19,818	30,936	-6,746	-3,320	-32,223	-14,456	-3,832	-6,216		-137,735
Camp Dawson Camp Dodge 104,396 104,396 105,307 107,391 108,3080 1109,396 110,396 12,537 111,991 110,396 12,537 111,991 110,396 110,396 12,537 111,991 110,396 12,537 111,991 110,396 110,396 12,537 111,991 110,396 12,537 111,991 110,396 12,537 111,991 110,3080 110,396 110	Camp Beauregard	,	·	-3,911		11,164								
Camp Dedoge	Camp Blanding		2,815	60,262	35,446	50,691	24,787		-18,325	26,273	316			-85,393
Camp Edwards	Camp Dawson			21,537	11,191	3,060	1,706	1,200	-47,319	2,532	2	53,476		-177,391
Camp Erhan Allen 2,160 13,056 1,11,272 48,050 3,098 2,106 42,497 6,506 4,507 42,437 42,437 43,438 42,632 42,310 4,620 4,6303 4,620	Camp Dodge		140,396	-20,613	44,729	14,625	8,196	-1,660	89,657	-3,179	29,358			
Camp Erthan Allen 2,160 13,056 +11,272 48,050 3,098 2,106 42,497 6,506 870 -69,916 Camp Grafton 9,620 20,938 16,792 8,711 2,744 -34,438 24,632 -2,310 -63,334 Camp Grubers 2,800 9,619 9,110 18,703 -6,500 15,890 -4,620 -138,019 Camp McGain 2,840 2 13,132 2,030 18,900 -8,704 10,257 272 -125,512 Camp Ribla 4,500 200 18 8,784 13,087 -7,226 4,350 2,310 -14,855 Camp Rible 4,500 200 18 8,784 13,087 -7,226 4,350 2,210 16,486 Camp Rible 4,500 200 18 8,784 13,087 -7,226 4,350 2,210 6,24 6,24 6,24 14,486 -8,660 33,484 9,240 6,24 14,11,486 14,846 14,846 14							22,451							
Camp Grathon 9,020 29,936 16,792 8,711 2,744 34,435 24,632 2,310 4,633,341 Camp Gruber 2,341 23,530 14,546 14,893 7,384 -1,660 -28,723 -8,163 -4,620 138,019 Camp McCain 2,840 2 13,132 2,000 18,000 -8,704 10,257 272 12,210 -105,519 Camp Rilea 4,500 -20 18 8,784 13,007 -7,226 -4,350 -2,310 101,486 Camp Rilea 4,500 -20 18 8,784 13,007 -7,226 -4,350 -2,310 101,486 Camp Robinson 14,340 720 161,230 50,305 104,990 86,046 -1,860 33,484 -9,240 -85,136 -111,836 Camp Robinson -9,748 2,100 17,523 56,021 101,287 4,846 20,347 8,260 87,687 24,785 Camp Shelby 35,744 28,159	Camp Ethan Allen		2,160	13,056	-11,272		3,098		42,497		-870			
Camp Gruber 2,341 23,530 14,546 14,833 7,344 1,1,660 15,800 4,620 15,800 14,620 15,800 14,620 15,800 14,620 15,800 14,620 15,800 14,620 15,800 14,620 15,800 14,620 15,800 14,620 14,800			9,620			8,711	2,744	,	-34,435	24,632	-2,310			
Camp Guernsey 2,800 9,619 9,110 18,703 6,300 1,860 28,723 4,163 4,620 185,519 Camp McCain 2,840 2 1,312 2,030 18,900 -8,704 10,257 272 1,25,512 Camp Rilea 4,500 200 18 8,784 13,067 7,226 4,350 -2,310 1,01,486 Camp Ripley 14,400 720 161,230 50,305 104,990 86,646 -1,660 33,484 -9,240 64,732 Camp Robinson -9,748 2,100 17,523 56,021 101,287 4,846 20,347 8,260 87,687 264,785 Camp Robinson -9,748 2,100 17,523 56,021 101,287 4,846 20,347 8,260 87,687 264,785 Camp Robinson -9,748 2,100 17,523 56,021 101,287 4,846 20,347 8,260 87,687 264,785 Camp Bohity 35,744 28,159 <td< td=""><td></td><td></td><td>2,341</td><td>23,530</td><td>14,546</td><td></td><td>7,384</td><td>-1,660</td><td>,</td><td>15,890</td><td>-4,620</td><td></td><td></td><td></td></td<>			2,341	23,530	14,546		7,384	-1,660	,	15,890	-4,620			
Camp Rilea 4,500 200 18 8,784 13,087 7,226 4,350 2,210 101,486 Camp Ripley 14,340 720 161,230 50,305 104,990 86,046 -1,660 33,484 -9,240 64,732 Camp Robinson 9,748 2,100 17,523 56,021 101,287 4,846 20,347 8,260 87,687 264,785 Camp Santago 26,485 36,744 2,048 3,541 -1,660 39,408 430 3,762 111,469 137,130 Camp Shelby 35,744 28,159 106,994 73,137 117,035 50,115 4,980 -57,361 29,365 81,194 -137,130 Camp Shelby 35,744 28,159 106,994 73,137 117,035 50,115 4,980 -57,361 29,365 81,194 -337,586 Camp Shelby 35,744 28,189 21,688 2,389 18,337 -31,710 -44,14 -44,14 -144,672 -144,672 -144,1		2,800	,					-1,660	-28,723	-8,163	-4,620			
Camp Rilea 4,500 200 18 8,784 13,087 7,226 4,350 2,210 101,486 Camp Ripley 14,340 720 161,230 50,305 104,990 86,046 -1,660 33,484 -9,240 64,732 Camp Robinson 9,748 2,100 17,523 56,021 101,287 4,846 20,347 8,260 87,687 264,785 Camp Santago 26,485 36,744 2,048 3,541 -1,660 39,408 430 3,762 111,469 137,130 Camp Shelby 35,744 28,159 106,994 73,137 117,035 50,115 4,980 -57,361 29,365 81,194 -137,130 Camp Shelby 35,744 28,159 106,994 73,137 117,035 50,115 4,980 -57,361 29,365 81,194 -337,586 Camp Shelby 35,744 28,189 21,688 2,389 18,337 -31,710 -44,14 -44,14 -144,672 -144,672 -144,1	Camp McCain	,	2,840		2	13,132	2,030	18,900	-8,704	10,257	272			-125,512
Camp Ripley 14,340 720 161,230 50,305 104,990 86,046 -1,660 33,484 -9,240 64,732 Camp Roberts					18		8,784	13,087			-2,310			
Camp Roberts 2,100 17,523 56,021 10,642 5,043 -3,320 -40,238 5,266 -10,749 -85,136 -111,835 Camp Robinson 9,748 2,100 17,523 56,021 101,287 4,846 20,347 8,260 87,687 264,785 264,785 264,785 36,744 2,048 3,541 -1,660 -39,408 -430 -3,762 11,469 -137,130 Camp Shelby 35,744 28,159 106,94 73,137 117,035 50,815 -4,980 -57,361 29,365 81,194 -397,596 Camp Smith 1,000 16,880 39,985 18,337 -31,710 -4 -4,980 -57,361 29,365 81,194 -4,980 -397,596 Camp Smith 1,000 16,880 39,985 18,337 -4,176 8,624 441 -4,176 8,624 441 -4,176 8,624 441 -4,176 8,624 441 -4,176 8,624 441 -4,176 8,624 441 -4,176 8,624 441 -4,176 8,624 441 -4,176 8,624 441 -4,176 8,624 441 -4,176 8,624 8,176		14,340	720	161,230	50,305	104,990	86,046		,					
Camp Robinson -9,748 2,100 17,523 56,021 101,287 4,846 20,347 8,260 87,687 264,785 Camp Santiago 26,485 36,744 2,048 3,541 -1,660 -39,408 -430 -3,762 11,469 -137,130 Camp Shelby 35,744 28,159 106,994 73,137 117,035 50,815 -4,980 -57,361 29,365 81,194 937,596 Camp Smith 1,000 16,880 39,985 18,337 -4,980 -57,361 29,365 81,194 -682,776 -168,704 Camp Switt 4 19,485 21,608 2,392 2,386 1,176 8,624 441 -154,673 Camp Willams -2,697 8,725 42,353 9,372 14,312 5,400 -32,506 -682 11,481 -218,949 Camp Wolters -112,578 -259 41,571 30,950 13,128 -180,478 -144,107 -144,107 -317,844 Custer 2		,		31,980	33,287		5,043		-40,238	5,266	-10,749	-85,136		
Camp Shelby 35,744 28,159 106,994 73,137 117,035 50,815 -4,980 -57,361 29,365 81,194 -397,596 Camp Smith 1,000 16,880 39,985 18,337 -31,710 - - -168,704 Camp Swift 19,485 21,608 2,392 2,386 1,176 8,624 441 -154,673 Camp Williams -2,697 8,725 42,353 9,372 14,312 5,400 -32,506 -682 11,481 -21,894 Camp Wolters 9,036 2,013		-9,748	2,100	,		101,287		-,-			,			
Camp Shelby 35,744 28,159 106,994 73,137 117,035 50,815 -4,980 -57,361 29,365 81,194	Camp Santiago			26,485	36,744	2,048	3,541	-1,660	-39,408	-430	-3,762	11,469		-137,130
Camp Smith 1,000 16,880 39,985 18,337 -31,710 -168,704 Camp Swift 19,485 21,608 2,392 2,386 1,176 8,624 441 -154,673 Camp Williams -2,697 8,725 42,353 9,372 14,312 5,400 -32,506 -682 11,481 -214,493 Camp Wolters 9,036 2,013 2,013 2,016 2,016 22,115 Colorado -112,578 -259 41,571 30,950 13,128 -180,478 -144,107 -317,843 Connecticut 88,872 5,080 -22,018 111,443 16,410 372,547 3,840 2,400 -9,461 -344,254 Custer 23,567 37,844 2,888 41,026 8,861 7,250 -6,494 -33,836 Delaware 21,388 1,920 8,800 19,452 6,681 7,686 1,900 839 -6,494 -33,836 District of Columbia -2,014 -23,888		35,744	28,159	106,994	73,137	117,035	50,815	-4,980	-57,361	29,365	81,194			-397,596
Camp Swift 19,485 21,608 2,392 2,386 1,176 8,624 441 154,673 Camp Williams -2,697 8,725 42,353 9,372 14,312 5,400 -32,506 -682 11,481 -218,949 Camp Wolters 9,036 2,013 20,013 20,016 20,115 20,115 Colorado -112,578 -259 41,571 30,950 13,128 -180,478 2,016 -144,107 -317,843 Connecticut 88,872 5,080 -22,018 111,443 16,410 372,547 3,840 2,400 -9,461 -344,254 Custer 23,567 37,844 2,888 41,026 8,861 7,250 -6,494 -338,36 Delaware 21,388 1,920 8,800 19,452 6,681 7,686 1,900 839 -6,494 -33,836 District of Columbia -2,014 -35,802 -2,286 512,790 518 -766,025 Fort Chaffee 21,695		,						,						
Camp Wolters 9,036 2,013 2,016 2,016 26,115 Colorado -112,578 -259 41,571 30,950 13,128 -180,478 -144,107 -317,843 Connecticut 88,872 5,080 -22,018 111,443 16,410 372,547 3,840 2,400 -9,461 -344,254 Custer 23,567 37,844 2,888 41,026 8,861 7,250 -6,494 -33,836 Delaware 21,388 1,920 8,800 19,452 6,681 7,686 1,900 839 -6,494 -33,836 District of Columbia -2,014 -35,802 -2,826 512,790 839 -6,494 -207,351 Florida (-) 101,368 -2,398 -7,749 -605,706 518 -766,025 Fort Chaffee 21,695 63,650 75,225 104,476 18,687 -34,900 39,881 203,530 -117,428 Fort McClellan 4,739 -6,709 19,478 99,620 <				19,485	21,608	2,392	2,386		1,176	8,624	441			-154,673
Colorado -112,578 -259 41,571 30,950 13,128 -180,478 -144,107 -144,107 -317,843 Connecticut 88,872 5,080 -22,018 111,443 16,410 372,547 3,840 2,400 -9,461 -344,254 Custer 23,567 37,844 2,888 41,026 8,861 7,250 -6,494 -33,836 Delaware 21,388 1,920 8,800 19,452 6,681 7,686 1,900 839 -6,494 -33,836 District of Columbia -2,014 335,802 -2,826 512,790 839 -607,351 Florida (-) 101,368 23,988 -7,749 -605,706 518 -766,025 Fort Chaffee 21,695 63,650 75,225 104,476 18,687 -34,900 39,881 203,530 -117,428 Fort McClellan 4,739 -6,709 19,478 99,620 -2,900 -2,900 -225,319 Fort Pickett 12,810 32,860	Camp Williams		-2,697	8,725	42,353	9,372	14,312	5,400	-32,506	-682	11,481			-218,949
Colorado -112,578 -259 41,571 30,950 13,128 -180,478 -144,107 -144,107 -317,843 Connecticut 88,872 5,080 -22,018 111,443 16,410 372,547 3,840 2,400 -9,461 -344,254 Custer 23,567 37,844 2,888 41,026 8,861 7,250 -6,494 -33,836 Delaware 21,388 1,920 8,800 19,452 6,681 7,686 1,900 839 -6,494 -33,836 District of Columbia -2,014 335,802 -2,826 512,790 839 -607,351 Florida (-) 101,368 23,988 -7,749 -605,706 518 -766,025 Fort Chaffee 21,695 63,650 75,225 104,476 18,687 -34,900 39,881 203,530 -117,428 Fort McClellan 4,739 -6,709 19,478 99,620 -2,900 -2,900 -225,319 Fort Pickett 12,810 32,860	Camp Wolters			9,036	2,013						2,016			26,115
Custer 23,567 37,844 2,888 41,026 8,861 7,250 -6,494 -33,836 Delaware 21,388 1,920 8,800 19,452 6,681 7,686 1,900 839 -6,494 -164,820 District of Columbia -2,014 -35,802 -2,826 512,790 -8 -8 -207,351 Florida (-) 101,368 23,988 -7,749 -605,706 518 -766,025 Fort Chaffee 21,695 63,650 75,225 104,476 18,687 -34,900 39,881 203,530 -117,428 Fort Harrison 4,739 -6,709 19,478 99,620 -2,900 -2,900 -2,253,19 Fort McClellan 728 28,790 80,545 58,987 19,138 -1,660 -23,409 17,667 5,557 -120,022 Fort Pickett 12,810 -32,860 -18,442 -2,014 -808 -1,660 -80,279 -14,870 -7,800 -98,776 Georgia <td< td=""><td></td><td>-112,578</td><td>-259</td><td></td><td>41,571</td><td>30,950</td><td>13,128</td><td></td><td>-180,478</td><td>3</td><td></td><td>-144,107</td><td></td><td></td></td<>		-112,578	-259		41,571	30,950	13,128		-180,478	3		-144,107		
Custer 23,567 37,844 2,888 41,026 8,861 7,250 -6,494 -33,836 Delaware 21,388 1,920 8,800 19,452 6,681 7,686 1,900 839 -6,494 -164,820 District of Columbia -2,014 -35,802 -2,826 512,790 -8,700 518 -207,351 Florida (-) 101,368 23,988 -7,749 -605,706 518 -766,025 Fort Chaffee 21,695 63,650 75,225 104,476 18,687 -34,900 39,881 203,530 -117,428 Fort Marrison 4,739 -6,709 19,478 99,620 -2,900 -2,900 -2,200 Fort McClellan 728 28,790 80,545 58,987 19,138 -1,660 -23,409 17,667 5,557 -120,022 Fort Pickett 12,810 -32,860 -18,442 -2,014 -808 -1,660 -80,279 -14,870 -7,800 -9,98,776 Georgia	Connecticut	88,872		5,080	-22,018	111,443	16,410		372,547	3,840	2,400	-9,461		
Delaware 21,388 1,920 8,800 19,452 6,681 7,686 1,900 839 -164,820 District of Columbia -2,014 -35,802 -2,826 512,790 -20,7351 Florida (·) 101,368 23,988 -7,749 -605,706 518 -766,025 Fort Chaffee 21,695 63,650 75,225 104,476 18,687 -34,900 39,881 203,530 -117,428 Fort Harrison 4,739 -6,709 19,478 99,620 -2,900 -225,319 Fort McClellan 728 28,790 80,545 58,987 19,138 -1,660 -23,409 17,667 5,557 -120,022 Fort Pickett 12,810 -32,860 -18,442 -2,014 -808 -1,660 -80,279 -14,870 -7,800 -99,776 Georgia 87,790 240,471 78,628 13,105 31,010 17,679 -652,664 73,420 5,750 -400,781 Gowen Field -21,087 58,0	Custer		23,567	37,844	2,888	41,026			8,861	7,250)	-6,494		
District of Columbia -2,014 -35,802 -2,826 512,790 -207,351	Delaware	21,388	1,920	8,800	19,452	6,681			7,686	1,900	839	·		
Florida (-) 101,368 23,988 -7,749 -605,706 518 -766,025 Fort Chaffee 21,695 63,650 75,225 104,476 18,687 -34,900 39,881 203,530 -117,428 Fort Harrison 4,739 -6,709 19,478 99,620 -2,900 -225,319 Fort McClellan 728 28,790 80,545 58,987 19,138 -1,660 -23,409 17,667 5,557 -120,022 Fort Pickett 12,810 -32,860 -18,442 -2,014 -808 -1,660 -80,279 -14,870 -7,800 -98,776 Georgia 87,790 240,471 78,628 13,105 31,010 17,679 -652,664 73,420 5,750 -400,781 Gowen Field -21,087 58,055 21,663 -11,628 -9,166 23,529 -69,947 80,661 -2,210 -28,818 50,835	District of Columbia	-2,014	,	,		-2,826								
Fort Chaffee 21,695 63,650 75,225 104,476 18,687 -34,900 39,881 203,530 -117,428 Fort Harrison 4,739 -6,709 19,478 99,620 -2,900 -225,319 Fort McClellan 728 28,790 80,545 58,987 19,138 -1,660 -23,409 17,667 5,557 -120,022 Fort Pickett 12,810 -32,860 -18,442 -2,014 -808 -1,660 -80,279 -14,870 -7,800 -98,776 Georgia 87,790 240,471 78,628 13,105 31,010 17,679 -652,664 73,420 5,750 -400,781 Gowen Field -21,087 58,055 21,663 -11,628 -9,166 23,529 -69,947 80,661 -2,210 -28,818 50,835					,						518			
Fort Harrison 4,739 -6,709 19,478 99,620 -2,900 -225,319 Fort McClellan 728 28,790 80,545 58,987 19,138 -1,660 -23,409 17,667 5,557 -120,022 Fort Pickett 12,810 -32,860 -18,442 -2,014 -808 -1,660 -80,279 -14,870 -7,800 -9,8776 Georgia 87,790 240,471 78,628 13,105 31,010 17,679 -652,664 73,420 5,750 -400,781 Gowen Field -21,087 58,055 21,663 -11,628 -9,166 23,529 -69,947 80,661 -2,210 -28,818 50,835		,,,,,		21,695				18,687				İ		
Fort McClellan 728 28,790 80,545 58,987 19,138 -1,660 -23,409 17,667 5,557 -120,022 Fort Pickett 12,810 -32,860 -18,442 -2,014 -808 -1,660 -80,279 -14,870 -7,800 -98,776 Georgia 87,790 240,471 78,628 13,105 31,010 17,679 -652,664 73,420 5,750 -400,781 Gowen Field -21,087 58,055 21,663 -11,628 -9,166 23,529 -69,947 80,661 -2,210 -28,818 50,835	Fort Harrison			4,739	-6,709	19,478	,	,			,			
Fort Pickett 12,810 -32,860 -18,442 -2,014 -808 -1,660 -80,279 -14,870 -7,800 -98,776 Georgia 87,790 240,471 78,628 13,105 31,010 17,679 -652,664 73,420 5,750 -400,781 Gowen Field -21,087 58,055 21,663 -11,628 -9,166 23,529 -69,947 80,661 -2,210 -28,818 50,835			728	,				-1,660			5.557	1		
Georgia 87,790 240,471 78,628 13,105 31,010 17,679 -652,664 73,420 5,750 -400,781 Gowen Field -21,087 58,055 21,663 -11,628 -9,166 23,529 -69,947 80,661 -2,210 -28,818 50,835		12.810	.20	,										
Gowen Field -21,087 58,055 21,663 -11,628 -9,166 23,529 -69,947 80,661 -2,210 -28,818 50,835		· · · · · · · · · · · · · · · · · · ·		,										
			58.055	,				,070						
	Grayling	45,019	5,152	,	92,454	9,276		1,412			,	20,510		-114,167

Draft Deliberative Document - For Discussion Purposes Only - Do Not Release Under FOIA

ARMY RC EXCESS-SHORTAGE (000 ft2)

	Aircraft Maint	Applied Inst	Dining	General	Gen Purp	Large Unit	Org	RC Training	Small Unit	Vehicle Maint	Vehicle Maint	Vehicle Maint	
Inst_Name		Bldg	Facility	Admin Bldg	Instr Bldg	HQ Bldg	Classroom	Facility	HQ Bldg	Shop	Shop, ARNG	Shop, USAR	Vehicle Parking
Greenlief TS			5,104	1,689	8,000					2,928	-5,222		-135,865
Guam Territory		8,150	4,800	68,261	-17,446		6,243	-28,042	2		-33,000		-57,301
Hawaii	99,868		66,069	229,800	11,158	12,000		295,513	3		5,754		-176,979
Idaho (-)			4,381	23,840				-121,423	3		4,950		-101,618
Illinois	-47,947	754	17,152	57,980	17,940	32,224		689,000)	8,710	-53,037	2,013	476,159
Indiana (-)	-6,885			-5,263				-268,976	6		-7,222		-594,492
Indiantown Gap	-69,187		-12,381	-87,679	62,966	-12,600	20,564	67,741	-36,770	-2,470	-3,108		-453,953
Iowa (-)	-12,327	100						-363,934	ŀ	8,843			-452,541
Kansas	101,259	49,347	4,749	8,809	106,779	22,765	14,545	-303,609	7,127	21,330	-7,432		-646,425
Kentucky (-)	-53,000	3,036		11,710	2,400	10,000		-285,221					-429,842
Louisiana (-)	98,232	10,000	18,003	12,466	36,877	4,184	5,525	-505,933	4,465	76,210	-25,294	-5,740	-1,015,415
Maine	38,375	6,740	5,067	-8,994	99,233	34,989		202,852					-48,432
Maryland	51,609	6,385	7,084	21,861	36,909	13,226		-308,935	6,431	2,629			-159,992
Massachusetts (-)	-25,761	12,768	4,100	52,009				-374,929	9	11,910			-510,856
McCrady			19,151	3,236	180,671	8,414		-39,131	19,861	1,400	-9,594		-174,268
Michigan (-)	90,622			-42,146				-6,813		1,812			-525,994
Minnesota (-)	-58,283	5,400		-13,363				-584,530					-777,136
Mississippi (-)	-26,866	5,492		75,007	26,422		4,461	-1,680,587		4,533	-179,139		-1,056,985
Missouri	-50,325	57,767	36,388	71,594	54,446	8,992	9,655	-135,820		2,113	-1,500		-517,860
Montana (-)	83,213	13,786						31,223					-91,169
Nebraska (-)	-56,340			-4,308				-147,206			-42,206		-321,806
Nevada	71,879		3,066	-24,831	2,368			-54,654			33,579		-38,395
New Hampshire	-8,907	7,162	5,458	17,546	6,311			-3,188					-160,783
New Jersey	166,262	5,687	20,790	111,563	118,746	11,766	22,717	393,011			-7,541		-562,143
New Mexico	-4,358		2,727	80,954	12,433			-123,065		3,225	32,805		-345,150
New York (-)	-29,590	6,030	700	83,651	13,249	750		1,254,946			59,289		-1,059,895
North Carolina	-14,860	56,919	9,091	-37,697	24,692	513	1,140	-334,279		12,975	-185,431		-989,584
North Dakota (-)	42,049			35,498				41,286					-250,575
Ohio	50,127	6,186	69,045	32,552	61,292	7,627		-392,365		22,085	14,739		-1,033,764
Oklahoma (-)	7,722		16,291	15,040				208,685		505	18,801		-748,442
Oregon (-)	105,347	4,459	18,832	64,055	74,774	2,567	4,816	-299,201		998	-3,156		-508,240
Pennsylvania (-)	-23,420		7,769	4,314	15,220		5,000	-360,885		16,845	-21,413		-1,616,371
Puerto Rico (-)	43,150	-4,306	-571	-9,022	15,732			-463,100		698			-313,025
Rhode Island	39,413		6,848	4,986	10,463		840	-26,571			-5,852		-214,532
South Carolina (-)	53,221	5,095	1,773	-20,120	-5,400		14,569	-745,528		194,974	-2,375		-646,246
South Dakota	41,057		570	15,979	20,871	-2,588		-11,392		-2,786	-1,513		-355,104
Tennessee (-)	-58,642	7.500	14,973	-9,370			640	-571,764		9,903	-56,339		-872,713
Texas (-)	152,515	7,520	10,979	-15,865	34,342	4.004	2,012			26,383			-1,365,320
Utah (-)	45,576	0.000	14,482	-29,856	6,000	4,364		128,366		1,136			-299,439
Vermont (-)	-76,915	2,698	2,031	-8,360	-3,599			-257,390					-345,077 -96,627
Virgin Islands	-12,980	2.075	24.005	-6,950	3,708 13,083	0.242	F40	-33,332		2.070	20.114		
Virginia (-) VTS Milan	35,669	3,075	24,065 13,700	18,229 13,225	13,083	8,313	540	-530,219	21,406 7,620	2,870 13,071	-30,114 -2,130		-305,214 -125,146
	110 045	24.200	13,700					0.000	-		-2,130		-103,457
VTS Smyrna	118,645	24,369	F 000	65,995 5,593	26,516	E 400		8,698	-	2,367 5,809	E0 074		-394,055
Washington	138,624	479,676	5,268	5,593 58,206	31,701	5,402	1,260	360,473		5,809	50,971		
West Virginia (-) Western Kentucky	76,045	4/9,6/6	10,412	2,180	-5,784 19,319	2,812		-201,963 -30,058		1	-4,636		632,938 -74,216
	60.050		,		,	2,812				-	-4,636		,
Wisconsin	62,950		19,512	80,442	36,017			-348,491		E 004			-511,686
Wyoming (-)	16,821			-13,841		l		59,438	<u> </u>	5,964			-149,221

ARMY RC SURGE (000 ft2)

Inst_Name	Aircraft Maint Hangar	Applied Inst Bldg	Dining Facility	General Admin Bldg	Gen Purp Instr Bldg	Large Unit HQ Bldg	Org Classroom	RC Training Facility	Small Unit HQ Bldg	Vehicle Maint Shop	Vehicle Maint Shop, ARNG	Vehicle Maint Shop, USAR	Vehicle Parking
63rd RSC													
65th RSC													
70th RSC	12,000							45,290		6,150			
77th RSC								38,872				10,155	
81st RSC	74,890				22,119								
88th RSC					33,446		18,944					4,643	
89th RSC												66,140	
90th RSC													
94th RSC								47,066					
96th RSC							1,800	285,004		1,757			
99th RSC	162,561												
Alabama (-)	25,359		2,800		12,093								
Alaska	96,754	5,000	7,130	40,703	33,109			225,649		432			
Arizona	55,947	18,250	27,971	10,232		42,575			6,165	36,614	135,289		
Arkansas (-)													
Ashland				14,428	38,888								
California (-)		27,252	43,950	82,556		16,990	5,582		7,880	484			
Camp Atterbury		3,116	5,467	,,,,,	30,936	.,,,,,,,,	-,,		,	_			
Camp Beauregard					11,164					12,327			
Camp Blanding		2,815	60,262	35,446		24,787			26,273	316			
Camp Dawson		_,_,	21,537	11,191	3,060	1,706	1,200		2,532		53,476		
Camp Dodge		140,396		44,729	14,625	8,196	,,	89,657	_,,,,,	29,358			
Camp Edwards		2,304		7,133	11,000	22,451							
Camp Ethan Allen		2,160	13,056	7,100	48,050	3,098	2,106	42,497	6,506				
Camp Grafton		9,620	20,936	16,792	8,711	2,744	2,100	42,407	24,632				
Camp Gruber		2,341	23,530	14,546		7,384			15,890				
Camp Guernsey	2,800	2,041	9,619	9,110		7,004			10,000				
Camp McCain	2,000	2,840		2,110		2,030	18,900		10,257	272			
Camp Rilea		4,500		18		8,784	13,087		10,207	2,72			
Camp Ripley	14,340	720		50,305	1	1	13,007		33,484				64,732
Camp Roberts	14,040	720	31,980	33,287	10,642	5,043			5,266				04,702
Camp Robinson		2,100		56,021	101,287	4,846		20,347	0,200	8,260	87,687		264,785
Camp Santiago		2,100	26,485	36,744	2,048			20,047		0,200	11,469		204,700
Camp Shelby	35,744	28,159	106,994	73,137	117,035	50,815			29,365	81,194	11,409		
Camp Smith	33,744	1,000		39,985		30,013			29,303	01,134			
Camp Swift		1,000	19,485	21,608		2,386		1,176	8,624	441			
Camp Williams			8,725	42,353	9,372	14,312	5,400	1,170	0,024	11,481			
Camp Wolters			9,036	2,013		14,312	3,400	-		2,016			26,115
Colorado			3,030	41,571	30,950	13,128		-		2,010			20,110
Connecticut	88,872		5,080	41,071	111,443			372,547	3,840	2,400	1		
Custer	00,072	23,567	37,844	2,888	41,026	10,410	 	8,861	7,250	2,400	 		
Delaware	21,388	1,920	8,800	19,452	1		 	7,686		839			
District of Columbia	21,388	1,920	0,000	19,452	0,081	1	+	512,790	1,900	639	 		1
	101 269	-	1	22.000	-	-	 	512,790	-	518	1		1
Florida (-)	101,368	-	21 605	23,988	75 005	104 476	10 607	-	20.004		1		-
Fort Harrison	-		21,695	63,650	75,225	104,476	18,687	00.000	39,881	203,530	-		
Fort MaClallan	-	700	4,739	00.515	19,478		-	99,620	47.007				
Fort McClellan	40.010	728	28,790	80,545	58,987	19,138	1	 	17,667	5,557	 		
Fort Pickett	12,810		040.4=:	70	40 :	04		 	70 :		 		
Georgia	87,790		240,471	78,628	13,105		17,679	1	73,420	5,750	 		50,835
Georgia Gowen Field	87,790	58,055		78,628	13,105	31,010 23,529	17,679		73,420 80,661	5,750			

Draft Deliberative Document - For Discussion Purposes Only - Do Not Release Under FOIA

ARMY RC SURGE (000 ft2)

Inst_Name	Aircraft Maint Hangar	Applied Inst Bldg	Dining Facility	General Admin Bldg	Gen Purp Instr Bldg	Large Unit HQ Bldg	Org Classroom	RC Training Facility	Small Unit HQ Bldg	Vehicle Maint Shop	Vehicle Maint Shop, ARNG	Vehicle Maint Shop, USAR	Vehicle Parking
Grayling	45,019	5,152	168,683	92,454	9,276	31,597	1,412		105,200				
Greenlief TS			5,104	1,689	8,000					2,928			
Guam Territory		8,150	4,800	68,261			6,243						
Hawaii	99,868		66,069	229,800	11,158	12,000		295,513			5,754		
Idaho (-)			4,381	23,840							4,950		
Illinois		754	17,152	57,980	17,940	32,224		689,000		8,710		2,013	476,159
Indiana (-)													
Indiantown Gap					62,966		20,564	67,741					
lowa (-)		100								8,843			
Kansas	101,259	49,347	4,749	8,809	106,779	22,765	14,545		7,127	21,330			
Kentucky (-)		3,036		11,710	2,400	10,000							
Louisiana (-)	98,232	10,000	18,003	12,466	36,877	4,184	5,525		4,465	76,210			
Maine	38,375	6,740	5,067		99,233	34,989		202,852	7,501				
Maryland	51,609	6,385	7,084	21,861	36,909	13,226			6,431	2,629			
Massachusetts (-)		12,768	4,100	52,009						11,910			
McCrady			19,151	3,236	180,671	8,414			19,861	1,400			
Michigan (-)	90,622								5,440	1,812			
Minnesota (-)		5,400											
Mississippi (-)		5,492		75,007	26,422		4,461			4,533			
Missouri		57,767	36,388	71,594	54,446	8,992	9,655		27,674	2,113			
Montana (-)	83,213	13,786						31,223					
Nebraska (-)		-,						- , -					
Nevada	71,879		3,066		2,368				8,393		33,579		
New Hampshire	,	7,162	5,458	17,546	6,311				.,				
New Jersey	166,262	5,687	20,790	111,563	118,746	11,766	22,717	393,011					
New Mexico		-,	2,727	80,954	12,433	,	1		725	3,225	32,805		
New York (-)		6,030	700	83,651	13,249	750		1,254,946		0,220	59,289		
North Carolina		56,919	9,091		24,692	513	1,140	1,201,010	19,580	12,975			
North Dakota (-)	42,049	00,010	0,001	35,498	21,002	0.0	.,	41,286	10,000	12,010			
Ohio	50,127	6,186	69,045	32,552	61,292	7,627		,	2,671	22,085	14,739		
Oklahoma (-)	7,722	0,100	16,291	15,040	25,319	7,027		208,685	1,904	505	18,801		
Oregon (-)	105,347	4,459	18,832	64,055	74,774	2,567	4,816		1,001	998	,		
Pennsylvania (-)	100,011	1,100	7,769	4,314	15,220	2,001	5,000		40,000	16,845			
Puerto Rico (-)	43,150		7,700	1,011	15,732		0,000		10,000	698			
Rhode Island	39,413		6,848	4,986	10,463		840						
South Carolina (-)	53,221	5,095	1,773	1,000	10,100		14,569			194,974			
South Dakota	41,057	0,000	570	15,979	20,871		14,117			101,011			
Tennessee (-)	11,007		14,973	10,070	20,011		640		3,144	9,903			
Texas (-)	152,515	7,520	10,979		34,342		2,012	39,750	0,	26,383			
Utah (-)	45,576	7,020	14,482		6,000	4,364	2,012	128,366	12,550	1,136			
Vermont (-)	40,070	2,698	2,031		0,000	4,004		120,000	12,000	1,100			
Virgin Islands		2,030	2,001		3,708								
Virginia (-)	35,669	3,075	24,065	18,229	13,083	8,313	540		21,406	2,870			
VTS Milan	35,009	3,073	13,700	13,225	14,157	0,313	540		7,620	13,071			
VTS Smyrna	118,645	24,369	13,700	65,995	26,516			8,698	1,250	2,367			
Washington	138,624	24,309	5,268	5,593	31,701	5,402		360,473	17,558	5,809	50,971		
-	76,045	479,676	5,268	58,206	31,701	5,402	1,260	300,473	2,880	5,609	50,971		632,938
West Virginia (-) Western Kentucky	70,045	4/9,0/6	10,412	2,180	19,319	2,812	1,260	1	∠,080				032,938
Wisconsin	62,950		19,512	80,442	36,017	2,812			-				
	16,821	-	19,512	00,442	30,017			59,438	-	E 004			-
Wyoming (-)	16,821	l	<u> </u>]	i	i	l	59,438	1	5,964	l	l	

Recommendation Supporting Information USAR C2 NORTHEAST

Competing Recommendations and Other Information:

There are no potential or known competing recommendations that could conflict with this recommendation.

The Department of the Navy supports this recommendation through the relocation of CO A, 228th Avn from NAS Willow Grove, PA to Ft. Dix, NJ.

Force Structure Capabilities:

The Reserve Component continues to be an important and necessary part of the Army's force structure to meet its current and future operational requirements. This recommendation is consistent with and supports the Army's Force Structure Plan submitted with the FY 06 Budget Documents, and provides the necessary capacity and capability to support the units affected by this action. It considers essential manning; training, organizing, equipping, and sustaining requirements, as well as approved transformational initiatives to ensure the Army and Department of Defense have the capabilities necessary to meet mission requirements.

Army BRAC analysis and this recommendation enable the reduction of 279 military positions to the Reserve Component as part of the re-engineering of the Army Reserve Command and Control structure and in accordance with the Force Structure Plan and the Total Army Analysis process.

MVA Results:

The Department of the Army has more than 4000 Reserve Component facilities across the United States. Because of the sheer numbers of these facilities, the process the Army had developed for arriving at a quantitative military value score for its 97 major installations (including leases) was not practical for its Reserve Component facilities. Additionally, if measured by the active process, which valued training lands and ranges among other things, the Reserve Component facilities would not have compared well against the active installations. For these reasons, it was the military judgment of the Department of the Army that it needed to craft a unique approach for ascertaining the overall military value of Reserve Component facilities. A team of functional experts from Headquarters, Department of the Army, the Office of the State Adjutant General, and the Army Reserve Regional Readiness Command conducted a military value assessment of state-owned and Army Reserve sub-threshold facilities. These facilities were assessed, specifically against DoD Criteria one through four, in their ability to support joint stationing options that enhance Army and DoD transformation; their ability to enhance Reserve Component operations training, mobilization and power projection capabilities; their ability to sustain recruiting and retention; their ability to consolidate functions wherever appropriate, to include schools, personnel, logistics, and other

Recommendation Supporting Information USAR C2 NORTHEAST

management functions; their ability to relocate Reserve Component units and activities from leased and encroached properties that do not meet anti-terrorism and force-protection requirements onto established military facilities; and their ability to ensure the future readiness of Army forces while reducing the long-term costs of sustaining the base structure. The assessments were certified by the Office of the Adjutant General and the Army Reserve Regional Readiness Command, validated by the Army Audit Agency, analyzed by the Army Basing Study Group, and utilized for deliberations.

Proposal closes lower value installations (in terms of the condition of the facilities, encroachment, proper size building, military vehicle parking and storage for the type of unit) and consolidates onto existing higher value installations where geographically feasible or onto a new installation of higher value because it meets the requirements of the Army's Stationing Strategy for Reserve Component installations. Proposal closes lower value installations (in terms of the condition of the facilities, encroachment, proper size building, military vehicle parking and storage for the type of unit) and consolidates onto existing higher value installations where geographically feasible or onto a new installation of higher value because it meets the requirements of the Army's Stationing Strategy for Reserve Component installations. Ft Dix, NJ ranks #23 in Military Value. Charles Kelley Support Center, PA ranks #58 in Military Value. Ft. Hamilton, NY ranks #73 in Military Value.

This recommendation will significantly improve readiness of Army Reserve forces throughout the Northeast Region of the United States. This collocation of major headquarters and units on Ft. Dix significantly enhances training and mobilization capabilities while further enhancing Ft. Dix's capabilities as a major Power Projection Platform and its ranking of #23 in Military Value. The establishment of a new Northeast Regional Readiness Command at Ft. Dix, with one supporting Sustainment Unit of Action, one Maneuver Enhancement Brigade and collocated Aviation assets coupled with unit consolidations in New York and Pennsylvania allows for more effective communications between command and subordinate elements in the Army Reserve, supports more realistic training venues and creates an improved readiness support capability for the Army Reserve which will enhance the effectiveness of Army Reserve units and their ability to execute the Train/Alert/Deploy process in support of mobilization/demobilization operations.

Establishing one Sustainment Unit of Action and one Maneuver Enhancement Brigade; collocating aviation assets and consolidating units in this key geographic region will substantially improve homeland defense capabilities throughout a large area of the United States. These support headquarters will be able to effectively and efficiently

Recommendation Supporting Information USAR C2 NORTHEAST

support activation of units for emergency contingency missions. Their locations and facilities will provide critical, enhanced communications infrastructure and staging areas for a more rapid response. The capacity of the facilities allows for a response by larger, more capable task organized forces. Due to the existence of federally controlled enclaves and secure communication capabilities, the commands may also provide a platform for interagency participation and cooperation in response to a wide range of emergency homeland defense situations.

This recommendation will enhance recruitment and retention of the men and women in the Reserve Component by improving and supporting conditions for better home station training and increased support for family readiness operations for mobilized reservists.

Capacity Analysis Results:

A team of functional experts from Headquarters, Department of the Army, the Office of the State Adjutant General, and the Army Reserve Regional Readiness Command utilized the Department of Defense Guard and Reserve Unit Facilities System (GRUFS) database to conduct an installation inventory and capacity analysis of state-owned and Army Reserve sub-threshold facilities. These facilities were assessed against their ability to support Reserve Component training, operations, force structure stationing, mobilization, future expansion, potential surge, and anti-terrorism and force-protection requirements. Facilities that did not meet these requirements were identified for further analysis and potential closure or realignment. The assessments were certified by the Office of the Adjutant General and the Army Reserve Regional Readiness Command, validated by the Army Audit Agency, analyzed by the Army Basing Study Group, and utilized for deliberations.

Closing facilities do not have sufficient capacity for consolidation or expansion and do not meet current force structure or unit design requirements. Gaining installations have sufficient building capacity or buildable acres to support proposal.

There is sufficient capacity at the new locations to meet current and future mission requirements, including increased surge capability for unforeseen missions and mobilization and modified direct deployment requirements. Current properties and facilities are confronted with significantly higher costs to overcome encumbrances in order to meet Anti-terrorism/Force Protection (AT/FP) construction standards and they are surrounded by incompatible land uses that inhibit or prohibit necessary stand-off distances

The existing properties and facilities are outdated and can no longer support the

20-Apr-05

Recommendation Supporting Information USAR C2 NORTHEAST

current/evolving force structure/equipment changes and associated training requirements. Additionally, this recommendation closes 1,285,000 square feet of existing facility space and builds 629,701square feet of required space, reducing over 655,000 square feet of excess capacity.

See Table

*** End of Report ***

SCENARIO ERROR REPORT (COBRA v6.10)

Data As Of 04/25/2005 08:54:46, Report Created 04/29/2005 12:02:04 PM

Department : Army

Scenario File : J:\RECOMMENDATION DEVELOPMENT\REVIEW FINAL\Completed\Sent to OSD\USA-0167v3 USAR C2

NORTHEAST\USA-0167v3 USAR C2 NORTHEAST-Criterion 5-COBRA\USAR C2 NEOption 04_25.CBR

Option Pkg Name: USAR C2 North East

Std Fctrs File : D:\Army COBRA 6.10\BRAC2005.SFF

PERSONNEL MOVEMENT:

KELLY SPT CTR had a Programmed (non-BRAC) change of 1 enlisted personnel in 2009, after closure.

KELLY SPT CTR had 1 enlisted personnel present after closing.

COBRA REALIGNMENT SUMMARY REPORT (COBRA v6.10) - Page 1/2 Data As Of 04/25/2005 08:54:46, Report Created 04/29/2005 12:02:10 PM

Department : Army

Scenario File : J:\RECOMMENDATION DEVELOPMENT\REVIEW FINAL\Completed\Sent to OSD\USA-0167v3 USAR C2

NORTHEAST\USA-0167v3 USAR C2 NORTHEAST-Criterion 5-COBRA\USAR C2 NEOption 04_25.CBR

Option Pkg Name: USAR C2 North East

Std Fctrs File : D:\Army COBRA 6.10\BRAC2005.SFF

Starting Year : 2006 Final Year : 2008

Payback Year : 2013 (5 Years)

NPV in 2025(\$K): -302,140 1-Time Cost(\$K): 171,230

Net Costs		stant Dollars						
	2006	2007	2008	2009	2010	2011	Total	Beyond
MilCon	10,927	121,411	0	0	0	0	132,338	0
Person	0	, 0	-8,990	-31,556	-31,556	-31,556		-31,556
Overhd	-1,551	2,047	-3,020	-3,694	-3,694	-3,694	-13,606	-4,347
Moving	0	0	3,149	0	0	0	3,149	0
Missio	0	0	0	0	0	0	0	0
Other	655	25,440	0	0	0	0	26,095	0
TOTAL	10,031	148,898	-8,860	-35,250	-35,250	-35,250	44,319	-35,902
	2006	2007	2008	2009	2010	2011	Total	
DOCTTIONS	 ELIMINATED							
Off	U	0	71	Λ	Ο	0	71	
Enl	0	0	208	0	0	0	208	
Civ	0	0	242	0	0	0	242	
TOT	0	0	521	0	0	0	521	
POSITIONS	REALIGNED							
Off	0	0	60	0	0	0	60	
Enl	0	0	77	0	0	0	77	
Stu	0	0	0	0	0	0	0	
Civ	0	0	108	0	0	0	108	
TOT	0	0	245	0	0	0	245	

Summary:

PIMS # 13 USAR C2 North East (version maintaining Hamilton) USA # 167

Transform Reserve Component facilities and command and control structure throughout the Northeast Region of the United States through the following actions.

Realign Pitt USARC, Coraopolis, PA by disestablishing the HQ 99th Regional Readiness Command and establishing a Northeast Regional Readiness Command Headquarters at Ft. Dix, NJ.

Close Camp Kilmer, NJ and relocate the HQ 78th Division and establish a Sustainment Unit of Action at Ft. Dix, NJ.

Realign Ft. Totten, NY by disestablishing the HQ 77th Regional Readiness Command and establishing a Maneuver Enhancement Brigade at Ft. Dix, NJ.

Realign Ft. Sheridan IL by relocating the 244th Aviation Brigade to Ft. Dix, NJ.

Realign Ft. Dix, NJ by relocating Equipment Concentration Site 27 to the New Jersey Army National Guard Mobilization and Training Equipment Site joint facility at Lakehurst, NJ.

Close Charles Kelly Support Center and relocate units to Pitt US Army Reserve Center, PA. Close Carpenter USARC, Poughkeepsie, NY, close McDonald USARC, Jamaica, NY, close Ft. Tilden USARC, Far Rockaway, NY, close Muller USARC, Bronx, NY, and relocate units to a new Armed Forces Reserve Center at Ft. Totten, NY.

Close the United States Army Reserve Center on Ft. Hamilton, NY and relocate the New York Recruiting Battalion Headquarters and Army Reserve units into a new Armed Forces Reserve Center on Ft. Hamilton, NY. The new AFRC shall have the capacity to accommodate units from the NYARNG 47th Regiment Marcy Armory, Brooklyn and the Brooklyn Bedford Armory/OMS, Brooklyn NY if the state decides to relocate those National Guard units.

COBRA REALIGNMENT SUMMARY REPORT (COBRA v6.10) - Page 2/2 Data As Of 04/25/2005 08:54:46, Report Created 04/29/2005 12:02:10 PM

: Army Department

Scenario File : J:\RECOMMENDATION DEVELOPMENT\REVIEW FINAL\Completed\Sent to OSD\USA-0167v3 USAR C2

NORTHEAST\USA-0167v3 USAR C2 NORTHEAST-Criterion 5-COBRA\USAR C2 NEOption 04_25.CBR

Option Pkg Name: USAR C2 North East

Costs in 2	005 Constant	Dollars (\$K)						
	2006	2007	2008	2009	2010	2011	Total	Beyond
MilCon	10,927	121,411	0	0	0	0	132,338	0
Person	0	0	13,590	12,239	12,239	12,239	50,307	12,239
Overhd	703	4,302	6,041	5,367	5,367	5,367	27,148	5,367
Moving	0	0	3,459	0	0	0	3,459	0
Missio	0	0	0	0	0	0	0	0
Other	655	25,440	0	0	0	0	26,095	0
TOTAL	12,285	151,153	23,090	17,606	17,606	17,606	239,348	17,606
Savings in	2005 Constan	nt Dollars (\$1	K.)					
	2006	2007	2008	2009	2010	2011	Total	Beyond
MilCon	0	0	0	0	0	0	0	0
Person	0	0	22,579	43,795	43,795	43,795	153,964	43,795
Overhd	2,254	2,254	9,061	9,061	9,061	9,061	40,755	9,714
Moving	0	0	309	0	0	0	309	0
Missio	0	0	0	0	0	0	0	0
Other	0	0	0	0	0	0	0	0
TOTAL	2,254	2,254	31,950	52,856	52,856	52,856	195,028	53,509

COBRA PERSONNEL/SF/SUSTAINMENT/RECAP/BOS DELTAS REPORT (COBRA v6.10) Data As Of 04/25/2005 08:54:46, Report Created 04/29/2005 12:02:08 PM

Department : Army
Scenario File : J:\RECOMMENDATION DEVELOPMENT\REVIEW FINAL\Completed\Sent to OSD\USA-0167v3 USAR C2

NORTHEAST\USA-0167v3 USAR C2 NORTHEAST-Criterion 5-COBRA\USAR C2 NEOption 04_25.CBR

Option Pkg Name: USAR C2 North East

		Personnel				
Base	Start*	Finish*	Change	%Change		
HAMILTON	1,047	1,047	0	0%		
KELLY SPT CTR	311	1	-310	-100%		
DIX	2,189	2,591	402	18%		
Pitt USARC, Corapoli	220	0	-220	-100%		
Fort Totten / Pyle	149	0	-149	-100%		
Kilmer USARC, Edison	44	0	-44	-100%		
Carpenter USARC	9	0	-9	-100%		
FT Sheridan	34	0	-34	-100%		
McDonald USARC, Jama	0	0	0	0%		
Lakehurst NAS	0	0	0	0%		
Muller USARC Bronx	0	0	0	0%		
Fort Tilden USARC Qu	0	0	0	0%		
47th Regt(Marcy)	0	0	0	0%		
Brooklyn (Bedford)	0	0	0	0%		
TOTAL	4,003	3,639	-364	-9%		

	Square Footage							
Base	Start	Finish	Change	%Change	Chg/Per			
HAMILTON	1,597,000	1,890,000	293,000	18%	0			
KELLY SPT CTR	572,000	0	-572,000	-100%	1,845			
DIX	5,617,000	5,752,000	135,000	2%	336			
Pitt USARC, Corapoli	149,000	149,000	0	0%	0			
Fort Totten / Pyle	231,000	255,000	24,000	10%	-161			
Kilmer USARC, Edison	97,000	0	-97,000	-100%	2,204			
Carpenter USARC	14,000	0	-14,000	-100%	1,555			
FT Sheridan	299,000	299,000	0	0%	0			
McDonald USARC, Jama	38,000	0	-38,000	-100%	0			
Lakehurst NAS	0	51,701	51,701	0%	0			
Muller USARC Bronx	55,000	0	-55,000	-100%	0			
Fort Tilden USARC Qu	27,000	0	-27,000	-100%	0			
47th Regt(Marcy)	230,000	0	-230,000	-100%	0			
Brooklyn (Bedford)	200,000	0	-200,000	-100%	0			
TOTAL	9,126,000	8,396,701	-729,299	-8%	2,003			

COBRA PERSONNEL/SF/SUSTAINMENT/RECAP/BOS DELTAS REPORT (COBRA v6.10) - Page 2 Data As Of 04/25/2005 08:54:46, Report Created 04/29/2005 12:02:08 PM

Department : Army
Scenario File : J:\RECOMMENDATION DEVELOPMENT\REVIEW FINAL\Completed\Sent to OSD\USA-0167v3 USAR C2

NORTHEAST\USA-0167v3 USAR C2 NORTHEAST-Criterion 5-COBRA\USAR C2 NEOption 04_25.CBR

Option Pkg Name: USAR C2 North East

Base	Start*	Base Operation Finish*	2005\$) %Change	Chg/Per	
HAMILTON	9,843,799	9,843,799	0	0%	0
KELLY SPT CTR	2,141,265	0	-2,141,265	-100%	6,907
DIX	49,604,974	51,197,595	1,592,620	3%	3,962
Pitt USARC, Corapoli	0	0	0	0%	0
Fort Totten / Pyle	0	0	0	0%	0
Kilmer USARC, Edison	0	0	0	0%	0
Carpenter USARC	0	0	0	0%	0
FT Sheridan	0	0	0	0%	0
McDonald USARC, Jama	0	0	0	0%	0
Lakehurst NAS	0	0	0	0%	0
Muller USARC Bronx	0	0	0	0%	0
Fort Tilden USARC Qu	0	0	0	0%	0
47th Regt(Marcy)	0	0	0	0%	0
Brooklyn (Bedford)	0	0	0	0%	0
TOTAL	61,590,038	61,041,393	-548,644	-1%	1,507
		Sustair	nment (2005\$)		
Base	Start	Sustair Finish		%Change	Chg/Per
Base HAMILTON	Start 				Chg/Per
		Finish	Change	35%	
 HAMILTON	4,137,830	Finish 5,576,542	Change 1,438,712	35% -100%	0
HAMILTON KELLY SPT CTR	4,137,830 224,520	Finish 	Change 1,438,712 -224,520	35% -100% 2%	0 724
HAMILTON KELLY SPT CTR DIX	4,137,830 224,520 22,264,910	Finish 5,576,542 0 22,733,200	1,438,712 -224,520 468,290	35% -100% 2% 0%	0 724 1,165
HAMILTON KELLY SPT CTR DIX Pitt USARC, Corapoli Fort Totten / Pyle Kilmer USARC, Edison	4,137,830 224,520 22,264,910 614,467 1,308,000 461,000	Finish 5,576,542 0 22,733,200 614,467	Change 1,438,712 -224,520 468,290 0 60,690 -461,000	35% -100% 2% 0% 5% -100%	724 1,165 0 -407
HAMILTON KELLY SPT CTR DIX Pitt USARC, Corapoli Fort Totten / Pyle Kilmer USARC, Edison Carpenter USARC	4,137,830 224,520 22,264,910 614,467 1,308,000 461,000 62,400	Finish 5,576,542 0 22,733,200 614,467 1,368,690 0	Change 1,438,712 -224,520 468,290 0 60,690	35% -100% 2% 0% 5% -100%	724 1,165 0
HAMILTON KELLY SPT CTR DIX Pitt USARC, Corapoli Fort Totten / Pyle Kilmer USARC, Edison Carpenter USARC FT Sheridan	4,137,830 224,520 22,264,910 614,467 1,308,000 461,000 62,400 1,596,000	Finish 5,576,542 0 22,733,200 614,467 1,368,690 0	Change 1,438,712 -224,520 468,290 0 60,690 -461,000 -62,400	35% -100% 2% 0% 5% -100% -100%	724 1,165 0 -407
HAMILTON KELLY SPT CTR DIX Pitt USARC, Corapoli Fort Totten / Pyle Kilmer USARC, Edison Carpenter USARC FT Sheridan McDonald USARC, Jama	4,137,830 224,520 22,264,910 614,467 1,308,000 461,000 62,400	Finish 5,576,542 0 22,733,200 614,467 1,368,690 0	Change 1,438,712 -224,520 468,290 0 60,690 -461,000 -62,400	35% -100% 2% 0% 5% -100% -100%	724 1,165 0 -407 10,477 6,933
HAMILTON KELLY SPT CTR DIX Pitt USARC, Corapoli Fort Totten / Pyle Kilmer USARC, Edison Carpenter USARC FT Sheridan McDonald USARC, Jama Lakehurst NAS	4,137,830 224,520 22,264,910 614,467 1,308,000 461,000 62,400 1,596,000 236,000	Finish	Change 1,438,712 -224,520 468,290 0 60,690 -461,000 -62,400 0 -236,000	35% -100% 2% 0% 5% -100% -100% 0%	724 1,165 0 -407 10,477 6,933
HAMILTON KELLY SPT CTR DIX Pitt USARC, Corapoli Fort Totten / Pyle Kilmer USARC, Edison Carpenter USARC FT Sheridan McDonald USARC, Jama Lakehurst NAS Muller USARC Bronx	4,137,830 224,520 22,264,910 614,467 1,308,000 461,000 62,400 1,596,000 236,000 0	Finish	Change 1,438,712 -224,520 468,290 0 60,690 -461,000 -62,400 0 -236,000 0 -341,000	35% -100% 2% 0% 5% -100% -100% 0% -100%	724 1,165 0 -407 10,477 6,933 0 0
HAMILTON KELLY SPT CTR DIX Pitt USARC, Corapoli Fort Totten / Pyle Kilmer USARC, Edison Carpenter USARC FT Sheridan McDonald USARC, Jama Lakehurst NAS Muller USARC Bronx Fort Tilden USARC Qu	4,137,830 224,520 22,264,910 614,467 1,308,000 461,000 62,400 1,596,000 236,000 0 341,000 168,000	Finish	Change 1,438,712 -224,520 468,290 0 60,690 -461,000 -62,400 0 -236,000 0 -341,000 -168,000	35% -100% -100% -100% -100% -100% -100% -100% -100%	724 1,165 0 -407 10,477 6,933 0
HAMILTON KELLY SPT CTR DIX Pitt USARC, Corapoli Fort Totten / Pyle Kilmer USARC, Edison Carpenter USARC FT Sheridan McDonald USARC, Jama Lakehurst NAS Muller USARC Bronx Fort Tilden USARC Qu 47th Regt(Marcy)	4,137,830 224,520 22,264,910 614,467 1,308,000 461,000 62,400 1,596,000 236,000 0 341,000 168,000 1,428,000	Finish	Change 1,438,712 -224,520 468,290 0 60,690 -461,000 -62,400 0 -236,000 0 -341,000 -168,000 -1,428,000	35% -100% 2% 0% 5% -100% -100% -100% -100% -100% -100%	724 1,165 0 -407 10,477 6,933 0 0
HAMILTON KELLY SPT CTR DIX Pitt USARC, Corapoli Fort Totten / Pyle Kilmer USARC, Edison Carpenter USARC FT Sheridan McDonald USARC, Jama Lakehurst NAS Muller USARC Bronx Fort Tilden USARC Qu	4,137,830 224,520 22,264,910 614,467 1,308,000 461,000 62,400 1,596,000 236,000 0 341,000 168,000	Finish	Change 1,438,712 -224,520 468,290 0 60,690 -461,000 -62,400 0 -236,000 0 -341,000 -168,000	35% -100% 2% 0% 5% -100% -100% -100% -100% -100% -100%	724 1,165 0 -407 10,477 6,933 0 0

COBRA PERSONNEL/SF/SUSTAINMENT/RECAP/BOS DELTAS REPORT (COBRA v6.10) - Page 3 Data As Of 04/25/2005 08:54:46, Report Created 04/29/2005 12:02:08 PM

Department : Army
Scenario File : J:\RECOMMENDATION DEVELOPMENT\REVIEW FINAL\Completed\Sent to OSD\USA-0167v3 USAR C2

NORTHEAST\USA-0167v3 USAR C2 NORTHEAST-Criterion 5-COBRA\USAR C2 NEOption 04_25.CBR

Option Pkg Name: USAR C2 North East

Base	Recapitalization (2005\$) Start Finish Change C							
HAMILTON	2,459,919	3,055,249	595,330	24%	0			
KELLY SPT CTR	643,747	0	-643,747	-100%	2,077			
DIX	19,369,244	19,576,689	207,445	1%	516			
Pitt USARC, Corapoli	240,068	240,068	0	0%	0			
Fort Totten / Pyle	511,291	546,258	34,967	7%	-235			
Kilmer USARC, Edison	179,922	0	-179,922	-100%	4,089			
Carpenter USARC	24,379	0	-24,379	-100%	2,709			
FT Sheridan	623,505	623,505	0	0%	0			
McDonald USARC, Jama	92,146	0	-92,146	-100%	0			
Lakehurst NAS	0	0	0	0%	0			
Muller USARC Bronx	133,369	0	-133,369	-100%	0			
Fort Tilden USARC Qu	65,476	0	-65,476	-100%	0			
47th Regt(Marcy)	557,738	0	-557,738	-100%	0			
Brooklyn (Bedford)	557,738	0	-557,738	-100%	0			
TOTAL	25,458,541	24,041,769	-1,416,772	-6%	3,892			
			ecap + BOS (20					
Base	Start	Finish	Change	%Change	Chg/Per			
HAMILTON	16,441,548	18,475,589	2,034,042	12%	0			
KELLY SPT CTR	3,009,531	0	-3,009,531		9,708			
DIX	91,239,129	93,507,484	2,268,356		5,643			
Pitt USARC, Corapoli	854,535	854,535	0		0			
Fort Totten / Pyle	1,819,291	1,914,949	95,657		-642			
Kilmer USARC, Edison	640,922	0	-640,922		14,566			
Carpenter USARC	86,779	0	-86,779		9,642			
FT Sheridan	2,219,505	2,219,505	0	0%	0			
McDonald USARC, Jama	328,146	0	-328,146	-100%	0			
Lakehurst NAS	0	0	0	0%	0			
Muller USARC Bronx	474,369	0	-474,369		0			
Fort Tilden USARC Ou	233,476	0	-233,476		0			
47th Regt(Marcy)	1,985,738	0	-1,985,738		0			
Brooklyn (Bedford)	1,985,738	0	-1,985,738		0			
TOTAL	121,318,706	116,972,062	-4,346,643	-4%	11,941			

COBRA PERSONNEL/SF/SUSTAINMENT/RECAP/BOS DELTAS REPORT (COBRA v6.10) - Page 4 Data As Of 04/25/2005 08:54:46, Report Created 04/29/2005 12:02:09 PM

Department : Army
Scenario File : J:\RECOMMENDATION DEVELOPMENT\REVIEW FINAL\Completed\Sent to OSD\USA-0167v3 USAR C2

NORTHEAST\USA-0167v3 USAR C2 NORTHEAST-Criterion 5-COBRA\USAR C2 NEOption 04_25.CBR

Option Pkg Name: USAR C2 North East

		Plant Repla	acement Value	(2005\$)	
Base	Start	Finish	Change	%Change	Chg/Per
HAMILTON	253,371,670	314,690,620	61,318,950	24%	0
KELLY SPT CTR	66,305,910	0	-66,305,910	-100%	213,890
DIX	1,995,032,160	2,016,398,997	21,366,837	1%	53,151
Pitt USARC, Corapoli	24,727,000	24,727,000	0	0%	0
Fort Totten / Pyle	52,663,000	56,264,614	3,601,614	7%	-24,172
Kilmer USARC, Edison	18,532,000	0	-18,532,000	-100%	421,182
Carpenter USARC	2,511,000	0	-2,511,000	-100%	279,000
FT Sheridan	64,221,000	64,221,000	0	0%	0
McDonald USARC, Jama	9,491,000	0	-9,491,000	-100%	0
Lakehurst NAS	0	0	0	0%	0
Muller USARC Bronx	13,737,000	0	-13,737,000	-100%	0
Fort Tilden USARC Qu	6,744,000	0	-6,744,000	-100%	0
47th Regt(Marcy)	57,447,000	0	-57,447,000	-100%	0
Brooklyn (Bedford)	57,447,000	0	-57,447,000	-100%	0
TOTAL	2,622,229,740	2,476,302,231	-145,927,509	-6%	400,900

COBRA PERSONNEL/SF/SUSTAINMENT/RECAP/BOS DELTAS REPORT (COBRA v6.10) - Page 5 Data As Of 04/25/2005 08:54:46, Report Created 04/29/2005 12:02:09 PM

Department : Army

Scenario File : J:\RECOMMENDATION DEVELOPMENT\REVIEW FINAL\Completed\Sent to OSD\USA-0167v3 USAR C2

NORTHEAST\USA-0167v3 USAR C2 NORTHEAST-Criterion 5-COBRA\USAR C2 NEOption 04_25.CBR

Option Pkg Name: USAR C2 North East

Std Fctrs File : D:\Army COBRA 6.10\BRAC2005.SFF

* "Start" and "Finish" values for Personnel and BOS both include the Programmed Installation Population (non-BRAC) Changes, so that only changes attributable to the BRAC action are reflected in the "Change" columns of this report.

TOTAL COBRA REALIGNMENT DETAIL REPORT (COBRA v6.10) - Page 1/45 Data As Of 04/25/2005 08:54:46, Report Created 04/29/2005 12:02:11 PM

: Army Department

Scenario File : J:\RECOMMENDATION DEVELOPMENT\REVIEW FINAL\Completed\Sent to OSD\USA-0167v3 USAR C2 NORTHEAST\USA-0167v3 USAR C2 NORTHEAST-Criterion 5-COBRA\USAR C2 NEOption 04_25.CBR

Option Pkg Name: USAR C2 North East

ONE-TIME COSTS	2006	2007	2008	2009	2010	2011	Total
CONSTRUCTION							
MILCON	10,927	121,411	0	0	0	0	132,338
O&M	10,52.		ŭ	ŭ	ŭ	ŭ	132,330
CIV SALARY							
Civ RIF	0	0	5,146	0	0	0	5,146
Civ Retire	0	0	320	0	0	0	320
CIV MOVING							
Per Diem	0	0	312	0	0	0	312
POV Miles	0	0	6	0	0	0	6
Home Purch	0	0	245	0	0	0	245
HHG	0	0	221	0	0	0	221
Misc	0	0	83	0	0	0	83
House Hunt	0	0	200	0	0	0	200
PPP	0	0	1,704	0	0	0	1,704
RITA	0	0	237	0	0	0	237
FREIGHT							
Packing	0	0	12	0	0	0	12
Freight	0	0	85	0	0	0	85
Vehicles	0	0	0	0	0	0	0
Unemployment	0	0	392	0	0	0	392
OTHER							
Info Tech	0	0	39	0	0	0	39
Prog Manage	703	527	396	0	0	0	1,626
Supt Contrac	0	0	0	0	0	0	0
Mothball	0	0	279	0	0	0	279
1-Time Move	0	0	0	0	0	0	0
MIL PERSONNEL							
MIL MOVING							
Per Diem	0	0	13	0	0	0	13
POV Miles	0	0	8	0	0	0	8
HHG	0	0	180	0	0	0	180
Misc	0	0	114	0	0	0	114
OTHER							
Elim PCS	0	0	1,576	0	0	0	1,576
OTHER							
HAP / RSE	0	0	0	0	0	0	0
Environmental	655	607	0	0	0	0	1,262
Misn Contract	0	0	0	0	0	0	0
1-Time Other	0	24,833	0	0	0	0	24,833
TOTAL ONE-TIME	12,285	147,378	11,566	0	0	0	171,230

TOTAL COBRA REALIGNMENT DETAIL REPORT (COBRA v6.10) - Page 2/45 Data As Of 04/25/2005 08:54:46, Report Created 04/29/2005 12:02:11 PM

: Army Department

Scenario File : J:\RECOMMENDATION DEVELOPMENT\REVIEW FINAL\Completed\Sent to OSD\USA-0167v3 USAR C2

NORTHEAST\USA-0167v3 USAR C2 NORTHEAST-Criterion 5-COBRA\USAR C2 NEOption 04_25.CBR

Option Pkg Name: USAR C2 North East

RECURRINGCOSTS	2006	2007	2008	2009	2010	2011	Total	Beyond
(\$K)								
O&M								
Sustainment	0	2,596	2,596	2,596	2,596	2,596	12,981	2,596
Recap	0	1,178	1,178	1,178	1,178	1,178	5,892	1,178
BOS	0	0	1,593	1,593	1,593	1,593	6,370	1,593
Civ Salary	0	0	4,084	8,094	8,094	8,094	28,368	8,094
TRICARE	0	0	0	0	0	0	0	0
MIL PERSONNEL								
Off Salary	0	0	1,125	2,249	2,249	2,249	7,873	2,249
Enl Salary	0	0	947	1,895	1,895	1,895	6,633	1,895
House Allow	0	0	0	0	0	0	0	0
OTHER								
Mission Activ	0	0	0	0	0	0	0	0
Misc Recur	0	0	0	0	0	0	0	0
TOTAL RECUR	0	3,774	11,524	17,606	17,606	17,606	68,118	17,606
1011111 1120011	· ·	3,,,,	11/321	17,7000	1,,000	1,,000	00,110	1,,000
TOTAL COST	12,285	151,153	23,090	17,606	17,606	17,606	239,348	17,606
ONE-TIME SAVES	2006	2007	2008	2009	2010	2011	Total	
(\$K)								
CONSTRUCTION								
MILCON	0	0	0	0	0	0	0	
O&M	O	O	0	O	O	O	O	
1-Time Move	0	0	0	0	0	0	0	
MIL PERSONNEL	O	O	O	U	O	U	U	
Mil Moving	0	0	309	0	0	0	309	
OTHER	U	U	309	U	U	U	309	
Environmental	0	0	0	0	0	0	0	
1-Time Other	0	0	0	0	0	0	0	
TOTAL ONE-TIME	0	0	309	0	0	0	309	
TOTAL ONE-TIME	U	U	309	U	U	U	309	
RECURRINGSAVES	2006	2007	2008	2009	2010	2011	Total	Beyond
(\$K)								
FAM HOUSE OPS	0	0	0	0	0	0	0	0
O&M								
Sustainment	0	0	4,325	4,325	4,325	4,325	17,300	4,977
Recap	2,254	2,254	2,595	2,595	2,595	2,595	14,890	2,595
BOS	0	0	2,141	2,141	2,141	2,141	8,565	2,141
Civ Salary	0	0	8,369	16,579	16,579	16,579	58,106	16,579
MIL PERSONNEL			,	.,	.,	,		.,
Off Salary	0	0	4,436	8,873	8,873	8,873	31,055	8,873
Enl Salary	0	0	8,569	17,139	17,139	17,139	59,986	17,139
House Allow	0	0	1,204	1,204	1,204	1,204	4,816	1,204
OTHER	-	-	,	,	,	,	,	,
Procurement	0	0	0	0	0	0	0	0
Mission Activ	0	0	0	0	0	0	0	0
Misc Recur	0	0	0	0	0	0	0	0
TOTAL RECUR	2,254	2,254	31,641	52,856	52,856	52,856	194,719	53,509
TOTAL SAVINGS	2,254	2,254	31,950	52,856	52,856	52,856	195,028	53,509
	-,201	2,251	52,550	32,030	52,050	32,030		55,505

TOTAL COBRA REALIGNMENT DETAIL REPORT (COBRA v6.10) - Page 3/45 Data As Of 04/25/2005 08:54:46, Report Created 04/29/2005 12:02:11 PM

Department : Army

Scenario File : J:\RECOMMENDATION DEVELOPMENT\REVIEW FINAL\Completed\Sent to OSD\USA-0167v3 USAR C2

NORTHEAST\USA-0167v3 USAR C2 NORTHEAST-Criterion 5-COBRA\USAR C2 NEOption 04_25.CBR

Option Pkg Name: USAR C2 North East

ONE-TIME NET	2006	2007	2008	2009	2010	2011	Total	
(\$K)								
CONSTRUCTION								
MILCON	10,927	121,411	0	0	0	0	132,338	
O&M	,	,						
Civ Retir/RIF	0	0	5,466	0	0	0	5,466	
Civ Moving	0	0	3,104	0	0	0	3,104	
Info Tech	0	0	39	0	0	0	. 39	
Other	703	527	1,066	0	0	0	2,297	
MIL PERSONNEL			,				,	
Mil Moving	0	0	1,581	0	0	0	1,581	
OTHER								
HAP / RSE	0	0	0	0	0	0	0	
Environmental	655	607	0	0	0	0	1,262	
Misn Contract	0	0	0	0	0	0	0	
1-Time Other	0	24,833	0	0	0	0	24,833	
TOTAL ONE-TIME	12,285	147,378	11,257	0	0	0	169,659	
RECURRING NET	2006	2007	2008	2009	2010	2011	Total	Beyond
(\$K)								
FAM HOUSE OPS	0	0	0	0	0	0	0	0
O&M								
Sustainment	0	2,596	-1,729	-1,729	-1,729	-1,729	-4,319	-2,381
Recap	-2,254	-1,076	-1,417	-1,417	-1,417	-1,417	-8,998	-1,417
BOS	0	0	-548	-549	-549	-549	-2,194	-549
Civ Salary	0	0	-4,285	-8,484	-8,484	-8,484	-29,738	-8,484
TRICARE	0	0	0	0	0	0	0	0
MIL PERSONNEL								
Mil Salary	0	0	-10,934	-21,867	-21,867	-21,867	-76,536	-21,867
House Allow	0	0	-1,204	-1,204	-1,204	-1,204	-4,816	-1,204
OTHER								
Procurement	0	0	0	0	0	0	0	0
Mission Activ	0	0	0	0	0	0	0	0
Misc Recur	0	0	0	0	0	0	0	0
TOTAL RECUR	-2,254	1,520	-20,117	-35,250	-35,250	-35,250	-126,601	-35,902
TOTAL NET COST	10,031	148,898	-8,860	-35,250	-35,250	-35,250	44,319	-35,902

COBRA REALIGNMENT DETAIL REPORT (COBRA v6.10) - Page 4/45 Data As Of 04/25/2005 08:54:46, Report Created 04/29/2005 12:02:11 PM

: Army Department

Scenario File : J:\RECOMMENDATION DEVELOPMENT\REVIEW FINAL\Completed\Sent to OSD\USA-0167v3 USAR C2

NORTHEAST\USA-0167v3 USAR C2 NORTHEAST-Criterion 5-COBRA\USAR C2 NEOption 04_25.CBR

Option Pkg Name: USAR C2 North East

Base: HAMILTON, N ONE-TIME COSTS	2006	2007	2008	2009	2010	2011	Total
(\$K)							
CONSTRUCTION							
MILCON	5,519	61,319	0	0	0	0	66,838
O&M							
CIV SALARY							
Civ RIFs	0	0	0	0	0	0	0
Civ Retire	0	0	0	0	0	0	0
CIV MOVING							
Per Diem	0	0	0	0	0	0	0
POV Miles	0	0	0	0	0	0	0
Home Purch	0	0	0	0	0	0	0
HHG	0	0	0	0	0	0	0
Misc	0	0	0	0	0	0	0
House Hunt	0	0	0	0	0	0	0
PPP	0	0	0	0	0	0	0
RITA	0	0	0	0	0	0	0
FREIGHT							
Packing	0	0	0	0	0	0	0
Freight	0	0	0	0	0	0	0
Vehicles	0	0	0	0	0	0	0
Unemployment	0	0	0	0	0	0	0
OTHER							
Info Tech	0	0	0	0	0	0	0
Prog Manage	0	0	0	0	0	0	0
Supt Contrac	0	0	0	0	0	0	0
Mothball	0	0	0	0	0	0	0
1-Time Move	0	0	0	0	0	0	0
MIL PERSONNEL							
MIL MOVING							
Per Diem	0	0	0	0	0	0	0
POV Miles	0	0	0	0	0	0	0
HHG	0	0	0	0	0	0	0
Misc	0	0	0	0	0	0	0
OTHER							
Elim PCS	0	0	0	0	0	0	0
OTHER							
HAP / RSE	0	0	0	0	0	0	0
Environmental	155	0	0	0	0	0	155
Misn Contract	0	0	0	0	0	0	0
1-Time Other	0	11,834	0	0	0	0	11,834
TOTAL ONE-TIME	5,674	73,153	0	0	0	0	78,827

COBRA REALIGNMENT DETAIL REPORT (COBRA v6.10) - Page 5/45 Data As Of 04/25/2005 08:54:46, Report Created 04/29/2005 12:02:11 PM

: Army Department

Scenario File : J:\RECOMMENDATION DEVELOPMENT\REVIEW FINAL\Completed\Sent to OSD\USA-0167v3 USAR C2

NORTHEAST\USA-0167v3 USAR C2 NORTHEAST-Criterion 5-COBRA\USAR C2 NEOption 04_25.CBR

Option Pkg Name: USAR C2 North East

Base: HAMILTON	NY (36352)							
RECURRINGCOSTS	2006	2007	2008	2009	2010	2011	Total	Beyond
(\$K)								
O&M	0	1 420	1 420	1 420	1 420	1 420	7 100	1 420
Sustainment	0	1,439 595	1,439 595	1,439 595	1,439 595	1,439 595	7,193 2,977	1,439 595
Recap BOS	0	595	595	595	595	595	2,9//	595
Civ Salary	0	0	0	0	0	0	0	0
TRICARE	0	0	0	0	0	0	0	0
MIL PERSONNEL	U	0	O	0	0	O	O	U
Off Salary	0	0	0	0	0	0	0	0
Enl Salary	0	0	0	0	0	0	0	0
House Allow	0	0	0	0	0	0	0	0
OTHER								
Mission Activ	0	0	0	0	0	0	0	0
Misc Recur	0	0	0	0	0	0	0	0
TOTAL RECUR	0	2,034	2,034	2,034	2,034	2,034	10,170	2,034
TOTAL COSTS	5,674	75,187	2,034	2,034	2,034	2,034	88,997	2,034
ONE-TIME SAVES	2006	2007	2008	2009	2010	2011	Total	
(\$K)								
CONSTRUCTION								
MILCON	0	0	0	0	0	0	0	
M&O								
1-Time Move	0	0	0	0	0	0	0	
MIL PERSONNEL								
Mil Moving	0	0	0	0	0	0	0	
OTHER								
Environmental	0	0	0	0	0	0	0	
1-Time Other	0	0	0	0	0	0	0	
TOTAL ONE-TIME	0	0	0	0	0	0	0	
RECURRINGSAVES	2006	2007	2008	2009	2010	2011	Total	Beyond
(\$K)								
FAM HOUSE OPS	0	0	0	0	0	0	0	0
O&M								
Sustainment	0	0	0	0	0	0	0	0
Recap	0	0	0	0	0	0	0	0
BOS	0	0	0	0	0	0	0	0
Civ Salary	0	0	0	0	0	0	0	0
MIL PERSONNEL								
Off Salary	0	0	0	0	0	0	0	0
Enl Salary	0	0	0	0	0	0	0	0
House Allow	0	0	0	0	0	0	0	0
OTHER	0	0	0	0	0	0	0	0
Procurement	0	0	0	0	0	0	0	0
Mission Activ Misc Recur	0	0	0	0	0	0	0	0
TOTAL RECUR	0	0	0	0	0	0	0	0
TOTAL KECUK	U	U	U	U	U	U	U	U
TOTAL SAVINGS	0	0	0	0	0	0	0	0

COBRA REALIGNMENT DETAIL REPORT (COBRA v6.10) - Page 6/45 Data As Of 04/25/2005 08:54:46, Report Created 04/29/2005 12:02:11 PM

: Army Department

Scenario File : J:\RECOMMENDATION DEVELOPMENT\REVIEW FINAL\Completed\Sent to OSD\USA-0167v3 USAR C2

NORTHEAST\USA-0167v3 USAR C2 NORTHEAST-Criterion 5-COBRA\USAR C2 NEOption 04_25.CBR

Option Pkg Name: USAR C2 North East

Base: HAMILTON,	NY (36352)							
ONE-TIME NET	2006	2007	2008	2009	2010	2011	Total	
(\$K)								
CONSTRUCTION								
MILCON	5,519	61,319	0	0	0	0	66,838	
O&M								
Civ Retir/RIF	0	0	0	0	0	0	0	
Civ Moving	0	0	0	0	0	0	0	
Info Tech	0	0	0	0	0	0	0	
Other	0	0	0	0	0	0	0	
MIL PERSONNEL								
Mil Moving	0	0	0	0	0	0	0	
OTHER								
HAP / RSE	0	0	0	0	0	0	0	
Environmental	155	0	0	0	0	0	155	
Misn Contract	0	0	0	0	0	0	0	
1-Time Other	0	11,834	0	0	0	0	11,834	
TOTAL ONE-TIME	5,674	73,153	0	0	0	0	78,827	
RECURRING NET	2006	2007	2008	2009	2010	2011	Total	Beyond
(\$K)								
FAM HOUSE OPS	0	0	0	0	0	0	0	0
M&O								
Sustainment	0	1,439	1,439	1,439	1,439	1,439	7,193	1,439
Recap	0	595	595	595	595	595	2,977	595
BOS	0	0	0	0	0	0	0	0
Civ Salary	0	0	0	0	0	0	0	0
TRICARE	0	0	0	0	0	0	0	0
MIL PERSONNEL								
Mil Salary	0	0	0	0	0	0	0	0
House Allow	0	0	0	0	0	0	0	0
OTHER								
Procurement	0	0	0	0	0	0	0	0
Mission Activ	0	0	0	0	0	0	0	0
Misc Recur	0	0	0	0	0	0	0	0
TOTAL RECUR	0	2,034	2,034	2,034	2,034	2,034	10,170	2,034
TOTAL NET COST	5,674	75,187	2,034	2,034	2,034	2,034	88,997	2,034

COBRA REALIGNMENT DETAIL REPORT (COBRA v6.10) - Page 7/45 Data As Of 04/25/2005 08:54:46, Report Created 04/29/2005 12:02:11 PM

: Army Department

Scenario File : J:\RECOMMENDATION DEVELOPMENT\REVIEW FINAL\Completed\Sent to OSD\USA-0167v3 USAR C2

NORTHEAST\USA-0167v3 USAR C2 NORTHEAST-Criterion 5-COBRA\USAR C2 NEOption 04_25.CBR

Option Pkg Name: USAR C2 North East

Base: KELLY SPT CONE-TIME COSTS	2006	2007	2008	2009	2010	2011	Total
(\$K)							
CONSTRUCTION							
MILCON	0	0	0	0	0	0	0
O&M							
CIV SALARY							
Civ RIFs	0	0	3,272	0	0	0	3,272
Civ Retire	0	0	132	0	0	0	132
CIV MOVING							
Per Diem	0	0	0	0	0	0	0
POV Miles	0	0	0	0	0	0	0
Home Purch	0	0	0	0	0	0	0
HHG	0	0	0	0	0	0	0
Misc	0	0	0	0	0	0	0
House Hunt	0	0	0	0	0	0	0
PPP	0	0	958	0	0	0	958
RITA	0	0	0	0	0	0	0
FREIGHT							
Packing	0	0	0	0	0	0	0
Freight	0	0	0	0	0	0	0
Vehicles	0	0	0	0	0	0	0
Unemployment	0	0	254	0	0	0	254
OTHER							
Info Tech	0	0	0	0	0	0	0
Prog Manage	703	527	396	0	0	0	1,626
Supt Contrac	0	0	0	0	0	0	0
Mothball	0	0	103	0	0	0	103
1-Time Move	0	0	0	0	0	0	0
MIL PERSONNEL							
MIL MOVING							
Per Diem	0	0	0	0	0	0	0
POV Miles	0	0	0	0	0	0	0
HHG	0	0	0	0	0	0	0
Misc	0	0	0	0	0	0	0
OTHER							
Elim PCS	0	0	916	0	0	0	916
OTHER							
HAP / RSE	0	0	0	0	0	0	0
Environmental	0	550	0	0	0	0	550
Misn Contract	0	0	0	0	0	0	0
1-Time Other	0	0	0	0	0	0	0
TOTAL ONE-TIME	703	1,077	6,030	0	0	0	7,811

COBRA REALIGNMENT DETAIL REPORT (COBRA v6.10) - Page 8/45 Data As Of 04/25/2005 08:54:46, Report Created 04/29/2005 12:02:11 PM

: Army Department

Scenario File : J:\RECOMMENDATION DEVELOPMENT\REVIEW FINAL\Completed\Sent to OSD\USA-0167v3 USAR C2

NORTHEAST\USA-0167v3 USAR C2 NORTHEAST-Criterion 5-COBRA\USAR C2 NEOption 04_25.CBR

Option Pkg Name: USAR C2 North East

Base: KELLY SPT CTR,	PA (42624							
RECURRINGCOSTS	2006	2007	2008	2009	2010	2011	Total	Beyond
(\$K)								
O&M		_		_	_	_		_
Sustainment	0	0	0	0	0	0	0	0
Recap	0	0	0	0	0	0	0	0
BOS	0	0	0	0	0	0	0	0
Civ Salary	0	0	0	0	0	0	0	0
TRICARE	0	0	0	0	0	0	0	0
MIL PERSONNEL								
Off Salary	0	0	0	0	0	0	0	0
Enl Salary	0	0	0	0	0	0	0	0
House Allow	0	0	0	0	0	0	0	0
OTHER								
Mission Activ	0	0	0	0	0	0	0	0
Misc Recur	0	0	0	0	0	0	0	0
TOTAL RECUR	0	0	0	0	0	0	0	0
TOTAL COSTS	703	1,077	6,030	0	0	0	7,811	0
ONE-TIME SAVES	2006	2007	2008	2009	2010	2011	Total	
(\$K)								
CONSTRUCTION								
MILCON	0	0	0	0	0	0	0	
O&M								
1-Time Move	0	0	0	0	0	0	0	
MIL PERSONNEL								
Mil Moving	0	0	0	0	0	0	0	
OTHER								
Environmental	0	0	0	0	0	0	0	
1-Time Other	0	0	0	0	0	0	0	
TOTAL ONE-TIME	0	0	0	0	0	0	0	
RECURRINGSAVES	2006	2007	2008	2009	2010	2011	Total	Beyond
(\$K)								
FAM HOUSE OPS	0	0	0	0	0	0	0	0
O&M								
Sustainment	0	0	191	191	191	191	763	224
Recap	644	644	644	644	644	644	3,862	644
BOS	0	0	2,141	2,141	2,141	2,141	8,565	2,141
Civ Salary	0	0	4,522	9,043	9,043	9,043	31,651	9,043
MIL PERSONNEL	-	-	-,	-,	- /	- ,	,	-,
Off Salary	0	0	2,124	4,249	4,249	4,249	14,872	4,249
Enl Salary	0	0	5,768	11,536	11,536	11,536	40,375	11,536
House Allow	0	0	1,204	1,204	1,204	1,204	4,816	1,204
OTHER	Ü	ŭ	1,201	1,201	1,201	2,201	1,010	1,201
Procurement	0	0	0	0	0	0	0	0
Mission Activ	0	0	0	0	0	0	0	0
Misc Recur	0	0	0	0	0	0	0	0
TOTAL RECUR	644	644	16,594	29,008	29,008	29,008	104,905	29,042
TOTAL RECOR	011	OTI	10,394	25,000	20,000	27,000	101,903	20,042
TOTAL SAVINGS	644	644	16,594	29,008	29,008	29,008	104,905	29,042

COBRA REALIGNMENT DETAIL REPORT (COBRA v6.10) - Page 9/45 Data As Of 04/25/2005 08:54:46, Report Created 04/29/2005 12:02:11 PM

: Army Department

Scenario File : J:\RECOMMENDATION DEVELOPMENT\REVIEW FINAL\Completed\Sent to OSD\USA-0167v3 USAR C2

NORTHEAST\USA-0167v3 USAR C2 NORTHEAST-Criterion 5-COBRA\USAR C2 NEOption 04_25.CBR

Option Pkg Name: USAR C2 North East

Base: KELLY SPT CTR	, PA (4262	24)						
ONE-TIME NET	2006	2007	2008	2009	2010	2011	Total	
(\$K)								
CONSTRUCTION								
MILCON	0	0	0	0	0	0	0	
M&O								
Civ Retir/RIF	0	0	3,403	0	0	0	3,403	
Civ Moving	0	0	958	0	0	0	958	
Info Tech	0	0	0	0	0	0	0	
Other	703	527	752	0	0	0	1,983	
MIL PERSONNEL								
Mil Moving	0	0	916	0	0	0	916	
OTHER								
HAP / RSE	0	0	0	0	0	0	0	
Environmental	0	550	0	0	0	0	550	
Misn Contract	0	0	0	0	0	0	0	
1-Time Other	0	0	0	0	0	0	0	
TOTAL ONE-TIME	703	1,077	6,030	0	0	0	7,811	
RECURRING NET	2006	2007	2008	2009	2010	2011	Total	Beyond
(\$K)								
FAM HOUSE OPS	0	0	0	0	0	0	0	0
M&O								
Sustainment	0	0	-191	-191	-191	-191	-763	-224
Recap	-644	-644	-644	-644	-644	-644	-3,862	-644
BOS	0	0	-2,141	-2,141	-2,141	-2,141	-8,565	-2,141
Civ Salary	0	0	-4,522	-9,043	-9,043	-9,043	-31,651	-9,043
TRICARE	0	0	0	0	0	0	0	0
MIL PERSONNEL	_	_						
Mil Salary	0	0	-7,892					•
House Allow	0	0	-1,204	-1,204	-1,204	-1,204	-4,816	-1,204
OTHER	_	_	_		_		_	_
Procurement	0	0	0	0	0	0	0	0
Mission Activ	0	0	0	0	0	0	0	0
Misc Recur	0	0	0	0	0	0	0	0
TOTAL RECUR	-644	-644	-16,594	-29,008	-29,008	-29,008	-104,905	-29,042
TOTAL NET COST	59	434	-10,563	-29,008	-29,008	-29,008	-97,094	-29,042

COBRA REALIGNMENT DETAIL REPORT (COBRA v6.10) - Page 10/45 Data As Of 04/25/2005 08:54:46, Report Created 04/29/2005 12:02:11 PM

: Army Department

Scenario File : J:\RECOMMENDATION DEVELOPMENT\REVIEW FINAL\Completed\Sent to OSD\USA-0167v3 USAR C2

NORTHEAST\USA-0167v3 USAR C2 NORTHEAST-Criterion 5-COBRA\USAR C2 NEOption 04_25.CBR

Option Pkg Name: USAR C2 North East

Base: DIX, NJ (34 ONE-TIME COSTS	2006	2007	2008	2009	2010	2011	Total
(\$K)							
CONSTRUCTION							
MILCON	3,521	39,126	0	0	0	0	42,647
O&M							
CIV SALARY							
Civ RIFs	0	0	0	0	0	0	0
Civ Retire	0	0	0	0	0	0	0
CIV MOVING							
Per Diem	0	0	0	0	0	0	0
POV Miles	0	0	0	0	0	0	0
Home Purch	0	0	0	0	0	0	0
HHG	0	0	0	0	0	0	0
Misc	0	0	0	0	0	0	0
House Hunt	0	0	0	0	0	0	0
PPP	0	0	0	0	0	0	0
RITA	0	0	0	0	0	0	0
FREIGHT							
Packing	0	0	0	0	0	0	0
Freight	0	0	0	0	0	0	0
Vehicles	0	0	0	0	0	0	0
Unemployment	0	0	0	0	0	0	0
OTHER							
Info Tech	0	0	0	0	0	0	0
Prog Manage	0	0	0	0	0	0	0
Supt Contrac	0	0	0	0	0	0	0
Mothball	0	0	22	0	0	0	22
1-Time Move	0	0	0	0	0	0	0
MIL PERSONNEL							
MIL MOVING							
Per Diem	0	0	0	0	0	0	0
POV Miles	0	0	0	0	0	0	0
HHG	0	0	0	0	0	0	0
Misc	0	0	0	0	0	0	0
OTHER							
Elim PCS	0	0	0	0	0	0	0
OTHER							
HAP / RSE	0	0	0	0	0	0	0
Environmental	250	0	0	0	0	0	250
Misn Contract	0	0	0	0	0	0	0
1-Time Other	0	7,551	0	0	0	0	7,551
TOTAL ONE-TIME	3,771	46,677	22	0	0	0	50,470

COBRA REALIGNMENT DETAIL REPORT (COBRA v6.10) - Page 11/45 Data As Of 04/25/2005 08:54:46, Report Created 04/29/2005 12:02:11 PM

: Army Department

Scenario File : J:\RECOMMENDATION DEVELOPMENT\REVIEW FINAL\Completed\Sent to OSD\USA-0167v3 USAR C2

NORTHEAST\USA-0167v3 USAR C2 NORTHEAST-Criterion 5-COBRA\USAR C2 NEOption 04_25.CBR

Option Pkg Name: USAR C2 North East

Base: DIX, NJ (34201)							
RECURRINGCOSTS	2006	2007	2008	2009	2010	2011	Total	Beyond
(\$K)								
O&M	0	666	666	666	666	666	2 221	666
Sustainment	0	666 380	666 380	666 380	666 380	666 380	3,332 1,899	666 380
Recap		0						
BOS	0	0	1,593	1,593	1,593	1,593	6,370	1,593
Civ Salary			4,084	8,094	8,094	8,094	28,368	8,094
TRICARE	0	0	0	0	0	0	0	0
MIL PERSONNEL			1 105	0.040	0.040	0.040		0.040
Off Salary	0	0	1,125	2,249	2,249	2,249	7,873	2,249
Enl Salary	0	0	947	1,895	1,895	1,895	6,633	1,895
House Allow OTHER	0	0	0	0	0	0	0	0
Mission Activ	0	0	0	0	0	0	0	0
Misc Recur	0	0	0	0	0	0	0	0
TOTAL RECUR	0	1,046	8,795	14,878	14,878	14,878	54,476	14,878
TOTAL COSTS	3,771	47,723	8,818	14,878	14,878	14,878	104,947	14,878
10111111 000110	3,,,,	17,723	0,010	11,0.0	11,070	11,0.0	101/01/	11,0.0
ONE-TIME SAVES	2006	2007	2008	2009	2010	2011	Total	
(\$K)								
CONSTRUCTION								
MILCON	0	0	0	0	0	0	0	
O&M								
1-Time Move	0	0	0	0	0	0	0	
MIL PERSONNEL								
Mil Moving	0	0	0	0	0	0	0	
OTHER								
Environmental	0	0	0	0	0	0	0	
1-Time Other	0	0	0	0	0	0	0	
TOTAL ONE-TIME	0	0	0	0	0	0	0	
RECURRINGSAVES	2006	2007	2008	2009	2010	2011	Total	Beyond
(\$K)								
FAM HOUSE OPS	0	0	0	0	0	0	0	0
M&O								
Sustainment	0	0	198	198	198	198	793	198
Recap	0	0	172	172	172	172	690	172
BOS	0	0	0	0	0	0	0	0
Civ Salary	0	0	160	160	160	160	641	160
MIL PERSONNEL								
Off Salary	0	0	0	0	0	0	0	0
Enl Salary	0	0	0	0	0	0	0	0
House Allow	0	0	0	0	0	0	0	0
OTHER								
Procurement	0	0	0	0	0	0	0	0
Mission Activ	0	0	0	0	0	0	0	0
Misc Recur	0	0	0	0	0	0	0	0
TOTAL RECUR	0	0	531	531	531	531	2,123	531
TOTAL SAVINGS	0	0	531	531	531	531	2,123	531

COBRA REALIGNMENT DETAIL REPORT (COBRA v6.10) - Page 12/45 Data As Of 04/25/2005 08:54:46, Report Created 04/29/2005 12:02:12 PM

: Army Department

Scenario File : J:\RECOMMENDATION DEVELOPMENT\REVIEW FINAL\Completed\Sent to OSD\USA-0167v3 USAR C2

NORTHEAST\USA-0167v3 USAR C2 NORTHEAST-Criterion 5-COBRA\USAR C2 NEOption 04_25.CBR

Option Pkg Name: USAR C2 North East

Base: DIX, NJ (3	4201)							
ONE-TIME NET	2006	2007	2008	2009	2010	2011	Total	
(\$K)								
CONSTRUCTION								
MILCON	3,521	39,126	0	0	0	0	42,647	
O&M								
Civ Retir/RIF	0	0	0	0	0	0	0	
Civ Moving	0	0	0	0	0	0	0	
Info Tech	0	0	0	0	0	0	0	
Other	0	0	22	0	0	0	22	
MIL PERSONNEL								
Mil Moving	0	0	0	0	0	0	0	
OTHER								
HAP / RSE	0	0	0	0	0	0	0	
Environmental	250	0	0	0	0	0	250	
Misn Contract	0	0	0	0	0	0	0	
1-Time Other	0	7,551	0	0	0	0	7,551	
TOTAL ONE-TIME	3,771	46,677	22	0	0	0	50,470	
RECURRING NET	2006	2007	2008	2009	2010	2011	Total	Beyond
(\$K)								
FAM HOUSE OPS	0	0	0	0	0	0	0	0
O&M								
Sustainment	0	666	468	468	468	468	2,540	468
Recap	0	380	207	207	207	207	1,210	207
BOS	0	0	1,593	1,593	1,593	1,593	6,370	1,593
Civ Salary	0	0	3,924	7,934	7,934	7,934	27,727	7,934
TRICARE	0	0	0	0	0	0	0	0
MIL PERSONNEL								
Mil Salary	0	0	2,072	4,145	4,145	4,145	14,506	4,145
House Allow	0	0	0	0	0	0	0	0
OTHER								
Procurement	0	0	0	0	0	0	0	0
Mission Activ	0	0	0	0	0	0	0	0
Misc Recur	0	0	0	0	0	0	0	0
TOTAL RECUR	0	1,046	8,265	14,347	14,347	14,347	52,353	14,347
TOTAL NET COST	3,771	47,723	8,287	14,347	14,347	14,347	102,824	14,347

COBRA REALIGNMENT DETAIL REPORT (COBRA v6.10) - Page 13/45 Data As Of 04/25/2005 08:54:46, Report Created 04/29/2005 12:02:12 PM

: Army Department

Scenario File : J:\RECOMMENDATION DEVELOPMENT\REVIEW FINAL\Completed\Sent to OSD\USA-0167v3 USAR C2

NORTHEAST\USA-0167v3 USAR C2 NORTHEAST-Criterion 5-COBRA\USAR C2 NEOption 04_25.CBR

Option Pkg Name: USAR C2 North East

Base: Pitt USARC,		A					
ONE-TIME COSTS	2006	2007	2008	2009	2010	2011	Total
(\$K)							
CONSTRUCTION							
MILCON	0	0	0	0	0	0	0
M&O							
CIV SALARY							
Civ RIFs	0	0	642	0	0	0	642
Civ Retire	0	0	98	0	0	0	98
CIV MOVING							
Per Diem	0	0	188	0	0	0	188
POV Miles	0	0	3	0	0	0	3
Home Purch	0	0	148	0	0	0	148
HHG	0	0	131	0	0	0	131
Misc	0	0	50	0	0	0	50
House Hunt	0	0	120	0	0	0	120
PPP	0	0	355	0	0	0	355
RITA	0	0	142	0	0	0	142
FREIGHT							
Packing	0	0	7	0	0	0	7
Freight	0	0	48	0	0	0	48
Vehicles	0	0	0	0	0	0	0
Unemployment	0	0	49	0	0	0	49
OTHER							
Info Tech	0	0	22	0	0	0	22
Prog Manage	0	0	0	0	0	0	0
Supt Contrac	0	0	0	0	0	0	0
Mothball	0	0	0	0	0	0	0
1-Time Move	0	0	0	0	0	0	0
MIL PERSONNEL							
MIL MOVING							
Per Diem	0	0	7	0	0	0	7
POV Miles	0	0	4	0	0	0	4
HHG	0	0	92	0	0	0	92
Misc	0	0	59	0	0	0	59
OTHER							
Elim PCS	0	0	389	0	0	0	389
OTHER							
HAP / RSE	0	0	0	0	0	0	0
Environmental	0	5	0	0	0	0	5
Misn Contract	0	0	0	0	0	0	0
1-Time Other	0	0	0	0	0	0	0
TOTAL ONE-TIME	0	5	2,555	0	0	0	2,560

COBRA REALIGNMENT DETAIL REPORT (COBRA v6.10) - Page 14/45 Data As Of 04/25/2005 08:54:46, Report Created 04/29/2005 12:02:12 PM

: Army Department

Scenario File : J:\RECOMMENDATION DEVELOPMENT\REVIEW FINAL\Completed\Sent to OSD\USA-0167v3 USAR C2

NORTHEAST\USA-0167v3 USAR C2 NORTHEAST-Criterion 5-COBRA\USAR C2 NEOption 04_25.CBR

Option Pkg Name: USAR C2 North East

Base: Pitt USARC, RECURRINGCOSTS	Corapoli, Pi	A 2007	2008	2009	2010	2011	Total	Beyond
(\$K)								
O&M								
Sustainment	0	0	0	0	0	0	0	0
Recap	0	0	0	0	0	0	0	0
BOS	0	0	0	0	0	0	0	0
Civ Salary	0	0	0	0	0	0	0	0
TRICARE	0	0	0	0	0	0	0	0
MIL PERSONNEL								
Off Salary	0	0	0	0	0	0	0	0
Enl Salary	0	0	0	0	0	0	0	0
House Allow	0	0	0	0	0	0	0	0
OTHER								
Mission Activ	0	0	0	0	0	0	0	0
Misc Recur	0	0	0	0	0	0	0	0
TOTAL RECUR	0	0	0	0	0	0	0	0
TOTAL COSTS	0	5	2,555	0	0	0	2,560	0
ONE-TIME SAVES	2006	2007	2008	2009	2010	2011	Total	
(\$K)								
CONSTRUCTION								
MILCON	0	0	0	0	0	0	0	
M&O								
1-Time Move	0	0	0	0	0	0	0	
MIL PERSONNEL								
Mil Moving	0	0	151	0	0	0	151	
OTHER								
Environmental	0	0	0	0	0	0	0	
1-Time Other	0	0	0	0	0	0	0	
TOTAL ONE-TIME	0	0	151	0	0	0	151	
RECURRINGSAVES	2006	2007	2008	2009	2010	2011	Total	Beyond
(\$K)								
FAM HOUSE OPS	0	0	0	0	0	0	0	0
O&M								
Sustainment	0	0	0	0	0	0	0	0
Recap	0	0	0	0	0	0	0	0
BOS	0	0	0	0	0	0	0	0
Civ Salary	0	0	1,725	3,451	3,451	3,451	12,079	3,451
MIL PERSONNEL								
Off Salary	0	0	1,437	2,874	2,874	2,874	10,060	2,874
Enl Salary	0	0	1,524	3,049	3,049	3,049	10,671	3,049
House Allow	0	0	0	0	0	0	0	0
OTHER								
Procurement	0	0	0	0	0	0	0	0
Mission Activ	0	0	0	0	0	0	0	0
Misc Recur	0	0	0	0	0	0	0	0
TOTAL RECUR	0	0	4,687	9,374	9,374	9,374	32,810	9,374
TOTAL SAVINGS	0	0	4,838	9,374	9,374	9,374	32,961	9,374

COBRA REALIGNMENT DETAIL REPORT (COBRA v6.10) - Page 15/45 Data As Of 04/25/2005 08:54:46, Report Created 04/29/2005 12:02:12 PM

: Army Department

Scenario File : J:\RECOMMENDATION DEVELOPMENT\REVIEW FINAL\Completed\Sent to OSD\USA-0167v3 USAR C2

NORTHEAST\USA-0167v3 USAR C2 NORTHEAST-Criterion 5-COBRA\USAR C2 NEOption 04_25.CBR

Option Pkg Name: USAR C2 North East

Base: Pitt USARC,	Corapoli, PA	A						
ONE-TIME NET	2006	2007	2008	2009	2010	2011	Total	
(\$K)								
CONSTRUCTION								
MILCON	0	0	0	0	0	0	0	
O&M								
Civ Retir/RIF	0	0	740	0	0	0	740	
Civ Moving	0	0	1,193	0	0	0	1,193	
Info Tech	0	0	22	0	0	0	22	
Other	0	0	49	0	0	0	49	
MIL PERSONNEL								
Mil Moving	0	0	400	0	0	0	400	
OTHER								
HAP / RSE	0	0	0	0	0	0	0	
Environmental	0	5	0	0	0	0	5	
Misn Contract	0	0	0	0	0	0	0	
1-Time Other	0	0	0	0	0	0	0	
TOTAL ONE-TIME	0	5	2,403	0	0	0	2,408	
RECURRING NET	2006	2007	2008	2009	2010	2011	Total	Beyond
(\$K)								
FAM HOUSE OPS	0	0	0	0	0	0	0	0
O&M								
Sustainment	0	0	0	0	0	0	0	0
Recap	0	0	0	0	0	0	0	0
BOS	0	0	0	0	0	0	0	0
Civ Salary	0	0	-1,725	-3,451	-3,451	-3,451	-12,079	-3,451
TRICARE	0	0	0	0	0	0	0	0
MIL PERSONNEL								
Mil Salary	0	0	-2,961	-5,923	-5,923	-5,923	-20,731	-5,923
House Allow	0	0	0	0	0	0	0	0
OTHER								
Procurement	0	0	0	0	0	0	0	0
Mission Activ	0	0	0	0	0	0	0	0
Misc Recur	0	0	0	0	0	0	0	0
TOTAL RECUR	0	0	-4,687	-9,374	-9,374	-9,374	-32,810	-9,374
TOTAL NET COST	0	5	-2,284	-9,374	-9,374	-9,374	-30,401	-9,374

COBRA REALIGNMENT DETAIL REPORT (COBRA v6.10) - Page 16/45 Data As Of 04/25/2005 08:54:46, Report Created 04/29/2005 12:02:12 PM

: Army Department

Scenario File : J:\RECOMMENDATION DEVELOPMENT\REVIEW FINAL\Completed\Sent to OSD\USA-0167v3 USAR C2

NORTHEAST\USA-0167v3 USAR C2 NORTHEAST-Criterion 5-COBRA\USAR C2 NEOption 04_25.CBR

Option Pkg Name: USAR C2 North East

Base: Fort Totten	/ Pyle, NY						
ONE-TIME COSTS	2006	2007	2008	2009	2010	2011	Total
(\$K)							
CONSTRUCTION							
MILCON	1,883	20,928	0	0	0	0	22,811
O&M							
CIV SALARY							
Civ RIFs	0	0	1,109	0	0	0	1,109
Civ Retire	0	0	77	0	0	0	77
CIV MOVING							
Per Diem	0	0	73	0	0	0	73
POV Miles	0	0	0	0	0	0	0
Home Purch	0	0	59	0	0	0	59
HHG	0	0	37	0	0	0	37
Misc	0	0	20	0	0	0	20
House Hunt	0	0	44	0	0	0	44
PPP	0	0	390	0	0	0	390
RITA	0	0	55	0	0	0	55
FREIGHT							
Packing	0	0	4	0	0	0	4
Freight	0	0	22	0	0	0	22
Vehicles	0	0	0	0	0	0	0
Unemployment	0	0	80	0	0	0	80
OTHER							
Info Tech	0	0	12	0	0	0	12
Prog Manage	0	0	0	0	0	0	0
Supt Contrac	0	0	0	0	0	0	0
Mothball	0	0	34	0	0	0	34
1-Time Move	0	0	0	0	0	0	0
MIL PERSONNEL							
MIL MOVING							
Per Diem	0	0	1	0	0	0	1
POV Miles	0	0	1	0	0	0	1
HHG	0	0	45	0	0	0	45
Misc	0	0	38	0	0	0	38
OTHER							
Elim PCS	0	0	219	0	0	0	219
OTHER							
HAP / RSE	0	0	0	0	0	0	0
Environmental	250	0	0	0	0	0	250
Misn Contract	0	0	0	0	0	0	0
1-Time Other	0	4,039	0	0	0	0	4,039
TOTAL ONE-TIME	2,133	24,967	2,320	0	0	0	29,420

COBRA REALIGNMENT DETAIL REPORT (COBRA v6.10) - Page 17/45 Data As Of 04/25/2005 08:54:46, Report Created 04/29/2005 12:02:12 PM

: Army Department

Scenario File : J:\RECOMMENDATION DEVELOPMENT\REVIEW FINAL\Completed\Sent to OSD\USA-0167v3 USAR C2

NORTHEAST\USA-0167v3 USAR C2 NORTHEAST-Criterion 5-COBRA\USAR C2 NEOption 04_25.CBR

Option Pkg Name: USAR C2 North East

Base: Fort Totten	/ Darlo MV							
RECURRINGCOSTS	2006	2007	2008	2009	2010	2011	Total	Beyond
(\$K)								
O&M								
Sustainment	0	491	491	491	491	491	2,455	491
Recap	0	203	203	203	203	203	1,016	203
BOS	0	0	0	0	0	0	. 0	0
Civ Salary	0	0	0	0	0	0	0	0
TRICARE	0	0	0	0	0	0	0	0
MIL PERSONNEL								
Off Salary	0	0	0	0	0	0	0	0
Enl Salary	0	0	0	0	0	0	0	0
House Allow	0	0	0	0	0	0	0	0
OTHER								
Mission Activ	0	0	0	0	0	0	0	0
Misc Recur	0	0	0	0	0	0	0	0
TOTAL RECUR	0	694	694	694	694	694	3,471	694
TOTAL COSTS	2,133	25,661	3,014	694	694	694	32,891	694
ONE WINE CALLED	2006	2007	2000	2000	0010	2011	m - t - 1	
ONE-TIME SAVES	2006	2007	2008	2009	2010	2011	Total	
(\$K)								
CONSTRUCTION	0	0	0	0	0	0	0	
MILCON O&M	U	U	U	U	U	U	U	
1-Time Move	0	0	0	0	0	0	0	
	U	U	U	U	U	U	U	
MIL PERSONNEL Mil Moving	0	0	110	0	0	0	110	
OTHER	U	U	110	U	U	U	110	
Environmental	0	0	0	0	0	0	0	
1-Time Other	0	0	0	0	0	0	0	
TOTAL ONE-TIME	0	0	110	0	0	0	110	
TOTAL ONE TIME	O	O	110	O	O	O	110	
RECURRINGSAVES	2006	2007	2008	2009	2010	2011	Total	Beyond
(\$K)								
FAM HOUSE OPS	0	0	0	0	0	0	0	0
O&M								
Sustainment	0	0	430	430	430	430	1,721	430
Recap	0	0	168	168	168	168	673	168
BOS	0	0	0	0	0	0	0	0
Civ Salary	0	0	1,926	3,853	3,853	3,853	13,485	3,853
MIL PERSONNEL								
Off Salary	0	0	687	1,375	1,375	1,375	4,811	1,375
Enl Salary	0	0	1,071	2,142	2,142	2,142	7,498	2,142
House Allow	0	0	0	0	0	0	0	0
OTHER								
Procurement	0	0	0	0	0	0	0	0
Mission Activ	0	0	0	0	0	0	0	0
Misc Recur	0	0	0	0	0	0	0	0
TOTAL RECUR	0	0	4,283	7,968	7,968	7,968	28,189	7,968
TOTAL SAVINGS	0	0	4,393	7,968	7,968	7,968	28,299	7,968

COBRA REALIGNMENT DETAIL REPORT (COBRA v6.10) - Page 18/45 Data As Of 04/25/2005 08:54:46, Report Created 04/29/2005 12:02:12 PM

: Army Department

Scenario File : J:\RECOMMENDATION DEVELOPMENT\REVIEW FINAL\Completed\Sent to OSD\USA-0167v3 USAR C2

NORTHEAST\USA-0167v3 USAR C2 NORTHEAST-Criterion 5-COBRA\USAR C2 NEOption 04_25.CBR

Option Pkg Name: USAR C2 North East

Base: Fort Totten								
ONE-TIME NET	2006	2007	2008	2009	2010	2011	Total	
(\$K) CONSTRUCTION								
MILCON	1,883	20,928	0	0	0	0	22,811	
O&M	1,003	20,520	· ·	· ·	· ·	· ·	22,011	
Civ Retir/RIF	0	0	1,186	0	0	0	1,186	
Civ Moving	0	0	704	0	0	0	704	
Info Tech	0	0	12	0	0	0	12	
Other	0	0	114	0	0	0	114	
MIL PERSONNEL								
Mil Moving	0	0	194	0	0	0	194	
OTHER								
HAP / RSE	0	0	0	0	0	0	0	
Environmental	250	0	0	0	0	0	250	
Misn Contract	0	0	0	0	0	0	0	
1-Time Other	0	4,039	0	0	0	0	4,039	
TOTAL ONE-TIME	2,133	24,967	2,210	0	0	0	29,310	
RECURRING NET	2006	2007	2008	2009	2010	2011	Total	Beyond
(\$K)								
FAM HOUSE OPS	0	0	0	0	0	0	0	0
M&O								
Sustainment	0	491	61	61	61	61	734	61
Recap	0	203	35	35	35	35	343	35
BOS	0	0	0	0	0	0	0	0
Civ Salary	0	0	-1,926	-3,853	-3,853	-3,853	-13,485	-3,853
TRICARE	0	0	0	0	0	0	0	0
MIL PERSONNEL								
Mil Salary	0	0	-1,758	-3,517	-3,517	-3,517	-12,310	-3,517
House Allow	0	0	0	0	0	0	0	0
OTHER								
Procurement	0	0	0	0	0	0	0	0
Mission Activ	0	0	0	0	0	0	0	0
Misc Recur	0	0	0	0	0	0	0	0
TOTAL RECUR	0	694	-3,589	-7,274	-7,274	-7,274	-24,718	-7,274
TOTAL NET COST	2,133	25,661	-1,379	-7,274	-7,274	-7,274	4,592	-7,274

COBRA REALIGNMENT DETAIL REPORT (COBRA v6.10) - Page 19/45 Data As Of 04/25/2005 08:54:46, Report Created 04/29/2005 12:02:12 PM

: Army Department

Scenario File : J:\RECOMMENDATION DEVELOPMENT\REVIEW FINAL\Completed\Sent to OSD\USA-0167v3 USAR C2

NORTHEAST\USA-0167v3 USAR C2 NORTHEAST-Criterion 5-COBRA\USAR C2 NEOption 04_25.CBR

Option Pkg Name: USAR C2 North East

Base: Kilmer USARC,			0000	0000	0010	0011	m . 1
ONE-TIME COSTS	2006	2007	2008	2009	2010	2011	Total
(\$K)							
CONSTRUCTION	0	0	0	0		0	
MILCON	0	0	0	0	0	0	0
O&M							
CIV SALARY	0	0	0	0		0	
Civ RIFs	0	0	0	0	0	0	0
Civ Retire	0	0	0	0	0	0	0
CIV MOVING	_	_	_	_	_		_
Per Diem	0	0	0	0	0	0	0
POV Miles	0	0	0	0	0	0	0
Home Purch	0	0	0	0	0	0	0
HHG	0	0	0	0	0	0	0
Misc	0	0	0	0	0	0	0
House Hunt	0	0	0	0	0	0	0
PPP	0	0	0	0	0	0	0
RITA	0	0	0	0	0	0	0
FREIGHT							
Packing	0	0	0	0	0	0	0
Freight	0	0	0	0	0	0	0
Vehicles	0	0	0	0	0	0	0
Unemployment	0	0	0	0	0	0	0
OTHER							
Info Tech	0	0	0	0	0	0	0
Prog Manage	0	0	0	0	0	0	0
Supt Contrac	0	0	0	0	0	0	0
Mothball	0	0	17	0	0	0	17
1-Time Move	0	0	0	0	0	0	0
MIL PERSONNEL							
MIL MOVING							
Per Diem	0	0	0	0	0	0	0
POV Miles	0	0	0	0	0	0	0
HHG	0	0	0	0	0	0	0
Misc	0	0	0	0	0	0	0
OTHER							
Elim PCS	0	0	0	0	0	0	0
OTHER							
HAP / RSE	0	0	0	0	0	0	0
Environmental	0	20	0	0	0	0	20
Misn Contract	0	0	0	0	0	0	0
1-Time Other	0	0	0	0	0	0	0
TOTAL ONE-TIME	0	20	17	0	0	0	37

COBRA REALIGNMENT DETAIL REPORT (COBRA v6.10) - Page 20/45 Data As Of 04/25/2005 08:54:46, Report Created 04/29/2005 12:02:12 PM

: Army Department

Scenario File : J:\RECOMMENDATION DEVELOPMENT\REVIEW FINAL\Completed\Sent to OSD\USA-0167v3 USAR C2

NORTHEAST\USA-0167v3 USAR C2 NORTHEAST-Criterion 5-COBRA\USAR C2 NEOption 04_25.CBR

Option Pkg Name: USAR C2 North East

Base: Kilmer USARC, RECURRINGCOSTS	, Edison, N	J 2007	2008	2009	2010	2011	Total	Dorrond
(\$K)	2006	2007	2006	2009	2010	2011	Total	Beyond
O&M								
Sustainment	0	0	0	0	0	0	0	0
Recap	0	0	0	0	0	0	0	0
BOS	0	0	0	0	0	0	0	0
Civ Salary	0	0	0	0	0	0	0	0
TRICARE	0	0	0	0	0	0	0	0
MIL PERSONNEL	U	O	O	O	O	O	U	O
Off Salary	0	0	0	0	0	0	0	0
Enl Salary	0	0	0	0	0	0	0	0
House Allow	0	0	0	0	0	0	0	0
OTHER	O	O	O	O	O	O	O	O
Mission Activ	0	0	0	0	0	0	0	0
Misc Recur	0	0	0	0	0	0	0	0
TOTAL RECUR	0	0	0	0	0	0	0	0
TOTAL RECOR	U	O	O	O	O	O	O	O
TOTAL COSTS	0	20	17	0	0	0	37	0
ONE-TIME SAVES	2006	2007	2008	2009	2010	2011	Total	
	2000	2007	2006	2009	2010	2011	10ta1	
(\$K) CONSTRUCTION								
MILCON	0	0	0	0	0	0	0	
O&M	U	U	U	U	U	U	U	
1-Time Move	0	0	0	0	0	0	0	
	U	U	U	U	U	U	U	
MIL PERSONNEL	0	0	0	0	0	0	0	
Mil Moving OTHER	U	U	U	U	U	U	U	
	0	0	0	0	0	0	0	
Environmental 1-Time Other	0	0	0	0	0	0	0	
TOTAL ONE-TIME	0	0	0	0	0	0	0	
TOTAL ONE-TIME	U	U	U	U	U	U	U	
RECURRINGSAVES	2006	2007	2008	2009	2010	2011	Total	Beyond
(\$K)								
FAM HOUSE OPS	0	0	0	0	0	0	0	0
O&M								
Sustainment	0	0	392	392	392	392	1,567	461
Recap	180	180	180	180	180	180	1,079	180
BOS	0	0	0	0	0	0	0	0
Civ Salary	0	0	0	0	0	0	0	0
MIL PERSONNEL								
Off Salary	0	0	0	0	0	0	0	0
Enl Salary	0	0	0	0	0	0	0	0
House Allow	0	0	0	0	0	0	0	0
OTHER	-	-	-	-	-	-	-	_
Procurement	0	0	0	0	0	0	0	0
Mission Activ	0	0	0	0	0	0	0	0
Misc Recur	0	0	0	0	0	0	0	0
TOTAL RECUR	180	180	572	572	572	572	2,647	641
TOTAL SAVINGS	180	180	572	572	572	572	2,647	641

COBRA REALIGNMENT DETAIL REPORT (COBRA v6.10) - Page 21/45 Data As Of 04/25/2005 08:54:46, Report Created 04/29/2005 12:02:13 PM

: Army Department

Scenario File : J:\RECOMMENDATION DEVELOPMENT\REVIEW FINAL\Completed\Sent to OSD\USA-0167v3 USAR C2

NORTHEAST\USA-0167v3 USAR C2 NORTHEAST-Criterion 5-COBRA\USAR C2 NEOption 04_25.CBR

Option Pkg Name: USAR C2 North East

ONE-TIME NET	2006	2007	2008	2009	2010	2011	Total	
(\$K)								
CONSTRUCTION								
MILCON	0	0	0	0	0	0	0	
O&M								
Civ Retir/RIF	0	0	0	0	0	0	0	
Civ Moving	0	0	0	0	0	0	0	
Info Tech	0	0	0	0	0	0	0	
Other	0	0	17	0	0	0	17	
MIL PERSONNEL								
Mil Moving	0	0	0	0	0	0	0	
OTHER								
HAP / RSE	0	0	0	0	0	0	0	
Environmental	0	20	0	0	0	0	20	
Misn Contract	0	0	0	0	0	0	0	
1-Time Other	0	0	0	0	0	0	0	
TOTAL ONE-TIME	0	20	17	0	0	0	37	
RECURRING NET	2006	2007	2008	2009	2010	2011	Total	Beyond
(\$K)								
FAM HOUSE OPS	0	0	0	0	0	0	0	0
O&M								
Sustainment	0	0	-392	-392	-392	-392	-1,567	-461
Recap	-180	-180	-180	-180	-180	-180	-1,079	-180
BOS	0	0	0	0	0	0	0	0
Civ Salary	0	0	0	0	0	0	0	0
TRICARE	0	0	0	0	0	0	0	0
MIL PERSONNEL								
Mil Salary	0	0	0	0	0	0	0	0
House Allow	0	0	0	0	0	0	0	0
OTHER								
Procurement	0	0	0	0	0	0	0	0
Mission Activ	0	0	0	0	0	0	0	0
Misc Recur	0	0	0	0	0	0	0	0
TOTAL RECUR	-180	-180	-572	-572	-572	-572	-2,647	-641
TOTAL NET COST	-180	-160	-554	-572	-572	-572	-2,609	-641

COBRA REALIGNMENT DETAIL REPORT (COBRA v6.10) - Page 22/45 Data As Of 04/25/2005 08:54:46, Report Created 04/29/2005 12:02:13 PM

: Army Department

Scenario File : J:\RECOMMENDATION DEVELOPMENT\REVIEW FINAL\Completed\Sent to OSD\USA-0167v3 USAR C2

NORTHEAST\USA-0167v3 USAR C2 NORTHEAST-Criterion 5-COBRA\USAR C2 NEOption 04_25.CBR

Option Pkg Name: USAR C2 North East

Base: Carpenter U	SARC, NY						
ONE-TIME COSTS	2006	2007	2008	2009	2010	2011	Total
(\$K)							
CONSTRUCTION							
MILCON	0	0	0	0	0	0	0
O&M							
CIV SALARY							
Civ RIFs	0	0	61	0	0	0	61
Civ Retire	0	0	0	0	0	0	0
CIV MOVING							
Per Diem	0	0	0	0	0	0	0
POV Miles	0	0	0	0	0	0	0
Home Purch	0	0	0	0	0	0	0
HHG	0	0	0	0	0	0	0
Misc	0	0	0	0	0	0	0
House Hunt	0	0	0	0	0	0	0
PPP	0	0	0	0	0	0	0
RITA	0	0	0	0	0	0	0
FREIGHT							
Packing	0	0	0	0	0	0	0
Freight	0	0	0	0	0	0	0
Vehicles	0	0	0	0	0	0	0
Unemployment	0	0	4	0	0	0	4
OTHER							
Info Tech	0	0	0	0	0	0	0
Prog Manage	0	0	0	0	0	0	0
Supt Contrac	0	0	0	0	0	0	0
Mothball	0	0	2	0	0	0	2
1-Time Move	0	0	0	0	0	0	0
MIL PERSONNEL							
MIL MOVING							
Per Diem	0	0	0	0	0	0	0
POV Miles	0	0	0	0	0	0	0
HHG	0	0	0	0	0	0	0
Misc	0	0	0	0	0	0	0
OTHER							
Elim PCS	0	0	51	0	0	0	51
OTHER							
HAP / RSE	0	0	0	0	0	0	0
Environmental	0	8	0	0	0	0	8
Misn Contract	0	0	0	0	0	0	0
1-Time Other	0	0	0	0	0	0	0
TOTAL ONE-TIME	0	8	120	0	0	0	128
	-	-	-	-	-	-	-

COBRA REALIGNMENT DETAIL REPORT (COBRA v6.10) - Page 23/45 Data As Of 04/25/2005 08:54:46, Report Created 04/29/2005 12:02:13 PM

: Army Department

Scenario File : J:\RECOMMENDATION DEVELOPMENT\REVIEW FINAL\Completed\Sent to OSD\USA-0167v3 USAR C2

NORTHEAST\USA-0167v3 USAR C2 NORTHEAST-Criterion 5-COBRA\USAR C2 NEOption 04_25.CBR

Option Pkg Name: USAR C2 North East

Base: Carpenter	IISARC. NY							
RECURRINGCOSTS	2006	2007	2008	2009	2010	2011	Total	Beyond
(\$K)								
O&M		•	•	•	•		•	
Sustainment	0	0	0	0	0	0	0	0
Recap	0	0	0	0	0	0	0	0
BOS	0	0	0	0	0	0	0	0
Civ Salary	0	0	0	0	0	0	0	0
TRICARE	0	0	0	0	0	0	0	0
MIL PERSONNEL	•		•	•	•		•	
Off Salary	0	0	0	0	0	0	0	0
Enl Salary	0	0	0	0	0	0	0	0
House Allow OTHER	0	0	0	0	0	0	0	0
Mission Activ	0	0	0	0	0	0	0	0
Misc Recur	0	0	0	0	0	0	0	0
TOTAL RECUR	0	0	0	0	0	0	0	0
TOTAL COSTS	0	8	120	0	0	0	128	0
ONE-TIME SAVES	2006	2007	2008	2009	2010	2011	Total	
(\$K)								
CONSTRUCTION								
MILCON	0	0	0	0	0	0	0	
M&O								
1-Time Move	0	0	0	0	0	0	0	
MIL PERSONNEL								
Mil Moving	0	0	0	0	0	0	0	
OTHER								
Environmental	0	0	0	0	0	0	0	
1-Time Other	0	0	0	0	0	0	0	
TOTAL ONE-TIME	0	0	0	0	0	0	0	
RECURRINGSAVES	2006	2007	2008	2009	2010	2011	Total	Beyond
(\$K)								
FAM HOUSE OPS	0	0	0	0	0	0	0	0
M&O								
Sustainment	0	0	53	53	53	53	212	62
Recap	24	24	24	24	24	24	146	24
BOS	0	0	0	0	0	0	0	0
Civ Salary	0	0	36	71	71	71	250	71
MIL PERSONNEL								
Off Salary	0	0	187	375	375	375	1,312	375
Enl Salary	0	0	206	412	412	412	1,442	412
House Allow	0	0	0	0	0	0	0	0
OTHER								
Procurement	0	0	0	0	0	0	0	0
Mission Activ	0	0	0	0	0	0	0	0
Misc Recur	0	0	0	0	0	0	0	0
TOTAL RECUR	24	24	506	936	936	936	3,362	945
TOTAL SAVINGS	24	24	506	936	936	936	3,362	945

COBRA REALIGNMENT DETAIL REPORT (COBRA v6.10) - Page 24/45 Data As Of 04/25/2005 08:54:46, Report Created 04/29/2005 12:02:13 PM

: Army Department

Scenario File : J:\RECOMMENDATION DEVELOPMENT\REVIEW FINAL\Completed\Sent to OSD\USA-0167v3 USAR C2

NORTHEAST\USA-0167v3 USAR C2 NORTHEAST-Criterion 5-COBRA\USAR C2 NEOption 04_25.CBR

Option Pkg Name: USAR C2 North East

Base: Carpenter US	SARC, NY							
ONE-TIME NET	2006	2007	2008	2009	2010	2011	Total	
(\$K)								
CONSTRUCTION								
MILCON	0	0	0	0	0	0	0	
O&M								
Civ Retir/RIF	0	0	61	0	0	0	61	
Civ Moving	0	0	0	0	0	0	0	
Info Tech	0	0	0	0	0	0	0	
Other	0	0	7	0	0	0	7	
MIL PERSONNEL								
Mil Moving	0	0	51	0	0	0	51	
OTHER								
HAP / RSE	0	0	0	0	0	0	0	
Environmental	0	8	0	0	0	0	8	
Misn Contract	0	0	0	0	0	0	0	
1-Time Other	0	0	0	0	0	0	0	
TOTAL ONE-TIME	0	8	120	0	0	0	128	
RECURRING NET	2006	2007	2008	2009	2010	2011	Total	Beyond
(\$K)								
FAM HOUSE OPS	0	0	0	0	0	0	0	0
O&M								
Sustainment	0	0	-53	-53	-53	-53	-212	-62
Recap	-24	-24	-24	-24	-24	-24	-146	-24
BOS	0	0	0	0	0	0	0	0
Civ Salary	0	0	-36	-71	-71	-71	-250	-71
TRICARE	0	0	0	0	0	0	0	0
MIL PERSONNEL								
Mil Salary	0	0	-393	-787	-787	-787	-2,754	-787
House Allow	0	0	0	0	0	0	0	0
OTHER								
Procurement	0	0	0	0	0	0	0	0
Mission Activ	0	0	0	0	0	0	0	0
Misc Recur	0	0	0	0	0	0	0	0
TOTAL RECUR	-24	-24	-506	-936	-936	-936	-3,362	-945
TOTAL NET COST	-24	-16	-386	-936	-936	-936	-3,234	-945

COBRA REALIGNMENT DETAIL REPORT (COBRA v6.10) - Page 25/45 Data As Of 04/25/2005 08:54:46, Report Created 04/29/2005 12:02:13 PM

: Army Department

Scenario File : J:\RECOMMENDATION DEVELOPMENT\REVIEW FINAL\Completed\Sent to OSD\USA-0167v3 USAR C2

NORTHEAST\USA-0167v3 USAR C2 NORTHEAST-Criterion 5-COBRA\USAR C2 NEOption 04_25.CBR

Option Pkg Name: USAR C2 North East

Base: FT Sheridan	ı, IL						
ONE-TIME COSTS	2006	2007	2008	2009	2010	2011	Total
(\$K)							
CONSTRUCTION							
MILCON	0	0	0	0	0	0	0
O&M							
CIV SALARY							
Civ RIFs	0	0	62	0	0	0	62
Civ Retire	0	0	13	0	0	0	13
CIV MOVING							
Per Diem	0	0	51	0	0	0	51
POV Miles	0	0	2	0	0	0	2
Home Purch	0	0	38	0	0	0	38
HHG	0	0	53	0	0	0	53
Misc	0	0	13	0	0	0	13
House Hunt	0	0	36	0	0	0	36
PPP	0	0	0	0	0	0	0
RITA	0	0	39	0	0	0	39
FREIGHT							
Packing	0	0	2	0	0	0	2
Freight	0	0	14	0	0	0	14
Vehicles	0	0	0	0	0	0	0
Unemployment	0	0	4	0	0	0	4
OTHER							
Info Tech	0	0	6	0	0	0	6
Prog Manage	0	0	0	0	0	0	0
Supt Contrac	0	0	0	0	0	0	0
Mothball	0	0	0	0	0	0	0
1-Time Move	0	0	0	0	0	0	0
MIL PERSONNEL							
MIL MOVING							
Per Diem	0	0	5	0	0	0	5
POV Miles	0	0	3	0	0	0	3
HHG	0	0	43	0	0	0	43
Misc	0	0	17	0	0	0	17
OTHER							
Elim PCS	0	0	0	0	0	0	0
OTHER							
HAP / RSE	0	0	0	0	0	0	0
Environmental	0	0	0	0	0	0	0
Misn Contract	0	0	0	0	0	0	0
1-Time Other	0	0	0	0	0	0	0
TOTAL ONE-TIME	0	0	402	0	0	0	402

COBRA REALIGNMENT DETAIL REPORT (COBRA v6.10) - Page 26/45 Data As Of 04/25/2005 08:54:46, Report Created 04/29/2005 12:02:13 PM

: Army Department

Scenario File : J:\RECOMMENDATION DEVELOPMENT\REVIEW FINAL\Completed\Sent to OSD\USA-0167v3 USAR C2

NORTHEAST\USA-0167v3 USAR C2 NORTHEAST-Criterion 5-COBRA\USAR C2 NEOption 04_25.CBR

Option Pkg Name: USAR C2 North East

Base: FT Sheridan,								
RECURRINGCOSTS	2006	2007	2008	2009	2010	2011	Total	Beyond
(\$K) O&M								
Sustainment	0	0	0	0	0	0	0	0
Recap	0	0	0	0	0	0	0	0
BOS	0	0	0	0	0	0	0	0
Civ Salary	0	0	0	0	0	0	0	0
TRICARE	0	0	0	0	0	0	0	0
MIL PERSONNEL								
Off Salary	0	0	0	0	0	0	0	0
Enl Salary	0	0	0	0	0	0	0	0
House Allow	0	0	0	0	0	0	0	0
OTHER								
Mission Activ	0	0	0	0	0	0	0	0
Misc Recur	0	0	0	0	0	0	0	0
TOTAL RECUR	0	0	0	0	0	0	0	0
TOTAL COSTS	0	0	402	0	0	0	402	0
ONE-TIME SAVES	2006	2007	2008	2009	2010	2011	Total	
(\$K)								
CONSTRUCTION								
MILCON	0	0	0	0	0	0	0	
M&O								
1-Time Move	0	0	0	0	0	0	0	
MIL PERSONNEL								
Mil Moving	0	0	48	0	0	0	48	
OTHER								
Environmental	0	0	0	0	0	0	0	
1-Time Other	0	0	0	0	0	0	0	
TOTAL ONE-TIME	0	0	48	0	0	0	48	
RECURRINGSAVES	2006	2007	2008	2009	2010	2011	Total	Beyond
(\$K)								
FAM HOUSE OPS O&M	0	0	0	0	0	0	0	0
Sustainment	0	0	0	0	0	0	0	0
Recap	0	0	0	0	0	0	0	0
BOS	0	0	0	0	0	0	0	0
Civ Salary	0	0	0	0	0	0	0	0
MIL PERSONNEL								
Off Salary	0	0	0	0	0	0	0	0
Enl Salary	0	0	0	0	0	0	0	0
House Allow	0	0	0	0	0	0	0	0
OTHER								
Procurement	0	0	0	0	0	0	0	0
Mission Activ	0	0	0	0	0	0	0	0
Misc Recur	0	0	0	0	0	0	0	0
TOTAL RECUR	0	0	0	0	0	0	0	0
TOTAL SAVINGS	0	0	48	0	0	0	48	0

COBRA REALIGNMENT DETAIL REPORT (COBRA v6.10) - Page 27/45 Data As Of 04/25/2005 08:54:46, Report Created 04/29/2005 12:02:13 PM

: Army Department

Scenario File : J:\RECOMMENDATION DEVELOPMENT\REVIEW FINAL\Completed\Sent to OSD\USA-0167v3 USAR C2

NORTHEAST\USA-0167v3 USAR C2 NORTHEAST-Criterion 5-COBRA\USAR C2 NEOption 04_25.CBR

Option Pkg Name: USAR C2 North East

Base: FT Sheridan	, IL							
ONE-TIME NET	2006	2007	2008	2009	2010	2011	Total	
(\$K)								
CONSTRUCTION								
MILCON	0	0	0	0	0	0	0	
O&M								
Civ Retir/RIF	0	0	75	0	0	0	75	
Civ Moving	0	0	249	0	0	0	249	
Info Tech	0	0	6	0	0	0	6	
Other	0	0	4	0	0	0	4	
MIL PERSONNEL								
Mil Moving	0	0	20	0	0	0	20	
OTHER								
HAP / RSE	0	0	0	0	0	0	0	
Environmental	0	0	0	0	0	0	0	
Misn Contract	0	0	0	0	0	0	0	
1-Time Other	0	0	0	0	0	0	0	
TOTAL ONE-TIME	0	0	354	0	0	0	354	
RECURRING NET	2006	2007	2008	2009	2010	2011	Total	Beyond
(\$K)								
FAM HOUSE OPS	0	0	0	0	0	0	0	0
M&O								
Sustainment	0	0	0	0	0	0	0	0
Recap	0	0	0	0	0	0	0	0
Recap BOS	-		-		-	-	-	-
Recap BOS Civ Salary	0 0 0	0 0 0	0 0 0	0 0 0	0 0 0	0 0 0	0 0	0 0
Recap BOS Civ Salary TRICARE	0	0	0	0	0	0	0	0
Recap BOS Civ Salary TRICARE MIL PERSONNEL	0 0 0	0 0 0	0 0 0	0 0 0	0 0 0	0 0 0 0	0 0 0	0 0 0
Recap BOS Civ Salary TRICARE MIL PERSONNEL Mil Salary	0 0 0 0	0 0 0 0 0	0 0 0 0	0 0 0 0	0 0 0 0	0 0 0 0	0 0 0 0	0 0 0 0
Recap BOS Civ Salary TRICARE MIL PERSONNEL Mil Salary House Allow	0 0 0	0 0 0	0 0 0	0 0 0	0 0 0	0 0 0 0	0 0 0	0 0 0
Recap BOS Civ Salary TRICARE MIL PERSONNEL Mil Salary House Allow OTHER	0 0 0 0 0	0 0 0 0 0	0 0 0 0	0 0 0 0 0	0 0 0 0 0	0 0 0 0 0 0	0 0 0 0	0 0 0 0 0
Recap BOS Civ Salary TRICARE MIL PERSONNEL Mil Salary House Allow OTHER Procurement	0 0 0 0 0	0 0 0 0 0	0 0 0 0 0	0 0 0 0 0	0 0 0 0 0	0 0 0 0 0	0 0 0 0 0	0 0 0 0 0 0
Recap BOS Civ Salary TRICARE MIL PERSONNEL Mil Salary House Allow OTHER Procurement Mission Activ	0 0 0 0 0	0 0 0 0 0	0 0 0 0	0 0 0 0 0	0 0 0 0 0	0 0 0 0 0 0	0 0 0 0	0 0 0 0 0 0 0 0
Recap BOS Civ Salary TRICARE MIL PERSONNEL Mil Salary House Allow OTHER Procurement Mission Activ Misc Recur	0 0 0 0 0	0 0 0 0 0	0 0 0 0 0	0 0 0 0 0	0 0 0 0 0	0 0 0 0 0	0 0 0 0 0 0 0 0 0 0 0 0 0 0 0 0 0 0 0 0	0 0 0 0 0 0 0 0 0 0 0 0 0 0 0 0 0 0 0 0
Recap BOS Civ Salary TRICARE MIL PERSONNEL Mil Salary House Allow OTHER Procurement Mission Activ	0 0 0 0 0	0 0 0 0 0	0 0 0 0 0	0 0 0 0 0	0 0 0 0 0	0 0 0 0 0	0 0 0 0 0	0 0 0 0 0 0 0 0 0

COBRA REALIGNMENT DETAIL REPORT (COBRA v6.10) - Page 28/45 Data As Of 04/25/2005 08:54:46, Report Created 04/29/2005 12:02:13 PM

: Army Department

Scenario File : J:\RECOMMENDATION DEVELOPMENT\REVIEW FINAL\Completed\Sent to OSD\USA-0167v3 USAR C2

NORTHEAST\USA-0167v3 USAR C2 NORTHEAST-Criterion 5-COBRA\USAR C2 NEOption 04_25.CBR

Option Pkg Name: USAR C2 North East

	ARC, Jama, N						
ONE-TIME COSTS	2006	2007	2008	2009	2010	2011	Total
(\$K)							
CONSTRUCTION							
MILCON	0	0	0	0	0	0	0
O&M							
CIV SALARY							
Civ RIFs	0	0	0	0	0	0	0
Civ Retire	0	0	0	0	0	0	0
CIV MOVING							
Per Diem	0	0	0	0	0	0	0
POV Miles	0	0	0	0	0	0	0
Home Purch	0	0	0	0	0	0	0
HHG	0	0	0	0	0	0	0
Misc	0	0	0	0	0	0	0
House Hunt	0	0	0	0	0	0	0
PPP	0	0	0	0	0	0	0
RITA	0	0	0	0	0	0	0
FREIGHT							
Packing	0	0	0	0	0	0	0
Freight	0	0	0	0	0	0	0
Vehicles	0	0	0	0	0	0	0
Unemployment	0	0	0	0	0	0	0
OTHER							
Info Tech	0	0	0	0	0	0	0
Prog Manage	0	0	0	0	0	0	0
Supt Contrac	0	0	0	0	0	0	0
Mothball	0	0	7	0	0	0	7
1-Time Move	0	0	0	0	0	0	0
MIL PERSONNEL							
MIL MOVING							
Per Diem	0	0	0	0	0	0	0
POV Miles	0	0	0	0	0	0	0
HHG	0	0	0	0	0	0	0
Misc	0	0	0	0	0	0	0
OTHER							
Elim PCS	0	0	0	0	0	0	0
OTHER							
HAP / RSE	0	0	0	0	0	0	0
Environmental	0	8	0	0	0	0	8
Misn Contract	0	0	0	0	0	0	0
1-Time Other	0	0	0	0	0	0	0
TOTAL ONE-TIME	0	8	7	0	0	0	15
	· ·	ŭ	•	ŭ	ŭ	ŭ	-3

COBRA REALIGNMENT DETAIL REPORT (COBRA v6.10) - Page 29/45 Data As Of 04/25/2005 08:54:46, Report Created 04/29/2005 12:02:13 PM

: Army Department

Scenario File : J:\RECOMMENDATION DEVELOPMENT\REVIEW FINAL\Completed\Sent to OSD\USA-0167v3 USAR C2

NORTHEAST\USA-0167v3 USAR C2 NORTHEAST-Criterion 5-COBRA\USAR C2 NEOption 04_25.CBR

Option Pkg Name: USAR C2 North East

Base: McDonald	USARC, Jama, NY	7						
RECURRINGCOSTS	2006	2007	2008	2009	2010	2011	Total	Beyond
(\$K)								
O&M				•	•		•	
Sustainment	0	0	0	0	0	0	0	0
Recap	0	0	0	0	0	0	0	0
BOS	0	0	0	0	0	0	0	0
Civ Salary	0	0	0	0	0	0	0	0
TRICARE	0	0	0	0	0	0	0	0
MIL PERSONNEL								
Off Salary	0	0	0	0	0	0	0	0
Enl Salary	0	0	0	0	0	0	0	0
House Allow OTHER	0	0	0	0	0	0	0	0
Mission Activ	0	0	0	0	0	0	0	0
Misc Recur	0	0	0	0	0	0	0	0
TOTAL RECUR	0	0	0	0	0	0	0	0
TOTAL COSTS	0	8	7	0	0	0	15	0
ONE-TIME SAVES	2006	2007	2008	2009	2010	2011	Total	
(\$K)								
CONSTRUCTION								
MILCON	0	0	0	0	0	0	0	
M&O								
1-Time Move	0	0	0	0	0	0	0	
MIL PERSONNEL								
Mil Moving	0	0	0	0	0	0	0	
OTHER								
Environmental	0	0	0	0	0	0	0	
1-Time Other	0	0	0	0	0	0	0	
TOTAL ONE-TIME	0	0	0	0	0	0	0	
	·	-	-	-	-	-	-	
RECURRINGSAVES	2006	2007	2008	2009	2010	2011	Total	Beyond
(\$K)								
FAM HOUSE OPS	0	0	0	0	0	0	0	0
O&M								
Sustainment	0	0	201	201	201	201	802	236
Recap	92	92	92	92	92	92	553	92
BOS	0	0	0	0	0	0	0	0
Civ Salary	0	0	0	0	0	0	0	0
MIL PERSONNEL								
Off Salary	0	0	0	0	0	0	0	0
Enl Salary	0	0	0	0	0	0	0	0
House Allow	0	0	0	0	0	0	0	0
OTHER	ŭ	Ü	Ü	ŭ	ŭ	ŭ	ŭ	3
Procurement	0	0	0	0	0	0	0	0
Mission Activ	0	0	0	0	0	0	0	0
Misc Recur	0	0	0	0	0	0	0	0
TOTAL RECUR	92	92	293	293	293	293	1,355	328
				220		2,5	2,000	210
TOTAL SAVINGS	92	92	293	293	293	293	1,355	328

COBRA REALIGNMENT DETAIL REPORT (COBRA v6.10) - Page 30/45 Data As Of 04/25/2005 08:54:46, Report Created 04/29/2005 12:02:13 PM

: Army Department

Scenario File : J:\RECOMMENDATION DEVELOPMENT\REVIEW FINAL\Completed\Sent to OSD\USA-0167v3 USAR C2

NORTHEAST\USA-0167v3 USAR C2 NORTHEAST-Criterion 5-COBRA\USAR C2 NEOption 04_25.CBR

Option Pkg Name: USAR C2 North East

Base: McDonald U	SARC, Jama, N	Y						
ONE-TIME NET	2006	2007	2008	2009	2010	2011	Total	
(\$K)								
CONSTRUCTION								
MILCON	0	0	0	0	0	0	0	
O&M								
Civ Retir/RIF	0	0	0	0	0	0	0	
Civ Moving	0	0	0	0	0	0	0	
Info Tech	0	0	0	0	0	0	0	
Other	0	0	7	0	0	0	7	
MIL PERSONNEL								
Mil Moving	0	0	0	0	0	0	0	
OTHER								
HAP / RSE	0	0	0	0	0	0	0	
Environmental	0	8	0	0	0	0	8	
Misn Contract	0	0	0	0	0	0	0	
1-Time Other	0	0	0	0	0	0	0	
TOTAL ONE-TIME	0	8	7	0	0	0	15	
RECURRING NET	2006	2007	2008	2009	2010	2011	Total	Beyond
(\$K)								
FAM HOUSE OPS	0	0	0	0	0	0	0	0
M&O								
Sustainment	0	0	-201	-201	-201	-201	-802	-236
Recap	-92	-92	-92	-92	-92	-92	-553	-92
BOS	0	0	0	0	0	0	0	0
Civ Salary	0	0	0	0	0	0	0	0
TRICARE	0	0	0	0	0	0	0	0
MIL PERSONNEL								
Mil Salary	0	0	0	0	0	0	0	0
House Allow	0	0	0	0	0	0	0	0
OTHER								
Procurement	0	0	0	0	0	0	0	0
Mission Activ	0	0	0	0	0	0	0	0
Misc Recur	0	0	0	0	0	0	0	0
TOTAL RECUR	-92	-92	-293	-293	-293	-293	-1,355	-328
TOTAL NET COST	-92	-84	-286	-293	-293	-293	-1,340	-328

COBRA REALIGNMENT DETAIL REPORT (COBRA v6.10) - Page 31/45 Data As Of 04/25/2005 08:54:46, Report Created 04/29/2005 12:02:14 PM

: Army Department

Scenario File : J:\RECOMMENDATION DEVELOPMENT\REVIEW FINAL\Completed\Sent to OSD\USA-0167v3 USAR C2

NORTHEAST\USA-0167v3 USAR C2 NORTHEAST-Criterion 5-COBRA\USAR C2 NEOption 04_25.CBR

Option Pkg Name: USAR C2 North East

Base: Lakehurst NAS	, NJ (N485	588)					
ONE-TIME COSTS	2006	2007	2008	2009	2010	2011	Total
(\$K)							
CONSTRUCTION							
MILCON	3	38	0	0	0	0	42
O&M							
CIV SALARY							
Civ RIFs	0	0	0	0	0	0	0
Civ Retire	0	0	0	0	0	0	0
CIV MOVING							
Per Diem	0	0	0	0	0	0	0
POV Miles	0	0	0	0	0	0	0
Home Purch	0	0	0	0	0	0	0
HHG	0	0	0	0	0	0	0
Misc	0	0	0	0	0	0	0
House Hunt	0	0	0	0	0	0	0
PPP	0	0	0	0	0	0	0
RITA	0	0	0	0	0	0	0
FREIGHT							
Packing	0	0	0	0	0	0	0
Freight	0	0	0	0	0	0	0
Vehicles	0	0	0	0	0	0	0
Unemployment	0	0	0	0	0	0	0
OTHER							
Info Tech	0	0	0	0	0	0	0
Prog Manage	0	0	0	0	0	0	0
Supt Contrac	0	0	0	0	0	0	0
Mothball	0	0	0	0	0	0	0
1-Time Move	0	0	0	0	0	0	0
MIL PERSONNEL							
MIL MOVING							
Per Diem	0	0	0	0	0	0	0
POV Miles	0	0	0	0	0	0	0
HHG	0	0	0	0	0	0	0
Misc	0	0	0	0	0	0	0
OTHER							
Elim PCS	0	0	0	0	0	0	0
OTHER							
HAP / RSE	0	0	0	0	0	0	0
Environmental	0	0	0	0	0	0	0
Misn Contract	0	0	0	0	0	0	0
1-Time Other	0	1,409	0	0	0	0	1,409
TOTAL ONE-TIME	3	1,447	0	0	0	0	1,451

COBRA REALIGNMENT DETAIL REPORT (COBRA v6.10) - Page 32/45 Data As Of 04/25/2005 08:54:46, Report Created 04/29/2005 12:02:14 PM

Department : Army
Scenario File : J:\RECOMMENDATION DEVELOPMENT\REVIEW FINAL\Completed\Sent to OSD\USA-0167v3 USAR C2

NORTHEAST\USA-0167v3 USAR C2 NORTHEAST-Criterion 5-COBRA\USAR C2 NEOption 04_25.CBR

Option Pkg Name: USAR C2 North East

Base: Lakehurst NAS								
RECURRINGCOSTS	2006	2007	2008	2009	2010	2011	Total	Beyond
(\$K)								
O&M								
Sustainment	0	0	0	0	0	0	0	0
Recap	0	0	0	0	0	0	0	0
BOS	0	0	0	0	0	0	0	0
Civ Salary	0	0	0	0	0	0	0	0
TRICARE	0	0	0	0	0	0	0	0
MIL PERSONNEL								
Off Salary	0	0	0	0	0	0	0	0
Enl Salary	0	0	0	0	0	0	0	0
House Allow	0	0	0	0	0	0	0	0
OTHER								
Mission Activ	0	0	0	0	0	0	0	0
Misc Recur	0	0	0	0	0	0	0	0
TOTAL RECUR	0	0	0	0	0	0	0	0
TOTAL COSTS	3	1,447	0	0	0	0	1,451	0
ONE-TIME SAVES	2006	2007	2008	2009	2010	2011	Total	
(\$K)								
CONSTRUCTION								
MILCON	0	0	0	0	0	0	0	
M&O								
1-Time Move	0	0	0	0	0	0	0	
MIL PERSONNEL								
Mil Moving	0	0	0	0	0	0	0	
OTHER								
Environmental	0	0	0	0	0	0	0	
1-Time Other	0	0	0	0	0	0	0	
TOTAL ONE-TIME	0	0	0	0	0	0	0	
RECURRINGSAVES	2006	2007	2008	2009	2010	2011	Total	Beyond
(\$K)								
FAM HOUSE OPS	0	0	0	0	0	0	0	0
O&M								
Sustainment	0	0	0	0	0	0	0	0
Recap	0	0	0	0	0	0	0	0
BOS	0	0	0	0	0	0	0	0
Civ Salary	0	0	0	0	0	0	0	0
MIL PERSONNEL								
Off Salary	0	0	0	0	0	0	0	0
Enl Salary	0	0	0	0	0	0	0	0
House Allow	0	0	0	0	0	0	0	0
OTHER								
Procurement	0	0	0	0	0	0	0	0
Mission Activ	0	0	0	0	0	0	0	0
Misc Recur	0	0	0	0	0	0	0	0
TOTAL RECUR	0	0	0	0	0	0	0	0
TOTAL SAVINGS	0	0	0	0	0	0	0	0

COBRA REALIGNMENT DETAIL REPORT (COBRA v6.10) - Page 33/45 Data As Of 04/25/2005 08:54:46, Report Created 04/29/2005 12:02:14 PM

: Army Department

Scenario File : J:\RECOMMENDATION DEVELOPMENT\REVIEW FINAL\Completed\Sent to OSD\USA-0167v3 USAR C2

NORTHEAST\USA-0167v3 USAR C2 NORTHEAST-Criterion 5-COBRA\USAR C2 NEOption 04_25.CBR

Option Pkg Name: USAR C2 North East

Base: Lakehurst NAS	, NJ (N485	588)						
ONE-TIME NET	2006	2007	2008	2009	2010	2011	Total	
(\$K)								
CONSTRUCTION								
MILCON	3	38	0	0	0	0	42	
M&O								
Civ Retir/RIF	0	0	0	0	0	0	0	
Civ Moving	0	0	0	0	0	0	0	
Info Tech	0	0	0	0	0	0	0	
Other	0	0	0	0	0	0	0	
MIL PERSONNEL								
Mil Moving	0	0	0	0	0	0	0	
OTHER								
HAP / RSE	0	0	0	0	0	0	0	
Environmental	0	0	0	0	0	0	0	
Misn Contract	0	0	0	0	0	0	0	
1-Time Other	0	1,409	0	0	0	0	1,409	
TOTAL ONE-TIME	3	1,447	0	0	0	0	1,451	
RECURRING NET	2006	2007	2008	2009	2010	2011	Total	Beyond
(\$K)	2006			2009				Beyond
(\$K) FAM HOUSE OPS	2006 0	2007 0	2008 0	2009 0	2010 0	2011 0		Beyond 0
(\$K) FAM HOUSE OPS O&M	0			0	0	0	0	
(\$K) FAM HOUSE OPS O&M Sustainment	0		0		0	0		
(\$K) FAM HOUSE OPS O&M Sustainment Recap	0 0	0 0	0 0 0	0 0 0	0 0	0 0	0 0 0	0 0
(\$K) FAM HOUSE OPS O&M Sustainment Recap BOS	0 0 0	0 0 0	0 0 0 0	0	0 0 0 0	0 0 0 0	0	0
(\$K) FAM HOUSE OPS O&M Sustainment Recap BOS Civ Salary	0 0 0 0 0	0 0 0 0 0	0 0 0 0 0	0 0 0 0 0	0 0 0 0 0	0 0 0 0 0	0 0 0 0 0	0 0 0 0
(\$K) FAM HOUSE OPS O&M Sustainment Recap BOS Civ Salary TRICARE	0 0 0	0 0 0	0 0 0 0	0 0 0 0	0 0 0 0	0 0 0 0	0 0 0 0	0 0 0
(\$K) FAM HOUSE OPS O&M Sustainment Recap BOS Civ Salary TRICARE MIL PERSONNEL	0 0 0 0 0	0 0 0 0 0	0 0 0 0 0	0 0 0 0 0	0 0 0 0 0 0	0 0 0 0 0 0	0 0 0 0 0 0	0 0 0 0 0
(\$K) FAM HOUSE OPS O&M Sustainment Recap BOS Civ Salary TRICARE MIL PERSONNEL Mil Salary	0 0 0 0 0 0	0 0 0 0 0 0	 0 0 0 0 0 0	 0 0 0 0 0 0	0 0 0 0 0 0	0 0 0 0 0 0	0 0 0 0 0 0	0 0 0 0 0 0
(\$K) FAM HOUSE OPS O&M Sustainment Recap BOS Civ Salary TRICARE MIL PERSONNEL Mil Salary House Allow	0 0 0 0 0	0 0 0 0 0	0 0 0 0 0	0 0 0 0 0	0 0 0 0 0 0	0 0 0 0 0 0	0 0 0 0 0 0	0 0 0 0 0
FAM HOUSE OPS O&M Sustainment Recap BOS Civ Salary TRICARE MIL PERSONNEL Mil Salary House Allow OTHER	0 0 0 0 0 0 0	0 0 0 0 0 0 0	 0 0 0 0 0 0 0	0 0 0 0 0 0 0	0 0 0 0 0 0 0	0 0 0 0 0 0 0	0 0 0 0 0 0 0	0 0 0 0 0 0 0
FAM HOUSE OPS O&M Sustainment Recap BOS Civ Salary TRICARE MIL PERSONNEL Mil Salary House Allow OTHER Procurement	0 0 0 0 0 0 0	0 0 0 0 0 0 0	0 0 0 0 0 0 0	0 0 0 0 0 0 0	0 0 0 0 0 0 0	0 0 0 0 0 0 0	0 0 0 0 0 0 0	0 0 0 0 0 0 0
FAM HOUSE OPS O&M Sustainment Recap BOS Civ Salary TRICARE MIL PERSONNEL Mil Salary House Allow OTHER Procurement Mission Activ	0 0 0 0 0 0 0	0 0 0 0 0 0 0	0 0 0 0 0 0 0	0 0 0 0 0 0 0	0 0 0 0 0 0 0	0 0 0 0 0 0 0	0 0 0 0 0 0 0	0 0 0 0 0 0 0
FAM HOUSE OPS O&M Sustainment Recap BOS Civ Salary TRICARE MIL PERSONNEL Mil Salary House Allow OTHER Procurement Mission Activ Misc Recur	0 0 0 0 0 0 0	0 0 0 0 0 0 0	0 0 0 0 0 0 0	0 0 0 0 0 0 0	0 0 0 0 0 0 0	0 0 0 0 0 0 0	0 0 0 0 0 0 0	0 0 0 0 0 0 0
FAM HOUSE OPS O&M Sustainment Recap BOS Civ Salary TRICARE MIL PERSONNEL Mil Salary House Allow OTHER Procurement Mission Activ	0 0 0 0 0 0 0	0 0 0 0 0 0 0	0 0 0 0 0 0 0	0 0 0 0 0 0 0	0 0 0 0 0 0 0	0 0 0 0 0 0 0	0 0 0 0 0 0 0	0 0 0 0 0 0 0

COBRA REALIGNMENT DETAIL REPORT (COBRA v6.10) - Page 34/45 Data As Of 04/25/2005 08:54:46, Report Created 04/29/2005 12:02:14 PM

: Army Department

Scenario File : J:\RECOMMENDATION DEVELOPMENT\REVIEW FINAL\Completed\Sent to OSD\USA-0167v3 USAR C2

NORTHEAST\USA-0167v3 USAR C2 NORTHEAST-Criterion 5-COBRA\USAR C2 NEOption 04_25.CBR

Option Pkg Name: USAR C2 North East

Base: Muller USAR	RC Bronx, NY						
ONE-TIME COSTS	2006	2007	2008	2009	2010	2011	Total
(\$K)							
CONSTRUCTION							
MILCON	0	0	0	0	0	0	0
O&M							
CIV SALARY							
Civ RIFs	0	0	0	0	0	0	0
Civ Retire	0	0	0	0	0	0	0
CIV MOVING							
Per Diem	0	0	0	0	0	0	0
POV Miles	0	0	0	0	0	0	0
Home Purch	0	0	0	0	0	0	0
HHG	0	0	0	0	0	0	0
Misc	0	0	0	0	0	0	0
House Hunt	0	0	0	0	0	0	0
PPP	0	0	0	0	0	0	0
RITA	0	0	0	0	0	0	0
FREIGHT							
Packing	0	0	0	0	0	0	0
Freight	0	0	0	0	0	0	0
Vehicles	0	0	0	0	0	0	0
Unemployment	0	0	0	0	0	0	0
OTHER							
Info Tech	0	0	0	0	0	0	0
Prog Manage	0	0	0	0	0	0	0
Supt Contrac	0	0	0	0	0	0	0
Mothball	0	0	10	0	0	0	10
1-Time Move	0	0	0	0	0	0	0
MIL PERSONNEL							
MIL MOVING							
Per Diem	0	0	0	0	0	0	0
POV Miles	0	0	0	0	0	0	0
HHG	0	0	0	0	0	0	0
Misc	0	0	0	0	0	0	0
OTHER							
Elim PCS	0	0	0	0	0	0	0
OTHER							
HAP / RSE	0	0	0	0	0	0	0
Environmental	0	8	0	0	0	0	8
Misn Contract	0	0	0	0	0	0	0
1-Time Other	0	0	0	0	0	0	0
TOTAL ONE-TIME	0	8	10	0	0	0	18

COBRA REALIGNMENT DETAIL REPORT (COBRA v6.10) - Page 35/45 Data As Of 04/25/2005 08:54:46, Report Created 04/29/2005 12:02:14 PM

: Army Department

Scenario File : J:\RECOMMENDATION DEVELOPMENT\REVIEW FINAL\Completed\Sent to OSD\USA-0167v3 USAR C2

NORTHEAST\USA-0167v3 USAR C2 NORTHEAST-Criterion 5-COBRA\USAR C2 NEOption 04_25.CBR

Option Pkg Name: USAR C2 North East

Base: Muller USARC								
RECURRINGCOSTS	2006	2007	2008	2009	2010	2011	Total	Beyond
(\$K) O&M								
Sustainment	0	0	0	0	0	0	0	0
Recap	0	0	0	0	0	0	0	0
BOS	0	0	0	0	0	0	0	0
Civ Salary	0	0	0	0	0	0	0	0
TRICARE	0	0	0	0	0	0	0	0
MIL PERSONNEL								
Off Salary	0	0	0	0	0	0	0	0
Enl Salary	0	0	0	0	0	0	0	0
House Allow	0	0	0	0	0	0	0	0
OTHER								
Mission Activ	0	0	0	0	0	0	0	0
Misc Recur	0	0	0	0	0	0	0	0
TOTAL RECUR	0	0	0	0	0	0	0	0
TOTAL COSTS	0	8	10	0	0	0	18	0
ONE-TIME SAVES	2006	2007	2008	2009	2010	2011	Total	
(\$K)								
CONSTRUCTION								
MILCON	0	0	0	0	0	0	0	
M&O								
1-Time Move	0	0	0	0	0	0	0	
MIL PERSONNEL								
Mil Moving	0	0	0	0	0	0	0	
OTHER								
Environmental	0	0	0	0	0	0	0	
1-Time Other	0	0	0	0	0	0	0	
TOTAL ONE-TIME	0	0	0	0	0	0	0	
RECURRINGSAVES	2006	2007	2008	2009	2010	2011	Total	Beyond
(\$K)								
FAM HOUSE OPS O&M	0	0	0	0	0	0	0	0
Sustainment	0	0	290	290	290	290	1,159	341
Recap	133	133	133	133	133	133	800	133
BOS	0	0	0	0	0	0	0	0
Civ Salary	0	0	0	0	0	0	0	0
MIL PERSONNEL								
Off Salary	0	0	0	0	0	0	0	0
Enl Salary	0	0	0	0	0	0	0	0
House Allow	0	0	0	0	0	0	0	0
OTHER								
Procurement	0	0	0	0	0	0	0	0
Mission Activ	0	0	0	0	0	0	0	0
Misc Recur	0	0	0	0	0	0	0	0
TOTAL RECUR	133	133	423	423	423	423	1,960	474
TOTAL SAVINGS	133	133	423	423	423	423	1,960	474

COBRA REALIGNMENT DETAIL REPORT (COBRA v6.10) - Page 36/45 Data As Of 04/25/2005 08:54:46, Report Created 04/29/2005 12:02:14 PM

: Army Department

Scenario File : J:\RECOMMENDATION DEVELOPMENT\REVIEW FINAL\Completed\Sent to OSD\USA-0167v3 USAR C2

NORTHEAST\USA-0167v3 USAR C2 NORTHEAST-Criterion 5-COBRA\USAR C2 NEOption 04_25.CBR

Option Pkg Name: USAR C2 North East

ONE-TIME NET	2006	2007	2008	2009	2010	2011	Total	
(\$K)								
CONSTRUCTION MILCON	0	0	0	0	0	0	0	
MILCON O&M	U	U	U	U	U	U	U	
Civ Retir/RIF	0	0	0	0	0	0	0	
Civ Ketir/Kir Civ Moving	0	0	0	0	0	0	0	
Info Tech	0	0	0	0	0	0	0	
Other	0	0	10	0	0	0	10	
MIL PERSONNEL	U	U	10	U	U	U	10	
Mil Moving	0	0	0	0	0	0	0	
OTHER	U	U	U	U	U	U	U	
HAP / RSE	0	0	0	0	0	0	0	
Environmental	0	8	0	0	0	0	8	
Misn Contract	0	0	0	0	0	0	0	
1-Time Other	0	0	0	0	0	0	0	
TOTAL ONE-TIME	0	8	10	0	0	0	18	
TOTAL ONE-TIME	U	0	10	U	U	U	10	
RECURRING NET	2006	2007	2008	2009	2010	2011	Total	Beyond
(\$K)								
FAM HOUSE OPS	0	0	0	0	0	0	0	0
M&O								
Sustainment	0	0	-290	-290	-290	-290	-1,159	-341
Recap	-133	-133	-133	-133	-133	-133	-800	-133
BOS	0	0	0	0	0	0	0	0
Civ Salary	0	0	0	0	0	0	0	0
TRICARE	0	0	0	0	0	0	0	0
MIL PERSONNEL								
Mil Salary	0	0	0	0	0	0	0	0
House Allow	0	0	0	0	0	0	0	0
OTHER								
Procurement	0	0	0	0	0	0	0	0
Mission Activ	0	0	0	0	0	0	0	0
Misc Recur	0	0	0	0	0	0	0	0
TOTAL RECUR	-133	-133	-423	-423	-423	-423	-1,960	-474
TOTAL NET COST	-133	-125	-413	-423	-423	-423	-1,942	-474

COBRA REALIGNMENT DETAIL REPORT (COBRA v6.10) - Page 37/45 Data As Of 04/25/2005 08:54:46, Report Created 04/29/2005 12:02:14 PM

Department : Army
Scenario File : J:\RECOMMENDATION DEVELOPMENT\REVIEW FINAL\Completed\Sent to OSD\USA-0167v3 USAR C2

NORTHEAST\USA-0167v3 USAR C2 NORTHEAST-Criterion 5-COBRA\USAR C2 NEOption 04_25.CBR

Option Pkg Name: USAR C2 North East

ONE-TIME COSTS	2006	2007	2008	2009	2010	2011	Total
(\$K)							
CONSTRUCTION							
MILCON	0	0	0	0	0	0	0
M&O							
CIV SALARY							
Civ RIFs	0	0	0	0	0	0	0
Civ Retire	0	0	0	0	0	0	0
CIV MOVING							
Per Diem	0	0	0	0	0	0	0
POV Miles	0	0	0	0	0	0	0
Home Purch	0	0	0	0	0	0	0
HHG	0	0	0	0	0	0	0
Misc	0	0	0	0	0	0	0
House Hunt	0	0	0	0	0	0	0
PPP	0	0	0	0	0	0	0
RITA	0	0	0	0	0	0	0
FREIGHT							
Packing	0	0	0	0	0	0	0
Freight	0	0	0	0	0	0	0
Vehicles	0	0	0	0	0	0	0
Unemployment	0	0	0	0	0	0	0
OTHER							
Info Tech	0	0	0	0	0	0	0
Prog Manage	0	0	0	0	0	0	0
Supt Contrac	0	0	0	0	0	0	0
Mothball	0	0	5	0	0	0	5
1-Time Move	0	0	0	0	0	0	0
MIL PERSONNEL							
MIL MOVING							
Per Diem	0	0	0	0	0	0	0
POV Miles	0	0	0	0	0	0	0
HHG	0	0	0	0	0	0	0
Misc	0	0	0	0	0	0	0
OTHER							
Elim PCS	0	0	0	0	0	0	0
OTHER							
HAP / RSE	0	0	0	0	0	0	0
Environmental	0	8	0	0	0	0	8
Misn Contract	0	0	0	0	0	0	0
1-Time Other	0	0	0	0	0	0	0
TOTAL ONE-TIME	0	8	5	0	0	0	13

COBRA REALIGNMENT DETAIL REPORT (COBRA v6.10) - Page 38/45 Data As Of 04/25/2005 08:54:46, Report Created 04/29/2005 12:02:14 PM

: Army Department

Scenario File : J:\RECOMMENDATION DEVELOPMENT\REVIEW FINAL\Completed\Sent to OSD\USA-0167v3 USAR C2

NORTHEAST\USA-0167v3 USAR C2 NORTHEAST-Criterion 5-COBRA\USAR C2 NEOption 04_25.CBR

Option Pkg Name: USAR C2 North East

Base: Fort Tilden							_	
RECURRINGCOSTS	2006	2007	2008	2009	2010	2011	Total	Beyond
(\$K)								
O&M	0	0	0	0	0	0	0	0
Sustainment	0	0	0	0	0	0	0	0
Recap	0	0	0	0	0	0	0	0
BOS	0	0	0	0	0	0	0	0
Civ Salary	0	0	0	0	0	0	0	0
TRICARE	U	U	U	U	U	U	U	U
MIL PERSONNEL	0	0	0	0	0	0	0	0
Off Salary	0	0	0	0	0	0	0	0
Enl Salary House Allow	0	0	0	0	0	0	0	0
OTHER	U	U	U	U	U	U	U	U
Mission Activ	0	0	0	0	0	0	0	0
Misc Recur	0	0	0	0	0	0	0	0
TOTAL RECUR	0	0	0	0	0	0	0	0
TOTAL COSTS	0	8	5	0	0	0	13	0
ONE-TIME SAVES	2006	2007	2008	2009	2010	2011	Total	
(\$K)								
CONSTRUCTION								
MILCON	0	0	0	0	0	0	0	
O&M								
1-Time Move	0	0	0	0	0	0	0	
MIL PERSONNEL								
Mil Moving	0	0	0	0	0	0	0	
OTHER								
Environmental	0	0	0	0	0	0	0	
1-Time Other	0	0	0	0	0	0	0	
TOTAL ONE-TIME	0	0	0	0	0	0	0	
RECURRINGSAVES	2006	2007	2008	2009	2010	2011	Total	Beyond
(\$K)								
FAM HOUSE OPS	0	0	0	0	0	0	0	0
O&M								
Sustainment	0	0	143	143	143	143	571	168
Recap	65	65	65	65	65	65	393	65
BOS	0	0	0	0	0	0	0	0
Civ Salary	0	0	0	0	0	0	0	0
MIL PERSONNEL								
Off Salary	0	0	0	0	0	0	0	0
Enl Salary	0	0	0	0	0	0	0	0
House Allow	0	0	0	0	0	0	0	0
OTHER								
Procurement	0	0	0	0	0	0	0	0
Mission Activ	0	0	0	0	0	0	0	0
Misc Recur	0	0	0	0	0	0	0	0
TOTAL RECUR	65	65	208	208	208	208	964	233
TOTAL SAVINGS	65	65	208	208	208	208	964	233

COBRA REALIGNMENT DETAIL REPORT (COBRA v6.10) - Page 39/45 Data As Of 04/25/2005 08:54:46, Report Created 04/29/2005 12:02:14 PM

: Army Department

Scenario File : J:\RECOMMENDATION DEVELOPMENT\REVIEW FINAL\Completed\Sent to OSD\USA-0167v3 USAR C2

NORTHEAST\USA-0167v3 USAR C2 NORTHEAST-Criterion 5-COBRA\USAR C2 NEOption 04_25.CBR

Option Pkg Name: USAR C2 North East

Base: Fort Tilden	USARC Ou, N	Y						
ONE-TIME NET	2006	2007	2008	2009	2010	2011	Total	
(\$K)								
CONSTRUCTION								
MILCON	0	0	0	0	0	0	0	
O&M								
Civ Retir/RIF	0	0	0	0	0	0	0	
Civ Moving	0	0	0	0	0	0	0	
Info Tech	0	0	0	0	0	0	0	
Other	0	0	5	0	0	0	5	
MIL PERSONNEL								
Mil Moving	0	0	0	0	0	0	0	
OTHER								
HAP / RSE	0	0	0	0	0	0	0	
Environmental	0	8	0	0	0	0	8	
Misn Contract	0	0	0	0	0	0	0	
1-Time Other	0	0	0	0	0	0	0	
TOTAL ONE-TIME	0	8	5	0	0	0	13	
RECURRING NET	2006	2007	2008	2009	2010	2011	Total	Beyond
(\$K)								
FAM HOUSE OPS	0	0	0	0	0	0	0	0
M&O								
Sustainment	0	0	-143	-143	-143	-143	-571	-168
Recap	-65	-65	-65	-65	-65	-65	-393	-65
BOS	0	0	0	0	0	0	0	0
Civ Salary	^							
_	0	0	0	0	0	0	0	0
TRICARE	0	0	0 0	0 0	0 0	0	0 0	0
TRICARE MIL PERSONNEL	0	0	0	0	0	0	0	-
TRICARE MIL PERSONNEL Mil Salary	0	0	0	0	0	0	0	0
TRICARE MIL PERSONNEL Mil Salary House Allow	0	0	0	0	0	0	0	0
TRICARE MIL PERSONNEL Mil Salary House Allow OTHER	0 0	0 0	0 0	0 0	0 0	0 0	0 0	0
TRICARE MIL PERSONNEL Mil Salary House Allow OTHER Procurement	0 0 0	0 0 0	0 0 0	0 0 0	0 0 0	0 0 0	0 0 0	0 0 0
TRICARE MIL PERSONNEL Mil Salary House Allow OTHER Procurement Mission Activ	0 0	0 0 0	0 0 0	0 0	0 0	0 0	0 0	0 0
TRICARE MIL PERSONNEL Mil Salary House Allow OTHER Procurement Mission Activ Misc Recur	0 0 0 0 0 0	0 0 0 0 0	0 0 0 0	0 0 0 0	0 0 0 0 0 0 0	0 0 0 0	0 0 0 0	0 0 0 0 0 0
TRICARE MIL PERSONNEL Mil Salary House Allow OTHER Procurement Mission Activ	0 0 0	0 0 0	0 0 0	0 0 0	0 0 0	0 0 0	0 0 0	0 0 0

COBRA REALIGNMENT DETAIL REPORT (COBRA v6.10) - Page 40/45 Data As Of 04/25/2005 08:54:46, Report Created 04/29/2005 12:02:14 PM

: Army Department

Scenario File : J:\RECOMMENDATION DEVELOPMENT\REVIEW FINAL\Completed\Sent to OSD\USA-0167v3 USAR C2

NORTHEAST\USA-0167v3 USAR C2 NORTHEAST-Criterion 5-COBRA\USAR C2 NEOption 04_25.CBR

Option Pkg Name: USAR C2 North East

ONE-TIME COSTS	2006	2007	2008	2009	2010	2011	Total
(\$K)							
CONSTRUCTION							
MILCON	0	0	0	0	0	0	0
O&M							
CIV SALARY							
Civ RIFs	0	0	0	0	0	0	0
Civ Retire	0	0	0	0	0	0	0
CIV MOVING							
Per Diem	0	0	0	0	0	0	0
POV Miles	0	0	0	0	0	0	0
Home Purch	0	0	0	0	0	0	0
HHG	0	0	0	0	0	0	0
Misc	0	0	0	0	0	0	0
House Hunt	0	0	0	0	0	0	0
PPP	0	0	0	0	0	0	0
RITA	0	0	0	0	0	0	0
FREIGHT							
Packing	0	0	0	0	0	0	0
Freight	0	0	0	0	0	0	0
Vehicles	0	0	0	0	0	0	0
Unemployment	0	0	0	0	0	0	0
OTHER							
Info Tech	0	0	0	0	0	0	0
Prog Manage	0	0	0	0	0	0	0
Supt Contrac	0	0	0	0	0	0	0
Mothball	0	0	41	0	0	0	41
1-Time Move	0	0	0	0	0	0	0
MIL PERSONNEL							
MIL MOVING							
Per Diem	0	0	0	0	0	0	0
POV Miles	0	0	0	0	0	0	0
HHG	0	0	0	0	0	0	0
Misc	0	0	0	0	0	0	0
OTHER							
Elim PCS	0	0	0	0	0	0	0
OTHER							
HAP / RSE	0	0	0	0	0	0	0
Environmental	0	0	0	0	0	0	0
Misn Contract	0	0	0	0	0	0	0
1-Time Other	0	0	0	0	0	0	0
TOTAL ONE-TIME	0	0	41	0	0	0	41

COBRA REALIGNMENT DETAIL REPORT (COBRA v6.10) - Page 41/45 Data As Of 04/25/2005 08:54:46, Report Created 04/29/2005 12:02:14 PM

: Army Department

Scenario File : J:\RECOMMENDATION DEVELOPMENT\REVIEW FINAL\Completed\Sent to OSD\USA-0167v3 USAR C2

NORTHEAST\USA-0167v3 USAR C2 NORTHEAST-Criterion 5-COBRA\USAR C2 NEOption 04_25.CBR

Option Pkg Name: USAR C2 North East

Base: 47th Regt(M	_					0011		_ ,
RECURRINGCOSTS	2006	2007	2008	2009	2010	2011	Total	Beyond
(\$K) O&M								
Sustainment	0	0	0	0	0	0	0	0
Recap	0	0	0	0	0	0	0	0
BOS	0	0	0	0	0	0	0	0
Civ Salary	0	0	0	0	0	0	0	0
TRICARE	0	0	0	0	0	0	0	0
MIL PERSONNEL								
Off Salary	0	0	0	0	0	0	0	0
Enl Salary	0	0	0	0	0	0	0	0
House Allow	0	0	0	0	0	0	0	0
OTHER								
Mission Activ	0	0	0	0	0	0	0	0
Misc Recur	0	0	0	0	0	0	0	0
TOTAL RECUR	0	0	0	0	0	0	0	0
TOTAL COSTS	0	0	41	0	0	0	41	0
ONE-TIME SAVES	2006	2007	2008	2009	2010	2011	Total	
(\$K)								
CONSTRUCTION								
MILCON	0	0	0	0	0	0	0	
M&O								
1-Time Move	0	0	0	0	0	0	0	
MIL PERSONNEL								
Mil Moving	0	0	0	0	0	0	0	
OTHER								
Environmental	0	0	0	0	0	0	0	
1-Time Other	0	0	0	0	0	0	0	
TOTAL ONE-TIME	0	0	0	0	0	0	0	
RECURRINGSAVES	2006	2007	2008	2009	2010	2011	Total	Beyond
(\$K)								
FAM HOUSE OPS O&M	0	0	0	0	0	0	0	0
Sustainment	0	0	1,214	1,214	1,214	1,214	4,855	1,428
Recap	558	558	558	558	558	558	3,346	558
BOS	0	0	0	0	0	0	0	0
Civ Salary	0	0	0	0	0	0	0	0
MIL PERSONNEL								
Off Salary	0	0	0	0	0	0	0	0
Enl Salary	0	0	0	0	0	0	0	0
House Allow	0	0	0	0	0	0	0	0
OTHER								
Procurement	0	0	0	0	0	0	0	0
Mission Activ	0	0	0	0	0	0	0	0
Misc Recur	0	0	0	0	0	0	0	0
TOTAL RECUR	558	558	1,771	1,771	1,771	1,771	8,202	1,986
TOTAL SAVINGS	558	558	1,771	1,771	1,771	1,771	8,202	1,986

COBRA REALIGNMENT DETAIL REPORT (COBRA v6.10) - Page 42/45 Data As Of 04/25/2005 08:54:46, Report Created 04/29/2005 12:02:15 PM

: Army Department

Scenario File : J:\RECOMMENDATION DEVELOPMENT\REVIEW FINAL\Completed\Sent to OSD\USA-0167v3 USAR C2

NORTHEAST\USA-0167v3 USAR C2 NORTHEAST-Criterion 5-COBRA\USAR C2 NEOption 04_25.CBR

Option Pkg Name: USAR C2 North East

Base: 47th Regt(M								
ONE-TIME NET	2006	2007	2008	2009	2010	2011	Total	
(\$K)								
CONSTRUCTION	0	0	0	0	0	0	0	
MILCON O&M	0	0	0	0	0	0	0	
	0	0	0	0	0	0	0	
Civ Retir/RIF	0	0	0	0	0	0	-	
Civ Moving	ŭ	ŭ	ū	ŭ	ŭ	· ·	0	
Info Tech	0	0	0	0	0	0	0	
Other	0	0	41	0	0	0	41	
MIL PERSONNEL								
Mil Moving	0	0	0	0	0	0	0	
OTHER	_			_	_	_	_	
HAP / RSE	0	0	0	0	0	0	0	
Environmental	0	0	0	0	0	0	0	
Misn Contract	0	0	0	0	0	0	0	
1-Time Other	0	0	0	0	0	0	0	
TOTAL ONE-TIME	0	0	41	0	0	0	41	
RECURRING NET	2006	2007	2008	2009	2010	2011	Total	Beyond
(\$K)								
FAM HOUSE OPS	0	0	0	0	0	0	0	0
M&O								
Sustainment	0	0	-1,214	-1,214	-1,214	-1,214	-4,855	-1,428
Recap	-558	-558	-558	-558	-558	-558	-3,346	-558
BOS	0	0	0	0	0	0	0	0
Civ Salary	0	0	0	0	0	0	0	0
TRICARE	0	0	0	0	0	0	0	0
MIL PERSONNEL								
Mil Salary	0	0	0	0	0	0	0	0
House Allow	0	0	0	0	0	0	0	0
OTHER								
Procurement	0	0	0	0	0	0	0	0
Mission Activ	0	0	0	0	0	0	0	0
Misc Recur	0	0	0	0	0	0	0	0
TOTAL RECUR	-558	-558	-1,771	-1,771	-1,771	-1,771	-8,202	-1,986
TOTAL NET COST	-558	-558	-1,730	-1,771	-1,771	-1,771	-8,160	-1,986

COBRA REALIGNMENT DETAIL REPORT (COBRA v6.10) - Page 43/45 Data As Of 04/25/2005 08:54:46, Report Created 04/29/2005 12:02:15 PM

: Army Department

Scenario File : J:\RECOMMENDATION DEVELOPMENT\REVIEW FINAL\Completed\Sent to OSD\USA-0167v3 USAR C2

NORTHEAST\USA-0167v3 USAR C2 NORTHEAST-Criterion 5-COBRA\USAR C2 NEOption 04_25.CBR

Option Pkg Name: USAR C2 North East

Base: Brooklyn (B	edford), NY						
ONE-TIME COSTS	2006	2007	2008	2009	2010	2011	Total
(\$K)							
CONSTRUCTION							
MILCON	0	0	0	0	0	0	0
O&M							
CIV SALARY							
Civ RIFs	0	0	0	0	0	0	0
Civ Retire	0	0	0	0	0	0	0
CIV MOVING							
Per Diem	0	0	0	0	0	0	0
POV Miles	0	0	0	0	0	0	0
Home Purch	0	0	0	0	0	0	0
HHG	0	0	0	0	0	0	0
Misc	0	0	0	0	0	0	0
House Hunt	0	0	0	0	0	0	0
PPP	0	0	0	0	0	0	0
RITA	0	0	0	0	0	0	0
FREIGHT							
Packing	0	0	0	0	0	0	0
Freight	0	0	0	0	0	0	0
Vehicles	0	0	0	0	0	0	0
Unemployment	0	0	0	0	0	0	0
OTHER							
Info Tech	0	0	0	0	0	0	0
Prog Manage	0	0	0	0	0	0	0
Supt Contrac	0	0	0	0	0	0	0
Mothball	0	0	36	0	0	0	36
1-Time Move	0	0	0	0	0	0	0
MIL PERSONNEL							
MIL MOVING							
Per Diem	0	0	0	0	0	0	0
POV Miles	0	0	0	0	0	0	0
HHG	0	0	0	0	0	0	0
Misc	0	0	0	0	0	0	0
OTHER							
Elim PCS	0	0	0	0	0	0	0
OTHER							
HAP / RSE	0	0	0	0	0	0	0
Environmental	0	0	0	0	0	0	0
Misn Contract	0	0	0	0	0	0	0
1-Time Other	0	0	0	0	0	0	0
TOTAL ONE-TIME	0	0	36	0	0	0	36

COBRA REALIGNMENT DETAIL REPORT (COBRA v6.10) - Page 44/45 Data As Of 04/25/2005 08:54:46, Report Created 04/29/2005 12:02:15 PM

: Army Department

Scenario File : J:\RECOMMENDATION DEVELOPMENT\REVIEW FINAL\Completed\Sent to OSD\USA-0167v3 USAR C2

NORTHEAST\USA-0167v3 USAR C2 NORTHEAST-Criterion 5-COBRA\USAR C2 NEOption 04_25.CBR

Option Pkg Name: USAR C2 North East

Base: Brooklyn	(Redford) N	rv.						
RECURRINGCOSTS	2006	2007	2008	2009	2010	2011	Total	Beyond
(\$K)								
0&M								
Sustainment	0	0	0	0	0	0	0	0
Recap	0	0	0	0	0	0	0	0
BOS	0	0	0	0	0	0	0	0
Civ Salary	0	0	0	0	0	0	0	0
TRICARE	0	0	0	0	0	0	0	0
MIL PERSONNEL								
Off Salary	0	0	0	0	0	0	0	0
Enl Salary	0	0	0	0	0	0	0	0
House Allow OTHER	0	0	0	0	0	0	0	0
Mission Activ	0	0	0	0	0	0	0	0
Misc Recur	0	0	0	0	0	0	0	0
TOTAL RECUR	0	0	0	0	0	0	0	0
TOTAL COSTS	0	0	36	0	0	0	36	0
ONE-TIME SAVES	2006	2007	2008	2009	2010	2011	Total	
(\$K)								
CONSTRUCTION								
MILCON	0	0	0	0	0	0	0	
O&M		_				_	_	
1-Time Move	0	0	0	0	0	0	0	
MIL PERSONNEL	0		0	0	0	0	0	
Mil Moving	0	0	0	0	0	0	0	
OTHER Environmental	0	0	0	0	0	0	0	
1-Time Other	0	0	0	0	0	0	0	
TOTAL ONE-TIME	0	0	0	0	0	0	0	
TOTAL ONE TIME	Ü	Ü	Ü	Ü	Ü	o o	O .	
RECURRINGSAVES	2006	2007	2008	2009	2010	2011	Total	Beyond
(\$K)								
FAM HOUSE OPS	0	0	0	0	0	0	0	0
M&O	0		1 014	1 014	1 014	1 014	4 055	1 400
Sustainment	0	0	1,214	1,214	1,214	1,214	4,855	1,428
Recap BOS	558 0	558 0	558 0	558 0	558 0	558 0	3,346 0	558 0
Civ Salary	0	0	0	0	0	0	0	0
MIL PERSONNEL	U	U	U	U	U	U	0	U
Off Salary	0	0	0	0	0	0	0	0
Enl Salary	0	0	0	0	0	0	0	0
House Allow	0	0	0	0	0	0	0	0
OTHER	ŭ	ŭ	ŭ	ŭ	J	· ·	ŭ	ŭ
Procurement	0	0	0	0	0	0	0	0
Mission Activ	0	0	0	0	0	0	0	0
Misc Recur	0	0	0	0	0	0	0	0
TOTAL RECUR	558	558	1,771	1,771	1,771	1,771	8,202	1,986
TOTAL SAVINGS	558	558	1,771	1,771	1,771	1,771	8,202	1,986

COBRA REALIGNMENT DETAIL REPORT (COBRA v6.10) - Page 45/45 Data As Of 04/25/2005 08:54:46, Report Created 04/29/2005 12:02:15 PM

: Army Department

Scenario File : J:\RECOMMENDATION DEVELOPMENT\REVIEW FINAL\Completed\Sent to OSD\USA-0167v3 USAR C2

NORTHEAST\USA-0167v3 USAR C2 NORTHEAST-Criterion 5-COBRA\USAR C2 NEOption 04_25.CBR

Option Pkg Name: USAR C2 North East

Base: Brooklyn	(Bedford), NY							
ONE-TIME NET	2006	2007	2008	2009	2010	2011	Total	
(\$K)								
CONSTRUCTION								
MILCON	0	0	0	0	0	0	0	
M&O								
Civ Retir/RIF	0	0	0	0	0	0	0	
Civ Moving	0	0	0	0	0	0	0	
Info Tech	0	0	0	0	0	0	0	
Other	0	0	36	0	0	0	36	
MIL PERSONNEL								
Mil Moving	0	0	0	0	0	0	0	
OTHER								
HAP / RSE	0	0	0	0	0	0	0	
Environmental	0	0	0	0	0	0	0	
Misn Contract	0	0	0	0	0	0	0	
1-Time Other	0	0	0	0	0	0	0	
TOTAL ONE-TIME	0	0	36	0	0	0	36	
RECURRING NET	2006	2007	2008	2009	2010	2011	Total	Beyond
(\$K)								
FAM HOUSE OPS	0	0	0	0	0	0	0	0
M&O								
Sustainment	0	0	-1,214					-1,428
Recap	-558	-558	-558	-558	-558	-558	-3,346	-558
BOS	0	0	0	0	0	0	0	0
Civ Salary	0	0	0	0	0	0	0	0
TRICARE	0	0	0	0	0	0	0	0
MIL PERSONNEL								
Mil Salary	0	0	0	0	0	0	0	0
House Allow	0	0	0	0	0	0	0	0
OTHER								
Procurement	0	0	0	0	0	0	0	0
Mission Activ	0	0	0	0	0	0	0	0
Misc Recur	0	0	0	0	0	0	0	0
TOTAL RECUR	-558	-558	-1,771	-1,771	-1,771	-1,771	-8,202	-1,986
TOTAL NET COST	-558	-558	-1,735	-1,771	-1,771	-1,771	-8,166	-1,986

COBRA ECONOMIC IMPACT REPORT (COBRA v6.10) Data As Of 04/25/2005 08:54:46, Report Created 04/29/2005 12:02:03 PM

Department : Army
Scenario File : J:\RECOMMENDATION DEVELOPMENT\REVIEW FINAL\Completed\Sent to OSD\USA-0167v3 USAR C2

NORTHEAST\USA-0167v3 USAR C2 NORTHEAST-Criterion 5-COBRA\USAR C2 NEOption 04_25.CBR

Option Pkg Name: USAR C2 North East

HAMILTON, NY (3635	2006	2007	2008	2009	2010	2011	Total
Jobs Gained-Mil		0	0				
Jobs Lost-Mil	0	0	0	0	0	0	0
NET CHANGE-Mil	0	0	0	0	0	0	0
Jobs Gained-Civ	0	0	0	0	0	0	0
Jobs Lost-Civ	0	0	0	0	0	0	0
NET CHANGE-Civ	0	0	0	0	0	0	0
Jobs Gained-Stu	0	0	0	0	0	0	0
Jobs Garned-Stu Jobs Lost-Stu	0	0	0	0	0	0	0
NET CHANGE-Stu	0	0	0	0	0	0	0
KELLY SPT CTR, PA	(42624)						
	2006	2007	2008	2009	2010	2011	Total
Jobs Gained-Mil		0				0	0
Jobs Lost-Mil	0	0	174	0	0	0	174
NET CHANGE-Mil	0	0	-174	0	0	0	-174
Jobs Gained-Civ	0	0	0	0	0	0	0
Jobs Lost-Civ	0	0	136	0	0	0	136
NET CHANGE-Civ	0	0	-136	0	0	0	-136
Jobs Gained-Stu	0	0	0	0	0	0	0
Jobs Lost-Stu	0	0	0	0	0	0	0
NET CHANGE-Stu	0	0	0	0	0	0	0
DIX, NJ (34201)							
	2006	2007	2008	2009	2010	2011	Total
Jobs Gained-Mil	0	0	178	0	0	0	178
Jobs Lost-Mil	0	0	0	0	0	0	0
NET CHANGE-Mil	0	0	178	0	0	0	178
Jobs Gained-Civ	0	0	224	0	0	0	224
Jobs Lost-Civ	0	0	0	0	0	0	0
NET CHANGE-Civ	0	0	224	0	0	0	224
Jobs Gained-Stu	0	0	0	0	0	0	0
Jobs Lost-Stu	0	0	0	0	0	0	0
NET CHANGE-Stu	0	0	0	0	0	0	0
Pitt USARC, Corapo	oli, PA						
	2006	2007	2008	2009	2010	2011	Total
Jobs Gained-Mil		0	0	0	0		0
Jobs Lost-Mil	0	0	119	0	0	0	119
NET CHANGE-Mil	0	0	-119	0	0	0	-119
Jobs Gained-Civ	0	0	-119	0	0	0	0
Jobs Lost-Civ	0	0	101	0	0	0	101
NET CHANGE-Civ	0	0	-101	0	0	0	-101
Jobs Gained-Stu	0	0	0	0	0	0	0
Jobs Lost-Stu	0	0	0	0	0	0	0
NET CHANGE-Stu	0	0	0	0	0	0	0
IVE I CHANGE DU	U	U	U	U	U	U	U

COBRA SUSTAINMENT/RECAP/BOS/HOUSING CHANGE REPORT (COBRA v6.10) - Page 2 Data As Of 04/25/2005 08:54:46, Report Created 04/29/2005 12:02:03 PM

Department : Army
Scenario File : J:\RECOMMENDATION DEVELOPMENT\REVIEW FINAL\Completed\Sent to OSD\USA-0167v3 USAR C2

NORTHEAST\USA-0167v3 USAR C2 NORTHEAST-Criterion 5-COBRA\USAR C2 NEOption 04_25.CBR

Option Pkg Name: USAR C2 North East

Fort Totten / Pyle	2006	2007	2008	2009	2010	2011	Total
Jobs Gained-Mil	0	0	0	0	0	0	0
Jobs Lost-Mil	0	0	75	0	0	0	75
NET CHANGE-Mil	0	0	-75	0	0	0	-75
Jobs Gained-Civ	0	0	0	0	0	0	0
Jobs Lost-Civ	0	0	74	0	0	0	74
NET CHANGE-Civ	0	0	-74	0	0	0	-74
Jobs Gained-Stu	0	0	0	0	0	0	0
Jobs Lost-Stu	0	0	0	0	0	0	0
NET CHANGE-Stu	0	0	0	0	0	0	0
Kilmer USARC, Edis	on, NJ						
	2006	2007	2008	2009	2010	2011	Total
Jobs Gained-Mil	0	0	0	0	0	0	0
Jobs Lost-Mil	0	0	23	0	0	0	23
NET CHANGE-Mil	0	0	-23	0	0	0	-23
Jobs Gained-Civ	0	0	0	0	0	0	0
Jobs Lost-Civ	0	0	21	0	0	0	21
NET CHANGE-Civ	0	0	-21	0	0	0	-21
Jobs Gained-Stu	0	0	0	0	0	0	0
Jobs Lost-Stu	0	0	0	0	0	0	0
NET CHANGE-Stu	0	0	0	0	0	0	0
Carpenter USARC, N	Y 2006	2007	2008	2009	2010	2011	Total
Taba Gainad Mil							
Jobs Gained-Mil	0	0	0	0	0	0	0
Jobs Lost-Mil	0	0	8	0	0	0	8
NET CHANGE-Mil	0	0	-8	0	0	0	-8
Jobs Gained-Civ	0	0	0	0	0	0	0
Jobs Lost-Civ NET CHANGE-Civ	0	0	1 -1	0	0	0	1 -1
	0	0	-1	0	0	0	-1
Jobs Gained-Stu	-	-		-	-	-	
Jobs Lost-Stu NET CHANGE-Stu	0 0	0	0	0	0	0	0
NET CHENCE Dea	Ü	Ü	· ·	· ·	· ·	Ü	Ü
FT Sheridan, IL	2006	0007	0000	2000	0010	0011	m - t - 1
	2006	2007	2008	2009	2010	2011	Total
Jobs Gained-Mil	0	0	0	0	0	0	0
Jobs Lost-Mil	0	0	17	0	0	0	17
NET CHANGE-Mil	0	0	-17	0	0	0	-17
Jobs Gained-Civ	0	0	0	0	0	0	0
Jobs Lost-Civ	0	0	17	0	0	0	17
NET CHANGE-Civ	0	0	-17	0	0	0	-17
Jobs Gained-Stu	0	0	0	0	0	0	0
Jobs Lost-Stu	0	0	0	0	0	0	0
NET CHANGE-Stu	0	0	0	0	0	0	0

COBRA SUSTAINMENT/RECAP/BOS/HOUSING CHANGE REPORT (COBRA v6.10) - Page 3 Data As Of 04/25/2005 08:54:46, Report Created 04/29/2005 12:02:04 PM

Department : Army
Scenario File : J:\RECOMMENDATION DEVELOPMENT\REVIEW FINAL\Completed\Sent to OSD\USA-0167v3 USAR C2

NORTHEAST\USA-0167v3 USAR C2 NORTHEAST-Criterion 5-COBRA\USAR C2 NEOption 04_25.CBR

Option Pkg Name: USAR C2 North East

McDonald USARC, J							
	2006	2007	2008	2009	2010	2011	Total
Taba Cainad Mil		0	0	0	0		
Jobs Gained-Mil	0	0	0	0	0	0	0
Jobs Lost-Mil							
NET CHANGE-Mil	0	0	0	0	0	0	0
Jobs Gained-Civ	0	0	0	0	0	0	0
Jobs Lost-Civ	0	0	0	0	0	0	0
NET CHANGE-Civ	0	0	0	0	0	0	0
Jobs Gained-Stu	0	0	0	0	0	0	0
Jobs Lost-Stu	0	0	0	0	0	0	0
NET CHANGE-Stu	0	0	0	0	0	0	0
Lakehurst NAS, NJ	(N48588)						
,,	2006	2007	2008	2009	2010	2011	Total
Jobs Gained-Mil	0	0	0	0	0	0	0
Jobs Lost-Mil	0	0	0	0	0	0	0
NET CHANGE-Mil	0	0	0	0	0	0	0
Jobs Gained-Civ	0	0	0	0	0	0	0
Jobs Lost-Civ	0	0	0	0	0	0	0
NET CHANGE-Civ	0	0	0	0	0	0	0
Jobs Gained-Stu	0	0	0	0	0	0	0
Jobs Lost-Stu	0	0	0	0	0	0	0
NET CHANGE-Stu	0	0	0	0	0	0	0
NET CHANGE-Scu	O	O	O	0	0	O	0
Muller USARC Bron	x. NY						
Marier obline bron	2006	2007	2008	2009	2010	2011	Total
Jobs Gained-Mil	0	0	0	0	0	0	0
Jobs Lost-Mil	0	0	0	0	0	0	0
NET CHANGE-Mil	0	0	0	0	0	0	0
Jobs Gained-Civ	0	0	0	0	0	0	0
Jobs Lost-Civ	0	0	0	0	0	0	0
NET CHANGE-Civ	0	0	0	0	0	0	0
Jobs Gained-Stu	0	0	0	0	0	0	0
Jobs Lost-Stu	0	0	0	0	0	0	0
NET CHANGE-Stu	0	0	0	0	0	0	0
NET CHENCE SCA	· ·	Ü	Ü	Ü	Ü	· ·	Ü
Fort Tilden USARC	Ou. NY						
	2006	2007	2008	2009	2010	2011	Total
Jobs Gained-Mil	0	0	0	0	0	0	0
Jobs Lost-Mil	0	0	0	0	0	0	0
NET CHANGE-Mil	0	0	0	0	0	0	0
Jobs Gained-Civ	0	0	0	0	0	0	0
Jobs Lost-Civ	0	0	0	0	0	0	0
NET CHANGE-Civ	0	0	0	0	0	0	0
Jobs Gained-Stu	0	0	0	0	0	0	0
Jobs Lost-Stu	0	0	0	0	0	0	0
NET CHANGE-Stu	0	0	0	0	0	0	0

COBRA SUSTAINMENT/RECAP/BOS/HOUSING CHANGE REPORT (COBRA v6.10) - Page 4 Data As Of 04/25/2005 08:54:46, Report Created 04/29/2005 12:02:04 PM

Department : Army
Scenario File : J:\RECOMMENDATION DEVELOPMENT\REVIEW FINAL\Completed\Sent to OSD\USA-0167v3 USAR C2

NORTHEAST\USA-0167v3 USAR C2 NORTHEAST-Criterion 5-COBRA\USAR C2 NEOption 04_25.CBR

Option Pkg Name: USAR C2 North East

Std Fctrs File : D:\Army COBRA 6.10\BRAC2005.SFF

47th Regt(Marcy), NY

rem negethare,,	2006	2007	2008	2009	2010	2011	Total
Jobs Gained-Mil	0	0	0	0	0	0	0
Jobs Lost-Mil	0	0	0	0	0	0	0
NET CHANGE-Mil	0	0	0	0	0	0	0
Jobs Gained-Civ	0	0	0	0	0	0	0
Jobs Lost-Civ	0	0	0	0	0	0	0
NET CHANGE-Civ	0	0	0	0	0	0	0
Jobs Gained-Stu	0	0	0	0	0	0	0
Jobs Lost-Stu	0	0	0	0	0	0	0
NET CHANGE-Stu	0	0	0	0	0	0	0
Brooklyn (Bedford)	, NY						
	2006	2007	2008	2009	2010	2011	Total
Jobs Gained-Mil	0	0	0	0	0	0	0
Jobs Lost-Mil	0	0	0	0	0	0	0
NET CHANGE-Mil	0	0	0	0	0	0	0
Jobs Gained-Civ	0	0	0	0	0	0	0
Jobs Lost-Civ	0	0	0	0	0	0	0
NET CHANGE-Civ	0	0	0	0	0	0	0
Jobs Gained-Stu	0	0	0	0	0	0	0
Jobs Lost-Stu	0	0	0	0	0	0	0
NET CHANGE-Stu	0	0	0	0	0	0	0

COBRA INPUT DATA REPORT (COBRA v6.10)

Data As Of 04/25/2005 08:54:46, Report Created 04/29/2005 12:01:57 PM

Department : Army

Scenario File : J:\RECOMMENDATION DEVELOPMENT\REVIEW FINAL\Completed\Sent to OSD\USA-0167v3 USAR C2

NORTHEAST\USA-0167v3 USAR C2 NORTHEAST-Criterion 5-COBRA\USAR C2 NEOption 04_25.CBR

Option Pkg Name: USAR C2 North East

Std Fctrs File : D:\Army COBRA 6.10\BRAC2005.SFF

INPUT SCREEN ONE - GENERAL SCENARIO INFORMATION

Model Year One : FY 2006

Model does Time-Phasing of Construction/Shutdown: No

Base Name, ST (Code) Strategy: ______ HAMILTON, NY (36352) Realignment KELLY SPT CTR, PA (42624) Closes in FY 2008 DIX, NJ (34201) Realignment Realignment Pitt USARC, Corapoli, PA Fort Totten / Pyle, NY Realignment Closes in FY 2008 Kilmer USARC, Edison, NJ Carpenter USARC, NY Closes in FY 2008 Closes in FY 2008 Realignment FT Sheridan, IL McDonald USARC, Jama, NY Lakehurst NAS, NJ (N48588) Muller USARC Bronx, NY Closes in FY 2008 Fort Tilden USARC Qu, NY Closes in FY 2008 47th Regt(Marcy), NY Closes in FY 2008 Brooklyn (Bedford), NY Closes in FY 2008

INPUT SCREEN TWO - DISTANCE TABLE

(Only shows distances where personnel or equipment are moving)

Point A:	Point B:	Distance:
DIX, NJ (34201)	Pitt USARC, Corapoli, PA	353 mi
DIX, NJ (34201)	Fort Totten / Pyle, NY	87 mi
DIX, NJ (34201)	Kilmer USARC, Edison, NJ	45 mi
DIX, NJ (34201)	FT Sheridan, IL	834 mi

INPUT SCREEN THREE - MOVEMENT TABLE

Transfers from Pitt USARC, Corapoli, PA to DIX, NJ (34201)

	2006	2007	2008	2009	2010	2011
Officer Positions:	0	0	22	0	0	0
Enlisted Positions:	0	0	37	0	0	0
Civilian Positions:	0	0	50	0	0	0
Student Positions:	0	0	0	0	0	0
NonVeh Missn Eqpt(tons):	0	0	10	0	0	0
Suppt Eqpt (tons):	0	0	0	0	0	0
Mil Light Vehic (tons):	0	0	0	0	0	0
Heavy/Spec Vehic (tons):	0	0	0	0	0	0

COBRA INPUT DATA REPORT (COBRA v6.10) - Page 2 Data As Of 04/25/2005 08:54:46, Report Created 04/29/2005 12:01:57 PM

Department : Army

Scenario File : J:\RECOMMENDATION DEVELOPMENT\REVIEW FINAL\Completed\Sent to OSD\USA-0167v3 USAR C2

NORTHEAST\USA-0167v3 USAR C2 NORTHEAST-Criterion 5-COBRA\USAR C2 NEOption 04_25.CBR

Option Pkg Name: USAR C2 North East

Std Fctrs File : D:\Army COBRA 6.10\BRAC2005.SFF

INPUT SCREEN THREE - MOVEMENT TABLE

Transfers from Fort Totten / Pyle, NY to DIX, NJ (34201)

	2006	2007	2008	2009	2010	2011
Officer Positions:	0	0	19	0	0	0
Enlisted Positions:	0	0	19	0	0	0
Civilian Positions:	0	0	20	0	0	0
Student Positions:	0	0	0	0	0	0
NonVeh Missn Eqpt(tons):	0	0	0	0	0	0
Suppt Eqpt (tons):	0	0	0	0	0	0
Mil Light Vehic (tons):	0	0	0	0	0	0
Heavy/Spec Vehic (tons):	0	0	0	0	0	0

Transfers from Kilmer USARC, Edison, NJ to DIX, NJ (34201)

	2006	2007	2008	2009	2010	2011
Officer Positions:	0	0	11	0	0	0
Enlisted Positions:	0	0	12	0	0	0
Civilian Positions:	0	0	21	0	0	0
Student Positions:	0	0	0	0	0	0
NonVeh Missn Eqpt(tons):	0	0	0	0	0	0
Suppt Eqpt (tons):	0	0	0	0	0	0
Mil Light Vehic (tons):	0	0	0	0	0	0
Heavy/Spec Vehic (tons):	0	0	0	0	0	0

Transfers from FT Sheridan, IL to DIX, NJ (34201)

2006	2007	2008	2009	2010	2011
0	0	8	0	0	0
0	0	9	0	0	0
0	0	17	0	0	0
0	0	0	0	0	0
0	0	0	0	0	0
0	0	0	0	0	0
0	0	0	0	0	0
0	0	0	0	0	0
	2006 0 0 0 0 0 0 0	2006 2007 0 0 0 0 0 0 0 0 0 0 0 0 0 0 0 0 0	2006 2007 2008 0 0 8 0 0 9 0 0 17 0 0 0 0 0 0 0 0 0 0 0 0 0 0 0 0 0 0 0 0 0 0 0 0 0 0 0 0 0 0	2006 2007 2008 2009 0 0 8 0 0 0 9 0 0 0 17 0 0 0 0 0 0 0 0 0 0 0 0 0 0 0 0 0 0 0 0 0 0 0 0 0 0 0 0 0 0 0 0 0	2006 2007 2008 2009 2010 0 0 8 0 0 0 0 9 0 0 0 0 17 0 0 0 0 0 0 0 0 0 0 0 0 0 0 0 0 0 0 0 0 0 0 0 0 0 0 0 0 0 0 0 0 0 0 0 0 0

INPUT SCREEN FOUR - STATIC BASE INFORMATION

Name: HAMILTON, NY (36352)

		_			
Total Officer Employees:	35	Base Service	(for BOS	S/Sust):	Army
Total Enlisted Employees:	592	Total Sustai	nment(\$K/	/Year):	4,138
Total Student Employees:	0	Sustain Payr	oll (\$K/Y	(ear):	0
Total Civilian Employees:	377	BOS Non-Payr	oll (\$K/Y	/ear):	9,807
Accomp Mil not Receiving BA	H: 0.0%	BOS Payroll	(\$K/Year)):	8,694
Officer Housing Units Avail	: 0	Family Housi	ng (\$K/Ye	ear):	0
Enlisted Housing Units Avai	1: 0	Installation	PRV(\$K):	:	253,372
Starting Facilities(KSF):	1,597	Svc/Agcy Rec	ap Rate ((Years):	103
Officer BAH (\$/Month):	2,069	Homeowner As	sistance	Program:	No
Enlisted BAH (\$/Month):	1,553				
Civ Locality Pay Factor:	1.193	TRICARE	In-Pat	Out-Pat	
Area Cost Factor:	1.36		Admits	Visits	Prescrip
Per Diem Rate (\$/Day):	167	CostFactor 5	,128.00	83.00	25.86
Freight Cost (\$/Ton/Mile):	0.33	Actv MTF	0	3,411	3,217
Vehicle Cost (\$/Lift/Mile):	4.84	Actv Purch	292	13,209	
Latitude:	40.583330	Retiree	0	244	1,476
Longitude:	-74.033330	Retiree65+	0	14	4,477

COBRA INPUT DATA REPORT (COBRA v6.10) - Page 3 Data As Of 04/25/2005 08:54:46, Report Created 04/29/2005 12:01:57 PM

Department : Army
Scenario File : J:\RECOMMENDATION DEVELOPMENT\REVIEW FINAL\Completed\Sent to OSD\USA-0167v3 USAR C2

NORTHEAST\USA-0167v3 USAR C2 NORTHEAST-Criterion 5-COBRA\USAR C2 NEOption 04_25.CBR

Option Pkg Name: USAR C2 North East

Std Fctrs File : D:\Army COBRA 6.10\BRAC2005.SFF

INPUT SCREEN FOUR - STATIC BASE INFORMATION

Name: KELLY SPT CTR, PA (42624)

Total Officer Employees:	34	Base Servic	e (for BC	S/Sust):	Army
Total Enlisted Employees:	138	Total Susta	inment(\$K	:/Year	1,029
Total Student Employees:	0	Sustain Pay	roll (\$K/	Year):	804
Total Civilian Employees:	135	BOS Non-Pay	roll (\$K/	Year):	2,140
Accomp Mil not Receiving BA	AH: 0.0%	BOS Payroll	(\$K/Year	:):	4,825
Officer Housing Units Avail	l: 0	Family Hous	ing (\$K/Y	(ear):	0
Enlisted Housing Units Avai	il: 0	Installatio	n PRV(\$K)	:	66,306
Starting Facilities(KSF):	572	Svc/Agcy Re	cap Rate	(Years):	103
Officer BAH (\$/Month):	1,134	Homeowner A	ssistance	Program	: No
Enlisted BAH (\$/Month):	962				
Civ Locality Pay Factor:	1.109	TRICARE	In-Pat	Out-Pat	
Area Cost Factor:	0.99		Admits	Visits	Prescrip
Per Diem Rate (\$/Day):	134	CostFactor	0.00	0.00	0.00
Freight Cost (\$/Ton/Mile):	0.33	Actv MTF	0	0	0
Vehicle Cost (\$/Lift/Mile)	: 4.84	Actv Purch	0	0	
Latitude:	40.398060	Retiree	0	0	0
Longitude:	-80.168890	Retiree65+	0	0	0

Name: DIX, NJ (34201)

Total Officer Employees:	124	Base Servi	ce (for BO	S/Sust):	Army
Total Enlisted Employees:	1,021	Total Susta	ainment(\$K	/Year):	23,632
Total Student Employees:	217	Sustain Pay	roll (\$K/	Year):	1,367
Total Civilian Employees:	899	BOS Non-Pay	roll (\$K/	Year):	49,890
Accomp Mil not Receiving BA	H: 78.0%	BOS Payrol	l (\$K/Year):	53,625
Officer Housing Units Avail	: 16	Family Hous	sing (\$K/Y	ear):	1,459
Enlisted Housing Units Avai	1: 91	Installatio	on PRV(\$K)	:	1,995,032
Starting Facilities(KSF):	5,617	Svc/Agcy Re	ecap Rate	(Years):	103
Officer BAH (\$/Month):	1,707	Homeowner A	Assistance	Program	: No
Enlisted BAH (\$/Month):	1,348				
Civ Locality Pay Factor:	1.154	TRICARE	In-Pat	Out-Pat	
Area Cost Factor:	1.15		Admits	Visits	Prescrip
Per Diem Rate (\$/Day):	121	CostFactor	6,359.00	121.00	50.51
Freight Cost (\$/Ton/Mile):	0.33	Actv MTF	0	4,670	7,197
Vehicle Cost (\$/Lift/Mile):	4.84	Actv Purch	224	9,598	
Latitude:	40.016670	Retiree	0	1,190	1,187
Longitude:	-74.866670	Retiree65+	0	28	12

COBRA INPUT DATA REPORT (COBRA v6.10) - Page 4 Data As Of 04/25/2005 08:54:46, Report Created 04/29/2005 12:01:57 PM

Department : Army
Scenario File : J:\RECOMMENDATION DEVELOPMENT\REVIEW FINAL\Completed\Sent to OSD\USA-0167v3 USAR C2

NORTHEAST\USA-0167v3 USAR C2 NORTHEAST-Criterion 5-COBRA\USAR C2 NEOption 04_25.CBR

Option Pkg Name: USAR C2 North East

Std Fctrs File : D:\Army COBRA 6.10\BRAC2005.SFF

INPUT SCREEN FOUR - STATIC BASE INFORMATION

Name: Pitt USARC, Corapoli, PA

Total Officer Employees:	45	Base Service	e (for BC	S/Sust):	Army
Total Enlisted Employees:	74	Total Sustai	inment(\$K	:/Year):	614
Total Student Employees:	0	Sustain Payr	coll (\$K/	Year):	0
Total Civilian Employees:	101	BOS Non-Payr	coll (\$K/	Year):	0
Accomp Mil not Receiving BAH	: 0.0%	BOS Payroll	(\$K/Year	·):	0
Officer Housing Units Avail:	0	Family Housi	ing (\$K/Y	(ear):	0
Enlisted Housing Units Avail	: 0	Installation	n PRV(\$K)	:	24,727
Starting Facilities(KSF):	149	Svc/Agcy Red	cap Rate	(Years):	103
Officer BAH (\$/Month):	0	Homeowner As	ssistance	Program	No
Enlisted BAH (\$/Month):	0				
Civ Locality Pay Factor:	1.129	TRICARE	In-Pat	Out-Pat	
Area Cost Factor:	0.96		Admits	Visits	Prescrip
Per Diem Rate (\$/Day):	0	CostFactor	0.00	0.00	0.00
Freight Cost (\$/Ton/Mile):	0.33	Actv MTF	0	0	0
Vehicle Cost (\$/Lift/Mile):	0.00	Actv Purch	0	0	
Latitude:	0.000000	Retiree	0	0	0
Longitude:	0.000000	Retiree65+	0	0	0

Name: Fort Totten / Pyle, NY

Total Officer Employees:	30	Base Service	e (for BO	S/Sust):	Army
Total Enlisted Employees:	45	Total Susta:	inment(\$K	/Year):	1,308
Total Student Employees:	0	Sustain Pay	roll (\$K/	Year):	0
Total Civilian Employees:	74	BOS Non-Pays	roll (\$K/	Year):	0
Accomp Mil not Receiving BAH	: 0.0%	BOS Payroll	(\$K/Year	·):	0
Officer Housing Units Avail:	0	Family Hous:	ing (\$K/Y	ear):	0
Enlisted Housing Units Avail	: 0	Installation	n PRV(\$K)	:	52,663
Starting Facilities(KSF):	231	Svc/Agcy Red	cap Rate	(Years):	103
Officer BAH (\$/Month):	0	Homeowner As	ssistance	Program	: No
Enlisted BAH (\$/Month):	0				
Civ Locality Pay Factor:	1.190	TRICARE	In-Pat	Out-Pat	
Area Cost Factor:	1.36		Admits	Visits	Prescrip
Per Diem Rate (\$/Day):	0	CostFactor	0.00	0.00	0.00
Freight Cost (\$/Ton/Mile):	0.33	Actv MTF	0	0	0
<pre>Vehicle Cost (\$/Lift/Mile):</pre>	0.00	Actv Purch	0	0	
Latitude:	0.000000	Retiree	0	0	0
Longitude:	0.000000	Retiree65+	0	0	0

COBRA INPUT DATA REPORT (COBRA v6.10) - Page 5 Data As Of 04/25/2005 08:54:46, Report Created 04/29/2005 12:01:57 PM

Department : Army
Scenario File : J:\RECOMMENDATION DEVELOPMENT\REVIEW FINAL\Completed\Sent to OSD\USA-0167v3 USAR C2

NORTHEAST\USA-0167v3 USAR C2 NORTHEAST-Criterion 5-COBRA\USAR C2 NEOption 04_25.CBR

Option Pkg Name: USAR C2 North East

Std Fctrs File : D:\Army COBRA 6.10\BRAC2005.SFF

INPUT SCREEN FOUR - STATIC BASE INFORMATION

Name: Kilmer USARC, Edison, NJ

Total Officer Employees:	11	Base Service	e (for BO	S/Sust):	Army
Total Enlisted Employees:	12	Total Susta:	inment(\$K	/Year):	461
Total Student Employees:	0	Sustain Payı	roll (\$K/	Year):	0
Total Civilian Employees:	21	BOS Non-Payı	roll (\$K/	Year):	0
Accomp Mil not Receiving BAH	: 0.0%	BOS Payroll	(\$K/Year	·):	0
Officer Housing Units Avail:	0	Family Hous:	ing (\$K/Y	ear):	0
Enlisted Housing Units Avail	: 0	Installation	n PRV(\$K)	:	18,532
Starting Facilities(KSF):	97	Svc/Agcy Red	cap Rate	(Years):	103
Officer BAH (\$/Month):	0	Homeowner As	ssistance	Program	No
Enlisted BAH (\$/Month):	0				
Civ Locality Pay Factor:	1.210	TRICARE	In-Pat	Out-Pat	
Area Cost Factor:	1.14		Admits	Visits	Prescrip
Per Diem Rate (\$/Day):	0	CostFactor	0.00	0.00	0.00
Freight Cost (\$/Ton/Mile):	0.33	Actv MTF	0	0	0
Vehicle Cost (\$/Lift/Mile):	0.00	Actv Purch	0	0	
Latitude:	0.000000	Retiree	0	0	0
Longitude:	0.000000	Retiree65+	0	0	0

Name: Carpenter USARC, NY

Total Officer Employees:	3	Base Service (for BOS/Sust):	Army
Total Enlisted Employees:	5	Total Sustainment(\$K/Year):	62
Total Student Employees:	0	Sustain Payroll (\$K/Year):	0
Total Civilian Employees:	1	BOS Non-Payroll (\$K/Year):	0
Accomp Mil not Receiving BAH:	0.0%	BOS Payroll (\$K/Year):	0
Officer Housing Units Avail:	0	Family Housing (\$K/Year):	0
Enlisted Housing Units Avail:	0	<pre>Installation PRV(\$K):</pre>	2,511
Starting Facilities(KSF):	14	Svc/Agcy Recap Rate (Years):	103
Officer BAH (\$/Month):	0	Homeowner Assistance Program:	No
Enlisted BAH (\$/Month):	0		
Cir Logality Day Factor:	1 100	TRICARE IN Dat Out Dat	

Civ Locality Pay Factor:	1.190	TRICARE	In-Pat	Out-Pat	
Area Cost Factor:	1.07		Admits	Visits	Prescrip
Per Diem Rate (\$/Day):	0	CostFactor	0.00	0.00	0.00
Freight Cost (\$/Ton/Mile):	0.33	Actv MTF	0	0	0
Vehicle Cost (\$/Lift/Mile):	0.00	Actv Purch	0	0	
Latitude:	0.00000	Retiree	0	0	0
Longitude:	0.000000	Retiree65+	0	0	0

COBRA INPUT DATA REPORT (COBRA v6.10) - Page 6 Data As Of 04/25/2005 08:54:46, Report Created 04/29/2005 12:01:57 PM

Department : Army
Scenario File : J:\RECOMMENDATION DEVELOPMENT\REVIEW FINAL\Completed\Sent to OSD\USA-0167v3 USAR C2

NORTHEAST\USA-0167v3 USAR C2 NORTHEAST-Criterion 5-COBRA\USAR C2 NEOption 04_25.CBR

Option Pkg Name: USAR C2 North East

Std Fctrs File : D:\Army COBRA 6.10\BRAC2005.SFF

INPUT SCREEN FOUR - STATIC BASE INFORMATION

Name: FT Sheridan, IL

Total Officer Employees:	8	Base Service	e (for BO	S/Sust):	Army
Total Enlisted Employees:	9	Total Susta:	inment(\$K	/Year):	1,596
Total Student Employees:	0	Sustain Pay	roll (\$K/	Year):	0
Total Civilian Employees:	17	BOS Non-Pay	roll (\$K/	Year):	0
Accomp Mil not Receiving BAH:	0.0%	BOS Payroll	(\$K/Year	·):	0
Officer Housing Units Avail:	0	Family Hous:	ing (\$K/Y	ear):	0
Enlisted Housing Units Avail:	: 0	Installation	n PRV(\$K)	:	64,221
Starting Facilities(KSF):	299	Svc/Agcy Red	cap Rate	(Years):	103
Officer BAH (\$/Month):	0	Homeowner As	ssistance	Program	: No
Enlisted BAH (\$/Month):	0				
Civ Locality Pay Factor:	1.197	TRICARE	In-Pat	Out-Pat	
Area Cost Factor:	1.28		Admits	Visits	Prescrip
Per Diem Rate (\$/Day):	0	CostFactor	0.00	0.00	0.00
Freight Cost (\$/Ton/Mile):	0.33	Actv MTF	0	0	0
Vehicle Cost (\$/Lift/Mile):	0.00	Actv Purch	0	0	
Latitude:	0.000000	Retiree	0	0	0
Longitude:	0.000000	Retiree65+	0	0	0

Name: McDonald USARC, Jama, NY

Total Officer Employees:	0	Base Service (for BOS/Sust):	Army
Total Enlisted Employees:	0	Total Sustainment(\$K/Year):	236
Total Student Employees:	0	Sustain Payroll (\$K/Year):	0
Total Civilian Employees:	0	BOS Non-Payroll (\$K/Year):	0
Accomp Mil not Receiving BAH:	0.0%	BOS Payroll (\$K/Year):	0
Officer Housing Units Avail:	0	Family Housing (\$K/Year):	0
Enlisted Housing Units Avail:	0	<pre>Installation PRV(\$K):</pre>	9,491
Starting Facilities(KSF):	38	Svc/Agcy Recap Rate (Years):	103
Officer BAH (\$/Month):	0	Homeowner Assistance Program:	No
Enlisted BAH (\$/Month):	0		
Civ Locality Pay Factor:	1.190	TRICARE In-Pat Out-Pat	

Civ Locality Pay Factor: Area Cost Factor:	1.190	TRICARE		Out-Pat	Prescrip
Per Diem Rate (\$/Day):	0	CostFactor	0.00	0.00	0.00
Freight Cost (\$/Ton/Mile):	0.33	Actv MTF	0.00	0	0
Vehicle Cost (\$/Lift/Mile):	0.00	Actv Purch	0	0	
Latitude:	0.000000	Retiree	0	0	0
Longitude:	0.000000	Retiree65+	0	0	0

COBRA INPUT DATA REPORT (COBRA v6.10) - Page 7 Data As Of 04/25/2005 08:54:46, Report Created 04/29/2005 12:01:57 PM

Department : Army
Scenario File : J:\RECOMMENDATION DEVELOPMENT\REVIEW FINAL\Completed\Sent to OSD\USA-0167v3 USAR C2

NORTHEAST\USA-0167v3 USAR C2 NORTHEAST-Criterion 5-COBRA\USAR C2 NEOption 04_25.CBR

Option Pkg Name: USAR C2 North East

Std Fctrs File : D:\Army COBRA 6.10\BRAC2005.SFF

INPUT SCREEN FOUR - STATIC BASE INFORMATION

Name: Lakehurst NAS, NJ (N48588)

Total Officer Employees:	0	Base Service	e (for BO	S/Sust):	Army
Total Enlisted Employees:	0	Total Susta:	inment(\$K	/Year):	0
Total Student Employees:	0	Sustain Payı	coll (\$K/	Year):	0
Total Civilian Employees:	0	BOS Non-Payı	coll (\$K/	Year):	0
Accomp Mil not Receiving BAH	: 0.0%	BOS Payroll	(\$K/Year):	0
Officer Housing Units Avail:	0	Family Hous:	ing (\$K/Y	ear):	0
Enlisted Housing Units Avail	: 0	Installation	n PRV(\$K)	:	0
Starting Facilities(KSF):	0	Svc/Agcy Red	cap Rate	(Years):	0
Officer BAH (\$/Month):	0	Homeowner As	ssistance	Program	No
Enlisted BAH (\$/Month):	0				
Civ Locality Pay Factor:	0.000	TRICARE	In-Pat	Out-Pat	
Area Cost Factor:	0.00		Admits	Visits	Prescrip
Per Diem Rate (\$/Day):	0	CostFactor	0.00	0.00	0.00
Freight Cost (\$/Ton/Mile):	0.00	Actv MTF	0	0	0
Vehicle Cost (\$/Lift/Mile):	0.00	Actv Purch	0	0	
Latitude:	0.000000	Retiree	0	0	0
Longitude:	0.000000	Retiree65+	0	0	0

Name: Muller USARC Bronx, NY

Total Officer Employees:	0	Base Service (for BOS/Sust):	Army
Total Enlisted Employees:	0	Total Sustainment(\$K/Year):	341
Total Student Employees:	0	Sustain Payroll (\$K/Year):	0
Total Civilian Employees:	0	BOS Non-Payroll (\$K/Year):	0
Accomp Mil not Receiving BAH:	0.0%	BOS Payroll (\$K/Year):	0
Officer Housing Units Avail:	0	Family Housing (\$K/Year):	0
Enlisted Housing Units Avail:	0	<pre>Installation PRV(\$K):</pre>	13,737
Starting Facilities(KSF):	55	Svc/Agcy Recap Rate (Years):	103
Officer BAH (\$/Month):	0	Homeowner Assistance Program:	No
Enlisted BAH (\$/Month):	0		
Civ Locality Pay Factor:	1.190	TRICARE In-Pat Out-Pat	

Civ Locality Pay Factor:	1.190	TRICARE	In-Pat	Out-Pat	
Area Cost Factor:	1.49		Admits	Visits	Prescrip
Per Diem Rate (\$/Day):	0	CostFactor	0.00	0.00	0.00
Freight Cost (\$/Ton/Mile):	0.00	Actv MTF	0	0	0
Vehicle Cost (\$/Lift/Mile):	0.00	Actv Purch	0	0	
Latitude:	0.000000	Retiree	0	0	0
Longitude:	0.00000	Retiree65+	0	0	0

COBRA INPUT DATA REPORT (COBRA v6.10) - Page 8 Data As Of 04/25/2005 08:54:46, Report Created 04/29/2005 12:01:57 PM

Department : Army
Scenario File : J:\RECOMMENDATION DEVELOPMENT\REVIEW FINAL\Completed\Sent to OSD\USA-0167v3 USAR C2

NORTHEAST\USA-0167v3 USAR C2 NORTHEAST-Criterion 5-COBRA\USAR C2 NEOption 04_25.CBR

Option Pkg Name: USAR C2 North East

Std Fctrs File : D:\Army COBRA 6.10\BRAC2005.SFF

INPUT SCREEN FOUR - STATIC BASE INFORMATION

Name: Fort Tilden USARC Qu, NY

Total Officer Employees:	0	Base Service	e (for BO	S/Sust):	Army
Total Enlisted Employees:	0	Total Sustai	lnment(\$K	/Year):	168
Total Student Employees:	0	Sustain Payr	coll (\$K/	Year):	0
Total Civilian Employees:	0	BOS Non-Payr	coll (\$K/	Year):	0
Accomp Mil not Receiving BAH	0.0%	BOS Payroll	(\$K/Year	·):	0
Officer Housing Units Avail:	0	Family Housi	lng (\$K/Y	[ear):	0
Enlisted Housing Units Avail	: 0	Installation	n PRV(\$K)	:	6,744
Starting Facilities(KSF):	27	Svc/Agcy Rec	cap Rate	(Years):	103
Officer BAH (\$/Month):	0	Homeowner As	ssistance	Program	No
Enlisted BAH (\$/Month):	0				
Civ Locality Pay Factor:	1.190	TRICARE	In-Pat	Out-Pat	
Area Cost Factor:	1.49		Admits	Visits	Prescrip
Per Diem Rate (\$/Day):	0	CostFactor	0.00	0.00	0.00
Freight Cost (\$/Ton/Mile):	0.00	Actv MTF	0	0	0
Vehicle Cost (\$/Lift/Mile):	0.00	Actv Purch	0	0	
Latitude:	0.000000	Retiree	0	0	0
Longitude:	0.000000	Retiree65+	0	0	0

Name: 47th Regt(Marcy), NY

Total Officer Employees:	0	Base Service (for BOS/Sust): Army
Total Enlisted Employees:	0	Total Sustainment(\$K/Year): 1,428
Total Student Employees:	0	Sustain Payroll (\$K/Year): 0
Total Civilian Employees:	0	BOS Non-Payroll (\$K/Year): 0
Accomp Mil not Receiving BAH:	0.0%	BOS Payroll (\$K/Year): 0
Officer Housing Units Avail:	0	Family Housing (\$K/Year): 0
Enlisted Housing Units Avail:	0	<pre>Installation PRV(\$K): 57,447</pre>
Starting Facilities(KSF):	230	Svc/Agcy Recap Rate (Years): 103
Officer BAH (\$/Month):	0	Homeowner Assistance Program: No
Enlisted BAH (\$/Month):	0	
Civ Locality Pay Factor:	1.190	TRICARE In-Pat Out-Pat
Area Cost Factor:	1.49	Admits Visits Prescrip

Civ Locality Pay Factor:	1.190	TRICARE	In-Pat	Out-Pat	
Area Cost Factor:	1.49		Admits	Visits	Prescrip
Per Diem Rate (\$/Day):	0	CostFactor	0.00	0.00	0.00
Freight Cost (\$/Ton/Mile):	0.00	Actv MTF	0	0	0
Vehicle Cost (\$/Lift/Mile):	0.00	Actv Purch	0	0	
Latitude:	0.00000	Retiree	0	0	0
Longitude:	0.00000	Retiree65+	0	0	0

COBRA INPUT DATA REPORT (COBRA v6.10) - Page 9 Data As Of 04/25/2005 08:54:46, Report Created 04/29/2005 12:01:57 PM

Department : Army
Scenario File : J:\RECOMMENDATION DEVELOPMENT\REVIEW FINAL\Completed\Sent to OSD\USA-0167v3 USAR C2

NORTHEAST\USA-0167v3 USAR C2 NORTHEAST-Criterion 5-COBRA\USAR C2 NEOption 04_25.CBR

Option Pkg Name: USAR C2 North East

Std Fctrs File : D:\Army COBRA 6.10\BRAC2005.SFF

INPUT SCREEN FOUR - STATIC BASE INFORMATION

Name: Brooklyn (Bedford), NY

Total Officer Employees:	0	Base Service	e (for BO	S/Sugt):	Army
Total Enlisted Employees:	0	Total Susta:	•	. ,	1,428
Total Student Employees:	0	Sustain Pay			0
Total Civilian Employees:	0	BOS Non-Pay			0
Accomp Mil not Receiving BAH	: 0.0%	BOS Payroll	(\$K/Year):	0
Officer Housing Units Avail:	0	Family Hous:	ing (\$K/Y	ear):	0
Enlisted Housing Units Avail	: 0	Installation	n PRV(\$K)	:	57,447
Starting Facilities(KSF):	200	Svc/Agcy Red	cap Rate	(Years):	103
Officer BAH (\$/Month):	0	Homeowner As	ssistance	Program	: No
Enlisted BAH (\$/Month):	0				
Civ Locality Pay Factor:	1.190	TRICARE	In-Pat	Out-Pat	
Area Cost Factor:	1.49		Admits	Visits	Prescrip
Per Diem Rate (\$/Day):	0	CostFactor	0.00	0.00	0.00
Freight Cost (\$/Ton/Mile):	0.00	Actv MTF	0	0	0
Vehicle Cost (\$/Lift/Mile):	0.00	Actv Purch	0	0	
Latitude:	0.000000	Retiree	0	0	0
Longitude:	0.000000	Retiree65+	0	0	0

INPUT SCREEN FIVE - DYNAMIC BASE INFORMATION

Name: HAMILTON, NY (36352)

	2006	2007	2008	2009	2010	2011
1-Time Unique Cost (\$K):	0	11,834	0	0	0	0
1-Time Unique Save (\$K):	0	0	0	0	0	0
1-Time Moving Cost (\$K):	0	0	0	0	0	0
1-Time Moving Save (\$K):	0	0	0	0	0	0
Env Non-MilCon Reqd(\$K):	155	0	0	0	0	0
Activ Mission Cost (\$K):	0	0	0	0	0	0
Activ Mission Save (\$K):	0	0	0	0	0	0
Misn Contract Start(\$K):	0	0	0	0	0	0
Misn Contract Term (\$K):	0	0	0	0	0	0
Supt Contract Term (\$K):	0	0	0	0	0	0
Misc Recurring Cost(\$K):	0	0	0	0	0	0
Misc Recurring Save(\$K):	0	0	0	0	0	0
One-Time IT Costs (\$K):	0	0	0	0	0	0
Construction Schedule(%):	0%	100%	0%	0%	0%	0%
Shutdown Schedule (%):	0%	100%	0%	0%	0%	0%
Misn Milcon Avoidnc(\$K):	0	0	0	0	0	0
Procurement Avoidnc(\$K):	0	0	0	0	0	0
MTF Closure Action:	None F	ac ShDn(KSF	'):	0 F	H ShDn:	0.000%

COBRA INPUT DATA REPORT (COBRA v6.10) - Page 10 Data As Of 04/25/2005 08:54:46, Report Created 04/29/2005 12:01:57 PM

Department : Army
Scenario File : J:\RECOMMENDATION DEVELOPMENT\REVIEW FINAL\Completed\Sent to OSD\USA-0167v3 USAR C2

NORTHEAST\USA-0167v3 USAR C2 NORTHEAST-Criterion 5-COBRA\USAR C2 NEOption 04_25.CBR

Option Pkg Name: USAR C2 North East

Std Fctrs File : D:\Army COBRA 6.10\BRAC2005.SFF

Name: KELLY SPT CTR, PA (42	2624) 2006	2007	2008	2009	2010	2011
1-Time Unique Cost (\$K):	0	0	0	0	0	0
1-Time Unique Save (\$K):	0	0	0	0	0	0
1-Time Moving Cost (\$K):	0	0	0	0	0	0
1-Time Moving Save (\$K):	0	0	0	0	0	0
Env Non-MilCon Regd(\$K):	0	550	0	0	0	0
Activ Mission Cost (\$K):	0	0	0	0	0	0
Activ Mission Save (\$K):	0	0	0	0	0	0
Misn Contract Start(\$K):	0	0	0	0	0	0
Misn Contract Term (\$K):	0	0	0	0	0	0
Supt Contract Term (\$K):	0	0	0	0	0	0
Misc Recurring Cost(\$K):	0	0	0	0	0	0
Misc Recurring Save(\$K):	0	0	0	0	0	0
One-Time IT Costs (\$K):	0	0	0	0	0	0
Construction Schedule(%):	0%	0%	100%	0%	0%	0%
Shutdown Schedule (%):	0%	0%	100%	0%	0%	0%
Misn Milcon Avoidnc(\$K):	0	0	0	0	0	0
Procurement Avoidnc(\$K):	0	0	0	0	0	0
MTF Closure Action:	None Fa	c ShDn(KS	F):	572	FH ShDn:	0.000%
Name: DIX, NJ (34201)						
	2006	2007	2008	2009	2010	2011
1-Time Unique Cost (\$K):	0	7,551	0	0	0	0
1-Time Unique Save (\$K):	0					
		0	0	0	0	0
1-Time Moving Cost (\$K):	0	0	0	0	0	0
1-Time Moving Save (\$K):	0	0	0	0	0	0
1-Time Moving Save (\$K): Env Non-MilCon Reqd(\$K):	0 0 250	0 0	0 0	0 0	0 0	0 0
1-Time Moving Save (\$K): Env Non-MilCon Reqd(\$K): Activ Mission Cost (\$K):	0 0 250 0	0 0 0 0	0 0 0 0	0 0 0 0	0 0 0	0 0 0
1-Time Moving Save (\$K): Env Non-MilCon Reqd(\$K): Activ Mission Cost (\$K): Activ Mission Save (\$K):	0 0 250 0	0 0 0 0	0 0 0 0	0 0 0 0	0 0 0 0	0 0 0 0
1-Time Moving Save (\$K): Env Non-MilCon Reqd(\$K): Activ Mission Cost (\$K): Activ Mission Save (\$K): Misn Contract Start(\$K):	0 0 250 0 0	0 0 0 0 0	0 0 0 0 0	0 0 0 0 0	0 0 0 0 0	0 0 0 0 0
1-Time Moving Save (\$K): Env Non-MilCon Reqd(\$K): Activ Mission Cost (\$K): Activ Mission Save (\$K): Misn Contract Start(\$K): Misn Contract Term (\$K):	0 0 250 0 0 0	0 0 0 0 0	0 0 0 0 0	0 0 0 0 0	0 0 0 0 0	0 0 0 0 0 0 0
1-Time Moving Save (\$K): Env Non-MilCon Reqd(\$K): Activ Mission Cost (\$K): Activ Mission Save (\$K): Misn Contract Start(\$K): Misn Contract Term (\$K): Supt Contract Term (\$K):	0 0 250 0 0 0	0 0 0 0 0 0	0 0 0 0 0 0	0 0 0 0 0 0	0 0 0 0 0 0	0 0 0 0 0 0
1-Time Moving Save (\$K): Env Non-MilCon Reqd(\$K): Activ Mission Cost (\$K): Activ Mission Save (\$K): Misn Contract Start(\$K): Misn Contract Term (\$K): Supt Contract Term (\$K): Misc Recurring Cost(\$K):	0 0 250 0 0 0 0	0 0 0 0 0 0 0	0 0 0 0 0 0 0	0 0 0 0 0 0 0 0 0 0 0	0 0 0 0 0 0 0	0 0 0 0 0 0 0
1-Time Moving Save (\$K): Env Non-MilCon Reqd(\$K): Activ Mission Cost (\$K): Activ Mission Save (\$K): Misn Contract Start(\$K): Misn Contract Term (\$K): Supt Contract Term (\$K): Misc Recurring Cost(\$K): Misc Recurring Save(\$K):	0 0 250 0 0 0 0 0	0 0 0 0 0 0 0 0	0 0 0 0 0 0 0	0 0 0 0 0 0 0	0 0 0 0 0 0 0	0 0 0 0 0 0 0
1-Time Moving Save (\$K): Env Non-MilCon Reqd(\$K): Activ Mission Cost (\$K): Activ Mission Save (\$K): Misn Contract Start(\$K): Misn Contract Term (\$K): Supt Contract Term (\$K): Misc Recurring Cost(\$K): Misc Recurring Save(\$K): One-Time IT Costs (\$K):	0 0 250 0 0 0 0 0	0 0 0 0 0 0 0 0	0 0 0 0 0 0 0 0	0 0 0 0 0 0 0 0	0 0 0 0 0 0 0 0	0 0 0 0 0 0 0 0
1-Time Moving Save (\$K): Env Non-MilCon Reqd(\$K): Activ Mission Cost (\$K): Activ Mission Save (\$K): Misn Contract Start(\$K): Misn Contract Term (\$K): Supt Contract Term (\$K): Misc Recurring Cost(\$K): Misc Recurring Save(\$K): One-Time IT Costs (\$K): Construction Schedule(\$):	0 0 250 0 0 0 0 0 0 0	0 0 0 0 0 0 0 0 0 0	0 0 0 0 0 0 0 0 0 0	0 0 0 0 0 0 0 0 0	0 0 0 0 0 0 0 0 0 0	0 0 0 0 0 0 0 0 0
1-Time Moving Save (\$K): Env Non-MilCon Reqd(\$K): Activ Mission Cost (\$K): Activ Mission Save (\$K): Misn Contract Start(\$K): Misn Contract Term (\$K): Supt Contract Term (\$K): Misc Recurring Cost(\$K): Misc Recurring Save(\$K): One-Time IT Costs (\$K): Construction Schedule(\$): Shutdown Schedule (\$):	0 0 250 0 0 0 0 0 0 0 0 0 0 0 0 0 0 0 0	0 0 0 0 0 0 0 0 0 0 0	0 0 0 0 0 0 0 0 0 0 0 0	0 0 0 0 0 0 0 0 0 0	0 0 0 0 0 0 0 0 0 0 0 0	0 0 0 0 0 0 0 0 0 0 0
1-Time Moving Save (\$K): Env Non-MilCon Reqd(\$K): Activ Mission Cost (\$K): Activ Mission Save (\$K): Misn Contract Start(\$K): Misn Contract Term (\$K): Supt Contract Term (\$K): Misc Recurring Cost(\$K): Misc Recurring Save(\$K): One-Time IT Costs (\$K): Construction Schedule(\$): Shutdown Schedule (\$): Misn Milcon Avoidnc(\$K):	0 0 250 0 0 0 0 0 0 0 0 0 0 0 0 0 0	0 0 0 0 0 0 0 0 0 0 0 0	0 0 0 0 0 0 0 0 0 0 0 0 0	0 0 0 0 0 0 0 0 0 0 0 0 0	0 0 0 0 0 0 0 0 0 0 0 0 0 0	0 0 0 0 0 0 0 0 0 0 0 0 0
1-Time Moving Save (\$K): Env Non-MilCon Reqd(\$K): Activ Mission Cost (\$K): Activ Mission Save (\$K): Misn Contract Start(\$K): Misn Contract Term (\$K): Supt Contract Term (\$K): Misc Recurring Cost(\$K): Misc Recurring Save(\$K): One-Time IT Costs (\$K): Construction Schedule(\$): Shutdown Schedule (\$):	0 0 250 0 0 0 0 0 0 0 0 0 0 0 0 0 0	0 0 0 0 0 0 0 0 0 0 0	0 0 0 0 0 0 0 0 0 0 0 0 0 0 0	000000000000000000000000000000000000000	0 0 0 0 0 0 0 0 0 0 0 0	0 0 0 0 0 0 0 0 0 0 0

COBRA INPUT DATA REPORT (COBRA v6.10) - Page 11 Data As Of 04/25/2005 08:54:46, Report Created 04/29/2005 12:01:57 PM

Department : Army
Scenario File : J:\RECOMMENDATION DEVELOPMENT\REVIEW FINAL\Completed\Sent to OSD\USA-0167v3 USAR C2

NORTHEAST\USA-0167v3 USAR C2 NORTHEAST-Criterion 5-COBRA\USAR C2 NEOption 04_25.CBR

Option Pkg Name: USAR C2 North East

Std Fctrs File : D:\Army COBRA 6.10\BRAC2005.SFF

Name: Pitt USARC, Corapoli,	PA 2006	2007	2008	2009	2010	2011
1-Time Unique Cost (\$K):	0	0	0	0	0	0
1-Time Unique Save (\$K):	0	0	0	0	0	0
1-Time Moving Cost (\$K):	0	0	0	0	0	0
1-Time Moving Save (\$K):	0	0	0	0	0	0
Env Non-MilCon Regd(\$K):	0	5	0	0	0	0
Activ Mission Cost (\$K):	0	0	0	0	0	0
Activ Mission Save (\$K):	0	0	0	0	0	0
Misn Contract Start(\$K):	0	0	0	0	0	0
Misn Contract Term (\$K):	0	0	0	0	0	0
Supt Contract Term (\$K):	0	0	0	0	0	0
Misc Recurring Cost(\$K):	0	0	0	0	0	0
Misc Recurring Save(\$K):	0	0	0	0	0	0
One-Time IT Costs (\$K):	0	0	0	0	0	0
Construction Schedule(%):	0%	100%	0%	0%	0%	0%
Shutdown Schedule (%):	0%	100%	0%	0%	0%	0%
Misn Milcon Avoidnc(\$K):	0	0	0	0	0	0
Procurement Avoidnc(\$K):	0	0	0	0	0	0
MTF Closure Action:	None Fa	c ShDn(KS	F):	0 F	'H ShDn:	0.000%
Name: Fort Totten / Pyle, N	1Y 2006 	2007	2008	2009	2010	2011
Name: Fort Totten / Pyle, N 1-Time Unique Cost (\$K):	2006			2009	2010 0	2011 0
•	2006					
1-Time Unique Cost (\$K):	2006 0	4,039				
1-Time Unique Cost (\$K): 1-Time Unique Save (\$K):	2006 0 0	4,039	0 0	0 0	0 0	0 0
1-Time Unique Cost (\$K): 1-Time Unique Save (\$K): 1-Time Moving Cost (\$K):	2006 0 0 0	4,039 0	 0 0 0	 0 0 0	0 0 0	 0 0 0
1-Time Unique Cost (\$K): 1-Time Unique Save (\$K): 1-Time Moving Cost (\$K): 1-Time Moving Save (\$K):	2006 0 0 0	4,039 0 0	 0 0 0 0	 0 0 0 0	 0 0 0 0	0 0 0 0
1-Time Unique Cost (\$K): 1-Time Unique Save (\$K): 1-Time Moving Cost (\$K): 1-Time Moving Save (\$K): Env Non-MilCon Reqd(\$K):	2006 0 0 0 0 250	4,039 0 0 0	0 0 0 0 0	0 0 0 0 0	0 0 0 0 0	0 0 0 0 0
1-Time Unique Cost (\$K): 1-Time Unique Save (\$K): 1-Time Moving Cost (\$K): 1-Time Moving Save (\$K): Env Non-MilCon Reqd(\$K): Activ Mission Cost (\$K):	2006 0 0 0 0 0 250	4,039 0 0 0 0	0 0 0 0 0 0	0 0 0 0 0 0	0 0 0 0 0	0 0 0 0 0
1-Time Unique Cost (\$K): 1-Time Unique Save (\$K): 1-Time Moving Cost (\$K): 1-Time Moving Save (\$K): Env Non-MilCon Reqd(\$K): Activ Mission Cost (\$K): Activ Mission Save (\$K):	2006 0 0 0 0 250 0	4,039 0 0 0 0 0	0 0 0 0 0 0	0 0 0 0 0 0	0 0 0 0 0 0	0 0 0 0 0 0
1-Time Unique Cost (\$K): 1-Time Unique Save (\$K): 1-Time Moving Cost (\$K): 1-Time Moving Save (\$K): Env Non-MilCon Reqd(\$K): Activ Mission Cost (\$K): Activ Mission Save (\$K): Misn Contract Start(\$K):	2006 0 0 0 0 0 250 0 0	4,039 0 0 0 0 0 0	0 0 0 0 0 0 0	0 0 0 0 0 0 0	0 0 0 0 0 0 0	0 0 0 0 0 0 0
1-Time Unique Cost (\$K): 1-Time Unique Save (\$K): 1-Time Moving Cost (\$K): 1-Time Moving Save (\$K): Env Non-MilCon Reqd(\$K): Activ Mission Cost (\$K): Activ Mission Save (\$K): Misn Contract Start(\$K): Misn Contract Term (\$K):	2006 0 0 0 0 250 0 0	4,039 0 0 0 0 0 0 0	0 0 0 0 0 0 0 0	 0 0 0 0 0 0 0 0	0 0 0 0 0 0 0	0 0 0 0 0 0 0
1-Time Unique Cost (\$K): 1-Time Unique Save (\$K): 1-Time Moving Cost (\$K): 1-Time Moving Save (\$K): Env Non-MilCon Reqd(\$K): Activ Mission Cost (\$K): Activ Mission Save (\$K): Misn Contract Start(\$K): Misn Contract Term (\$K): Supt Contract Term (\$K):	2006 0 0 0 0 250 0 0 0	4,039 0 0 0 0 0 0 0 0	0 0 0 0 0 0 0 0	0 0 0 0 0 0 0 0 0	0 0 0 0 0 0 0 0	0 0 0 0 0 0 0 0
1-Time Unique Cost (\$K): 1-Time Unique Save (\$K): 1-Time Moving Cost (\$K): 1-Time Moving Save (\$K): Env Non-MilCon Reqd(\$K): Activ Mission Cost (\$K): Activ Mission Save (\$K): Misn Contract Start(\$K): Misn Contract Term (\$K): Supt Contract Term (\$K): Misc Recurring Cost(\$K):	2006 0 0 0 0 250 0 0 0 0	4,039 0 0 0 0 0 0 0 0 0 0	 0 0 0 0 0 0 0 0 0	 0 0 0 0 0 0 0 0 0	0 0 0 0 0 0 0 0 0	0 0 0 0 0 0 0 0 0
1-Time Unique Cost (\$K): 1-Time Unique Save (\$K): 1-Time Moving Cost (\$K): 1-Time Moving Save (\$K): Env Non-MilCon Reqd(\$K): Activ Mission Cost (\$K): Activ Mission Save (\$K): Misn Contract Start(\$K): Misn Contract Term (\$K): Supt Contract Term (\$K): Misc Recurring Cost(\$K): Misc Recurring Save(\$K):	2006 0 0 0 0 250 0 0 0 0 0	4,039 0 0 0 0 0 0 0 0 0 0	 0 0 0 0 0 0 0 0 0	 0 0 0 0 0 0 0 0 0	0 0 0 0 0 0 0 0 0 0	0 0 0 0 0 0 0 0 0
1-Time Unique Cost (\$K): 1-Time Unique Save (\$K): 1-Time Moving Cost (\$K): 1-Time Moving Save (\$K): Env Non-MilCon Reqd(\$K): Activ Mission Cost (\$K): Activ Mission Save (\$K): Misn Contract Start(\$K): Misn Contract Term (\$K): Supt Contract Term (\$K): Misc Recurring Cost(\$K): Misc Recurring Save(\$K): One-Time IT Costs (\$K):	2006 0 0 0 0 250 0 0 0 0 0	4,039 0 0 0 0 0 0 0 0 0 0 0	 0 0 0 0 0 0 0 0 0 0	 0 0 0 0 0 0 0 0 0 0	0 0 0 0 0 0 0 0 0 0 0	0 0 0 0 0 0 0 0 0 0
1-Time Unique Cost (\$K): 1-Time Unique Save (\$K): 1-Time Moving Cost (\$K): 1-Time Moving Save (\$K): 1-Time Moving Save (\$K): Env Non-MilCon Reqd(\$K): Activ Mission Cost (\$K): Activ Mission Save (\$K): Misn Contract Start(\$K): Misn Contract Term (\$K): Supt Contract Term (\$K): Misc Recurring Cost(\$K): Misc Recurring Save(\$K): One-Time IT Costs (\$K): Construction Schedule(%):	2006 0 0 0 0 250 0 0 0 0 0 0	4,039 0 0 0 0 0 0 0 0 0 0 0 0	 0 0 0 0 0 0 0 0 0 0 0	 0 0 0 0 0 0 0 0 0 0 0	0 0 0 0 0 0 0 0 0 0 0	0 0 0 0 0 0 0 0 0 0 0 0
1-Time Unique Cost (\$K): 1-Time Unique Save (\$K): 1-Time Moving Cost (\$K): 1-Time Moving Save (\$K): 1-Time Moving Save (\$K): Env Non-MilCon Reqd(\$K): Activ Mission Cost (\$K): Activ Mission Save (\$K): Misn Contract Start(\$K): Misn Contract Term (\$K): Supt Contract Term (\$K): Misc Recurring Cost(\$K): Misc Recurring Save(\$K): One-Time IT Costs (\$K): Construction Schedule(\$): Shutdown Schedule (\$):	2006 0 0 0 0 250 0 0 0 0 0 0 0 0 0 0 0 0 0 0	4,039 0 0 0 0 0 0 0 0 0 0 0 0 0	 0 0 0 0 0 0 0 0 0 0 0 0 0	 0 0 0 0 0 0 0 0 0 0 0 0	0 0 0 0 0 0 0 0 0 0 0 0 0	0 0 0 0 0 0 0 0 0 0 0 0 0

COBRA INPUT DATA REPORT (COBRA v6.10) - Page 12 Data As Of 04/25/2005 08:54:46, Report Created 04/29/2005 12:01:58 PM

Department : Army
Scenario File : J:\RECOMMENDATION DEVELOPMENT\REVIEW FINAL\Completed\Sent to OSD\USA-0167v3 USAR C2

NORTHEAST\USA-0167v3 USAR C2 NORTHEAST-Criterion 5-COBRA\USAR C2 NEOption 04_25.CBR

Option Pkg Name: USAR C2 North East

Std Fctrs File : D:\Army COBRA 6.10\BRAC2005.SFF

Name: Kilmer USARC, Edison,						
	2006	2007	2008	2009	2010	2011
1-Time Unique Cost (\$K):	0	0	0	0	0	0
1-Time Unique Save (\$K):	0	0	0	0	0	0
1-Time Moving Cost (\$K):	0	0	0	0	0	0
1-Time Moving Save (\$K):	0	0	0	0	0	0
Env Non-MilCon Reqd(\$K):	0	20	0	0	0	0
Activ Mission Cost (\$K):	0	0	0	0	0	0
Activ Mission Save (\$K):	0	0	0	0	0	0
Misn Contract Start(\$K):	0	0	0	0	0	0
Misn Contract Term (\$K):	0	0	0	0	0	0
Supt Contract Term (\$K):	0	0	0	0	0	0
Misc Recurring Cost(\$K):	0	0	0	0	0	0
Misc Recurring Save(\$K):	0	0	0	0	0	0
One-Time IT Costs (\$K):	0	0	0	0	0	0
Construction Schedule(%):	0%	0%	100%	0%	0%	0%
Shutdown Schedule (%):	0%	0%	100%	0%	0%	0%
Misn Milcon Avoidnc(\$K):	0	0	0	0	0	0
Procurement Avoidnc(\$K):	0	0	0	0	0	0
MTF Closure Action:	None Fac	ShDn(KS	F):	97 I	FH ShDn:	0.000%
Manual Carrage and IICADO MV						
Name: Carpenter USARC, NY	2006	2007	2000	2009	2010	2011
Name: Carpenter USARC, NY	2006	2007	2008	2009	2010	2011
Name: Carpenter USARC, NY 1-Time Unique Cost (\$K):	2006	2007	2008	2009	2010	2011
1-Time Unique Cost (\$K):	0	0				
1-Time Unique Cost (\$K): 1-Time Unique Save (\$K):	0 0	0 0	0 0	0 0	0 0	0
1-Time Unique Cost (\$K): 1-Time Unique Save (\$K): 1-Time Moving Cost (\$K):	0 0 0	0 0 0	 0 0 0	 0 0 0	 0 0 0	0 0 0
1-Time Unique Cost (\$K): 1-Time Unique Save (\$K): 1-Time Moving Cost (\$K): 1-Time Moving Save (\$K):	0 0 0 0	0 0 0 0	0 0 0 0	 0 0 0	 0 0 0 0	 0 0 0 0
1-Time Unique Cost (\$K): 1-Time Unique Save (\$K): 1-Time Moving Cost (\$K): 1-Time Moving Save (\$K): Env Non-MilCon Reqd(\$K):	0 0 0 0 0	0 0 0 0 0	0 0 0 0 0	0 0 0 0 0	0 0 0 0	0 0 0 0 0
1-Time Unique Cost (\$K): 1-Time Unique Save (\$K): 1-Time Moving Cost (\$K): 1-Time Moving Save (\$K): Env Non-MilCon Reqd(\$K): Activ Mission Cost (\$K):	0 0 0 0 0	0 0 0 0 0 8	0 0 0 0 0	0 0 0 0 0	0 0 0 0 0	0 0 0 0 0
1-Time Unique Cost (\$K): 1-Time Unique Save (\$K): 1-Time Moving Cost (\$K): 1-Time Moving Save (\$K): Env Non-MilCon Reqd(\$K): Activ Mission Cost (\$K): Activ Mission Save (\$K):	0 0 0 0 0 0	0 0 0 0 0 8 0	0 0 0 0 0 0	0 0 0 0 0 0	0 0 0 0 0 0	0 0 0 0 0 0
1-Time Unique Cost (\$K): 1-Time Unique Save (\$K): 1-Time Moving Cost (\$K): 1-Time Moving Save (\$K): Env Non-MilCon Reqd(\$K): Activ Mission Cost (\$K): Activ Mission Save (\$K): Misn Contract Start(\$K):	0 0 0 0 0 0 0	0 0 0 0 0 8 0 0	0 0 0 0 0 0 0	0 0 0 0 0 0 0	0 0 0 0 0 0 0	0 0 0 0 0 0 0
1-Time Unique Cost (\$K): 1-Time Unique Save (\$K): 1-Time Moving Cost (\$K): 1-Time Moving Save (\$K): Env Non-MilCon Reqd(\$K): Activ Mission Cost (\$K): Activ Mission Save (\$K): Misn Contract Start(\$K): Misn Contract Term (\$K):	0 0 0 0 0 0 0 0	0 0 0 0 0 8 0 0	0 0 0 0 0 0 0 0	0 0 0 0 0 0 0	0 0 0 0 0 0 0	0 0 0 0 0 0 0
1-Time Unique Cost (\$K): 1-Time Unique Save (\$K): 1-Time Moving Cost (\$K): 1-Time Moving Save (\$K): Env Non-MilCon Reqd(\$K): Activ Mission Cost (\$K): Activ Mission Save (\$K): Misn Contract Start(\$K): Misn Contract Term (\$K): Supt Contract Term (\$K):	0 0 0 0 0 0 0 0	0 0 0 0 0 8 0 0 0	0 0 0 0 0 0 0 0	0 0 0 0 0 0 0 0	0 0 0 0 0 0 0 0	0 0 0 0 0 0 0
1-Time Unique Cost (\$K): 1-Time Unique Save (\$K): 1-Time Moving Cost (\$K): 1-Time Moving Save (\$K): Env Non-MilCon Reqd(\$K): Activ Mission Cost (\$K): Activ Mission Save (\$K): Misn Contract Start(\$K): Misn Contract Term (\$K): Supt Contract Term (\$K): Misc Recurring Cost(\$K):	0 0 0 0 0 0 0 0 0	0 0 0 0 8 0 0 0 0	0 0 0 0 0 0 0 0 0	0 0 0 0 0 0 0 0 0	0 0 0 0 0 0 0 0 0	0 0 0 0 0 0 0 0
1-Time Unique Cost (\$K): 1-Time Unique Save (\$K): 1-Time Moving Cost (\$K): 1-Time Moving Save (\$K): Env Non-MilCon Reqd(\$K): Activ Mission Cost (\$K): Activ Mission Save (\$K): Misn Contract Start(\$K): Misn Contract Term (\$K): Supt Contract Term (\$K): Misc Recurring Cost(\$K): Misc Recurring Save(\$K):	0 0 0 0 0 0 0 0 0 0	0 0 0 0 8 0 0 0 0 0	0 0 0 0 0 0 0 0 0 0	0 0 0 0 0 0 0 0 0 0	0 0 0 0 0 0 0 0 0	0 0 0 0 0 0 0 0 0
1-Time Unique Cost (\$K): 1-Time Unique Save (\$K): 1-Time Moving Cost (\$K): 1-Time Moving Save (\$K): Env Non-MilCon Reqd(\$K): Activ Mission Cost (\$K): Activ Mission Save (\$K): Misn Contract Start(\$K): Misn Contract Term (\$K): Supt Contract Term (\$K): Misc Recurring Cost(\$K): Misc Recurring Save(\$K): One-Time IT Costs (\$K):	0 0 0 0 0 0 0 0 0 0	0 0 0 0 8 0 0 0 0 0	0 0 0 0 0 0 0 0 0 0	0 0 0 0 0 0 0 0 0 0	0 0 0 0 0 0 0 0 0 0	0 0 0 0 0 0 0 0 0 0
1-Time Unique Cost (\$K): 1-Time Unique Save (\$K): 1-Time Moving Cost (\$K): 1-Time Moving Save (\$K): Env Non-MilCon Reqd(\$K): Activ Mission Cost (\$K): Activ Mission Save (\$K): Misn Contract Start(\$K): Misn Contract Term (\$K): Supt Contract Term (\$K): Misc Recurring Cost(\$K): Misc Recurring Save(\$K): One-Time IT Costs (\$K): Construction Schedule(%):	0 0 0 0 0 0 0 0 0 0 0 0	0 0 0 0 8 0 0 0 0 0 0	0 0 0 0 0 0 0 0 0 0 0 0	0 0 0 0 0 0 0 0 0 0 0 0	0 0 0 0 0 0 0 0 0 0 0 0	0 0 0 0 0 0 0 0 0 0 0
1-Time Unique Cost (\$K): 1-Time Unique Save (\$K): 1-Time Moving Cost (\$K): 1-Time Moving Save (\$K): 1-Time Moving Save (\$K): Env Non-MilCon Reqd(\$K): Activ Mission Cost (\$K): Activ Mission Save (\$K): Misn Contract Start(\$K): Misn Contract Term (\$K): Supt Contract Term (\$K): Misc Recurring Cost (\$K): Misc Recurring Save (\$K): One-Time IT Costs (\$K): Construction Schedule (%): Shutdown Schedule (%):	0 0 0 0 0 0 0 0 0 0 0 0 0	0 0 0 0 8 0 0 0 0 0 0 0 0	0 0 0 0 0 0 0 0 0 0 0 0 0 0	0 0 0 0 0 0 0 0 0 0 0 0 0	0 0 0 0 0 0 0 0 0 0 0 0 0 0	0 0 0 0 0 0 0 0 0 0 0 0

COBRA INPUT DATA REPORT (COBRA v6.10) - Page 13 Data As Of 04/25/2005 08:54:46, Report Created 04/29/2005 12:01:58 PM

Department : Army
Scenario File : J:\RECOMMENDATION DEVELOPMENT\REVIEW FINAL\Completed\Sent to OSD\USA-0167v3 USAR C2

NORTHEAST\USA-0167v3 USAR C2 NORTHEAST-Criterion 5-COBRA\USAR C2 NEOption 04_25.CBR

Option Pkg Name: USAR C2 North East

Std Fctrs File : D:\Army COBRA 6.10\BRAC2005.SFF

Name: FT Sheridan, IL						
	2006	2007	2008	2009	2010	2011
1-Time Unique Cost (\$K):	0	0	0	0	0	0
1-Time Unique Save (\$K):	0	0	0	0	0	0
1-Time Moving Cost (\$K):	0	0	0	0	0	0
1-Time Moving Save (\$K):	0	0	0	0	0	0
Env Non-MilCon Reqd(\$K):	0	0	0	0	0	0
Activ Mission Cost (\$K):	0	0	0	0	0	0
Activ Mission Save (\$K):	0	0	0	0	0	0
Misn Contract Start(\$K):	0	0	0	0	0	0
Misn Contract Term (\$K):	0	0	0	0	0	0
Supt Contract Term (\$K):	0	0	0	0	0	0
Misc Recurring Cost(\$K):	0	0	0	0	0	0
Misc Recurring Save(\$K):	0	0	0	0	0	0
One-Time IT Costs (\$K):	0	0	0	0	0	0
Construction Schedule(%):	0%	100%	0%	0%	0%	0%
Shutdown Schedule (%):	0%	100%	0%	0%	0%	0%
Misn Milcon Avoidnc(\$K):	0	0	0	0	0	0
Procurement Avoidnc(\$K):	0	0	0	0	0	0
MTF Closure Action:	None Fac	ShDn(KS	F):	0 F	H ShDn:	0.000%
Name: McDonald USARC, Jama,	NY					
Name: McDonald USARC, Jama,	NY 2006	2007	2008	2009	2010	2011
, , ,		2007	2008	2009	2010	2011
1-Time Unique Cost (\$K):	2006	2007	2008	2009		2011
1-Time Unique Cost (\$K): 1-Time Unique Save (\$K):	2006	0 0	0	0 0	0 0	0
1-Time Unique Cost (\$K): 1-Time Unique Save (\$K): 1-Time Moving Cost (\$K):	2006	0 0 0	 0 0 0	 0 0 0	0 0 0	0
1-Time Unique Cost (\$K): 1-Time Unique Save (\$K): 1-Time Moving Cost (\$K): 1-Time Moving Save (\$K):	2006	0 0 0 0	 0 0 0 0	 0 0 0 0	 0 0 0 0	0 0 0 0
1-Time Unique Cost (\$K): 1-Time Unique Save (\$K): 1-Time Moving Cost (\$K): 1-Time Moving Save (\$K): Env Non-MilCon Reqd(\$K):	2006	0 0 0 0 0	0 0 0 0 0	0 0 0 0 0	0 0 0 0	0 0 0 0 0
1-Time Unique Cost (\$K): 1-Time Unique Save (\$K): 1-Time Moving Cost (\$K): 1-Time Moving Save (\$K): Env Non-MilCon Reqd(\$K): Activ Mission Cost (\$K):	2006 0 0 0	0 0 0 0 0 8	0 0 0 0 0	0 0 0 0 0 0	0 0 0 0 0	0 0 0 0 0
1-Time Unique Cost (\$K): 1-Time Unique Save (\$K): 1-Time Moving Cost (\$K): 1-Time Moving Save (\$K): Env Non-MilCon Reqd(\$K): Activ Mission Cost (\$K): Activ Mission Save (\$K):	2006 0 0 0 0	0 0 0 0 0 8 0	0 0 0 0 0 0	0 0 0 0 0 0	0 0 0 0 0 0	0 0 0 0 0 0
1-Time Unique Cost (\$K): 1-Time Unique Save (\$K): 1-Time Moving Cost (\$K): 1-Time Moving Save (\$K): Env Non-MilCon Reqd(\$K): Activ Mission Cost (\$K): Activ Mission Save (\$K): Misn Contract Start(\$K):	2006 0 0 0 0 0	0 0 0 0 0 8 0	0 0 0 0 0 0 0	0 0 0 0 0 0 0	0 0 0 0 0 0 0	0 0 0 0 0 0
1-Time Unique Cost (\$K): 1-Time Unique Save (\$K): 1-Time Moving Cost (\$K): 1-Time Moving Save (\$K): Env Non-MilCon Reqd(\$K): Activ Mission Cost (\$K): Activ Mission Save (\$K):	2006 0 0 0 0 0 0	0 0 0 0 0 8 0 0	0 0 0 0 0 0 0	0 0 0 0 0 0 0	0 0 0 0 0 0 0	0 0 0 0 0 0 0
1-Time Unique Cost (\$K): 1-Time Unique Save (\$K): 1-Time Moving Cost (\$K): 1-Time Moving Save (\$K): Env Non-MilCon Reqd(\$K): Activ Mission Cost (\$K): Activ Mission Save (\$K): Misn Contract Start(\$K): Misn Contract Term (\$K): Supt Contract Term (\$K):	2006 0 0 0 0 0 0 0	0 0 0 0 0 8 0 0 0	0 0 0 0 0 0 0 0	0 0 0 0 0 0 0 0	0 0 0 0 0 0 0 0	0 0 0 0 0 0 0
1-Time Unique Cost (\$K): 1-Time Unique Save (\$K): 1-Time Moving Cost (\$K): 1-Time Moving Save (\$K): Env Non-MilCon Reqd(\$K): Activ Mission Cost (\$K): Activ Mission Save (\$K): Misn Contract Start(\$K): Misn Contract Term (\$K): Supt Contract Term (\$K): Misc Recurring Cost(\$K):	2006 0 0 0 0 0 0 0 0	0 0 0 0 0 8 0 0 0	0 0 0 0 0 0 0 0 0	0 0 0 0 0 0 0 0 0	0 0 0 0 0 0 0 0 0	0 0 0 0 0 0 0 0
1-Time Unique Cost (\$K): 1-Time Unique Save (\$K): 1-Time Moving Cost (\$K): 1-Time Moving Save (\$K): Env Non-MilCon Reqd(\$K): Activ Mission Cost (\$K): Activ Mission Save (\$K): Misn Contract Start(\$K): Misn Contract Term (\$K): Supt Contract Term (\$K): Misc Recurring Cost(\$K): Misc Recurring Save(\$K):	2006 0 0 0 0 0 0 0 0 0	0 0 0 0 0 8 0 0 0 0	0 0 0 0 0 0 0 0 0 0	0 0 0 0 0 0 0 0 0 0	0 0 0 0 0 0 0 0 0	0 0 0 0 0 0 0 0 0
1-Time Unique Cost (\$K): 1-Time Unique Save (\$K): 1-Time Moving Cost (\$K): 1-Time Moving Save (\$K): 1-Time Moving Save (\$K): Env Non-MilCon Reqd(\$K): Activ Mission Cost (\$K): Activ Mission Save (\$K): Misn Contract Start(\$K): Misn Contract Term (\$K): Supt Contract Term (\$K): Supt Contract Term (\$K): Misc Recurring Cost(\$K): Misc Recurring Save(\$K): One-Time IT Costs (\$K):	2006 0 0 0 0 0 0 0 0 0 0 0	0 0 0 0 8 0 0 0 0 0	0 0 0 0 0 0 0 0 0 0	0 0 0 0 0 0 0 0 0 0 0	0 0 0 0 0 0 0 0 0 0	0 0 0 0 0 0 0 0 0 0
1-Time Unique Cost (\$K): 1-Time Unique Save (\$K): 1-Time Moving Cost (\$K): 1-Time Moving Save (\$K): 1-Time Moving Save (\$K): Env Non-MilCon Reqd(\$K): Activ Mission Cost (\$K): Activ Mission Save (\$K): Misn Contract Start(\$K): Misn Contract Term (\$K): Supt Contract Term (\$K): Misc Recurring Cost(\$K): Misc Recurring Save(\$K): One-Time IT Costs (\$K): Construction Schedule(\$):	2006 0 0 0 0 0 0 0 0 0 0 0 0	0 0 0 0 8 0 0 0 0 0 0	0 0 0 0 0 0 0 0 0 0 0 0	0 0 0 0 0 0 0 0 0 0 0	0 0 0 0 0 0 0 0 0 0 0	0 0 0 0 0 0 0 0 0 0 0
1-Time Unique Cost (\$K): 1-Time Unique Save (\$K): 1-Time Moving Cost (\$K): 1-Time Moving Save (\$K): Env Non-MilCon Reqd(\$K): Activ Mission Cost (\$K): Activ Mission Save (\$K): Misn Contract Start(\$K): Misn Contract Term (\$K): Supt Contract Term (\$K): Misc Recurring Cost(\$K): Misc Recurring Save(\$K): One-Time IT Costs (\$K): Construction Schedule(%): Shutdown Schedule (%):	2006 0 0 0 0 0 0 0 0 0 0 0 0 0 0	0 0 0 0 8 0 0 0 0 0 0 0	0 0 0 0 0 0 0 0 0 0 0 0 0 0	0 0 0 0 0 0 0 0 0 0 0 0 0	0 0 0 0 0 0 0 0 0 0 0 0 0	0 0 0 0 0 0 0 0 0 0 0 0 0
1-Time Unique Cost (\$K): 1-Time Unique Save (\$K): 1-Time Moving Cost (\$K): 1-Time Moving Save (\$K): 1-Time Moving Save (\$K): Env Non-MilCon Reqd(\$K): Activ Mission Cost (\$K): Activ Mission Save (\$K): Misn Contract Start(\$K): Misn Contract Term (\$K): Supt Contract Term (\$K): Misc Recurring Cost(\$K): Misc Recurring Save(\$K): One-Time IT Costs (\$K): Construction Schedule(\$): Shutdown Schedule (\$): Misn Milcon Avoidnc(\$K):	2006 0 0 0 0 0 0 0 0 0 0 0 0 0 0	0 0 0 0 0 8 0 0 0 0 0 0 0	0 0 0 0 0 0 0 0 0 0 0 0 0 0 0 0	 0 0 0 0 0 0 0 0 0 0 0 0 0 0 0 0 0	0 0 0 0 0 0 0 0 0 0 0 0 0	0 0 0 0 0 0 0 0 0 0 0 0 0
1-Time Unique Cost (\$K): 1-Time Unique Save (\$K): 1-Time Moving Cost (\$K): 1-Time Moving Save (\$K): Env Non-MilCon Reqd(\$K): Activ Mission Cost (\$K): Activ Mission Save (\$K): Misn Contract Start(\$K): Misn Contract Term (\$K): Supt Contract Term (\$K): Misc Recurring Cost(\$K): Misc Recurring Save(\$K): One-Time IT Costs (\$K): Construction Schedule(%): Shutdown Schedule (%):	2006 0 0 0 0 0 0 0 0 0 0 0 0 0 0	0 0 0 0 0 8 0 0 0 0 0 0 0 0 0	0 0 0 0 0 0 0 0 0 0 0 0 0 0 0 0 0 0 0	 0 0 0 0 0 0 0 0 0 0 0 0 0 0 0 0 0	0 0 0 0 0 0 0 0 0 0 0 0 0	0 0 0 0 0 0 0 0 0 0 0 0 0

COBRA INPUT DATA REPORT (COBRA v6.10) - Page 14 Data As Of 04/25/2005 08:54:46, Report Created 04/29/2005 12:01:58 PM

Department : Army
Scenario File : J:\RECOMMENDATION DEVELOPMENT\REVIEW FINAL\Completed\Sent to OSD\USA-0167v3 USAR C2

NORTHEAST\USA-0167v3 USAR C2 NORTHEAST-Criterion 5-COBRA\USAR C2 NEOption 04_25.CBR

Option Pkg Name: USAR C2 North East

Std Fctrs File : D:\Army COBRA 6.10\BRAC2005.SFF

Name: Lakehurst NAS, NJ (N	48588) 2006	2007	2008	2009	2010	2011
1						
1-Time Unique Cost (\$K):	0	1,409	0	0	0	0
1-Time Unique Save (\$K):	0	0	0	0	0	0
1-Time Moving Cost (\$K):	0	0	0	0	0	0
1-Time Moving Save (\$K):	0	0	0	0	0	0
Env Non-MilCon Reqd(\$K):	0	0	0	0	0	0
Activ Mission Cost (\$K):	0	0	0	0	0	0
Activ Mission Save (\$K):	0	0	0	0	0	0
Misn Contract Start(\$K):	0	0	0	0	0	0
Misn Contract Term (\$K):	0	0	0	0	0	0
Supt Contract Term (\$K):	0	0	0	0	0	0
Misc Recurring Cost(\$K):	0	0	0	0	0	0
Misc Recurring Save(\$K):	0	0	0	0	0	0
One-Time IT Costs (\$K):	0	0	0	0	0	0
Construction Schedule(%):	0%	100%	0%	0%	0%	0%
Shutdown Schedule (%):	0%	100%	0%	0%	0%	0%
Misn Milcon Avoidnc(\$K):	0	0	0	0	0	0
Procurement Avoidnc(\$K):	0	0	0	0	0	0
MTF Closure Action:	None Fa	ac ShDn(KS	F):	0 F	'H ShDn:	0.000%
Name - Mallan HOADO Danson	ATT 7					
Name: Muller USARC Bronx,		2007	2009	2009	2010	2011
Name: Muller USARC Bronx,	NY 2006	2007	2008	2009	2010	2011
	2006					2011 0
1-Time Unique Cost (\$K):	2006					
1-Time Unique Cost (\$K): 1-Time Unique Save (\$K):	2006 0					
1-Time Unique Cost (\$K): 1-Time Unique Save (\$K): 1-Time Moving Cost (\$K):	2006 0 0	0 0	0 0	0 0	0 0	0 0
1-Time Unique Cost (\$K): 1-Time Unique Save (\$K): 1-Time Moving Cost (\$K): 1-Time Moving Save (\$K):	2006 0 0 0	 0 0 0 0	 0 0 0	 0 0 0	0 0 0	0 0 0
1-Time Unique Cost (\$K): 1-Time Unique Save (\$K): 1-Time Moving Cost (\$K): 1-Time Moving Save (\$K): Env Non-MilCon Reqd(\$K):	2006 0 0 0 0	0 0 0 0 0	0 0 0 0 0	0 0 0 0 0	0 0 0 0 0	0 0 0 0 0
1-Time Unique Cost (\$K): 1-Time Unique Save (\$K): 1-Time Moving Cost (\$K): 1-Time Moving Save (\$K): Env Non-MilCon Reqd(\$K): Activ Mission Cost (\$K):	2006 0 0 0 0 0	0 0 0 0 0 8	0 0 0 0 0 0	0 0 0 0 0 0	0 0 0 0 0 0	0 0 0 0 0
1-Time Unique Cost (\$K): 1-Time Unique Save (\$K): 1-Time Moving Cost (\$K): 1-Time Moving Save (\$K): Env Non-MilCon Reqd(\$K): Activ Mission Cost (\$K): Activ Mission Save (\$K):	2006 0 0 0 0 0 0	0 0 0 0 0 8 0	0 0 0 0 0 0	0 0 0 0 0 0	0 0 0 0 0 0	0 0 0 0 0 0
1-Time Unique Cost (\$K): 1-Time Unique Save (\$K): 1-Time Moving Cost (\$K): 1-Time Moving Save (\$K): Env Non-MilCon Reqd(\$K): Activ Mission Cost (\$K): Activ Mission Save (\$K): Misn Contract Start(\$K):	2006 0 0 0 0 0 0 0	0 0 0 0 0 8 0	0 0 0 0 0 0 0	0 0 0 0 0 0 0	0 0 0 0 0 0 0	0 0 0 0 0 0
1-Time Unique Cost (\$K): 1-Time Unique Save (\$K): 1-Time Moving Cost (\$K): 1-Time Moving Save (\$K): Env Non-MilCon Reqd(\$K): Activ Mission Cost (\$K): Activ Mission Save (\$K): Misn Contract Start(\$K): Misn Contract Term (\$K):	2006 0 0 0 0 0 0 0 0	0 0 0 0 0 8 0 0	0 0 0 0 0 0 0 0	 0 0 0 0 0 0 0	0 0 0 0 0 0 0	0 0 0 0 0 0 0 0
1-Time Unique Cost (\$K): 1-Time Unique Save (\$K): 1-Time Moving Cost (\$K): 1-Time Moving Save (\$K): Env Non-MilCon Reqd(\$K): Activ Mission Cost (\$K): Activ Mission Save (\$K): Misn Contract Start(\$K): Misn Contract Term (\$K): Supt Contract Term (\$K):	2006 0 0 0 0 0 0 0 0 0	0 0 0 0 0 8 0 0 0	0 0 0 0 0 0 0 0	 0 0 0 0 0 0 0 0	0 0 0 0 0 0 0 0	0 0 0 0 0 0 0
1-Time Unique Cost (\$K): 1-Time Unique Save (\$K): 1-Time Moving Cost (\$K): 1-Time Moving Save (\$K): Env Non-MilCon Reqd(\$K): Activ Mission Cost (\$K): Activ Mission Save (\$K): Misn Contract Start(\$K): Misn Contract Term (\$K): Supt Contract Term (\$K): Misc Recurring Cost(\$K):	2006 0 0 0 0 0 0 0 0 0 0	 0 0 0 0 8 0 0 0 0	 0 0 0 0 0 0 0 0 0	 0 0 0 0 0 0 0 0 0	0 0 0 0 0 0 0 0	0 0 0 0 0 0 0 0
1-Time Unique Cost (\$K): 1-Time Unique Save (\$K): 1-Time Moving Cost (\$K): 1-Time Moving Save (\$K): Env Non-MilCon Reqd(\$K): Activ Mission Cost (\$K): Activ Mission Save (\$K): Misn Contract Start(\$K): Misn Contract Term (\$K): Supt Contract Term (\$K): Misc Recurring Cost(\$K): Misc Recurring Save(\$K):	2006 0 0 0 0 0 0 0 0 0 0	0 0 0 0 0 8 0 0 0 0	 0 0 0 0 0 0 0 0 0	 0 0 0 0 0 0 0 0 0	0 0 0 0 0 0 0 0 0	0 0 0 0 0 0 0 0 0
1-Time Unique Cost (\$K): 1-Time Unique Save (\$K): 1-Time Moving Cost (\$K): 1-Time Moving Save (\$K): Env Non-MilCon Reqd(\$K): Activ Mission Cost (\$K): Activ Mission Save (\$K): Misn Contract Start(\$K): Misn Contract Term (\$K): Supt Contract Term (\$K): Misc Recurring Cost(\$K): Misc Recurring Save(\$K): One-Time IT Costs (\$K):	2006 0 0 0 0 0 0 0 0 0 0 0	0 0 0 0 8 0 0 0 0 0	 0 0 0 0 0 0 0 0 0 0	 0 0 0 0 0 0 0 0 0 0	0 0 0 0 0 0 0 0 0	0 0 0 0 0 0 0 0 0 0
1-Time Unique Cost (\$K): 1-Time Unique Save (\$K): 1-Time Moving Cost (\$K): 1-Time Moving Save (\$K): Env Non-MilCon Reqd(\$K): Activ Mission Cost (\$K): Activ Mission Save (\$K): Misn Contract Start(\$K): Misn Contract Term (\$K): Supt Contract Term (\$K): Misc Recurring Cost (\$K): Misc Recurring Save (\$K): One-Time IT Costs (\$K): Construction Schedule(%):	2006 0 0 0 0 0 0 0 0 0 0 0	0 0 0 0 8 0 0 0 0 0 0	 0 0 0 0 0 0 0 0 0 0 0	 0 0 0 0 0 0 0 0 0 0 0	0 0 0 0 0 0 0 0 0 0 0	0 0 0 0 0 0 0 0 0 0 0
1-Time Unique Cost (\$K): 1-Time Unique Save (\$K): 1-Time Moving Cost (\$K): 1-Time Moving Save (\$K): 1-Time Moving Save (\$K): Env Non-MilCon Reqd(\$K): Activ Mission Cost (\$K): Activ Mission Save (\$K): Misn Contract Start(\$K): Misn Contract Term (\$K): Supt Contract Term (\$K): Misc Recurring Cost(\$K): Misc Recurring Save(\$K): One-Time IT Costs (\$K): Construction Schedule(\$): Shutdown Schedule (\$):	2006 0 0 0 0 0 0 0 0 0 0 0 0	0 0 0 0 8 0 0 0 0 0 0 0 0	 0 0 0 0 0 0 0 0 0 0 0 0 0	 0 0 0 0 0 0 0 0 0 0 0 0	0 0 0 0 0 0 0 0 0 0 0 0	0 0 0 0 0 0 0 0 0 0 0 0 0 0
1-Time Unique Cost (\$K): 1-Time Unique Save (\$K): 1-Time Moving Cost (\$K): 1-Time Moving Save (\$K): 1-Time Moving Save (\$K): Env Non-MilCon Reqd(\$K): Activ Mission Cost (\$K): Activ Mission Save (\$K): Misn Contract Start(\$K): Misn Contract Term (\$K): Supt Contract Term (\$K): Misc Recurring Cost(\$K): Misc Recurring Save(\$K): One-Time IT Costs (\$K): Construction Schedule(\$): Shutdown Schedule (\$): Misn Milcon Avoidnc(\$K):	2006 0 0 0 0 0 0 0 0 0 0 0 0 0	 0 0 0 0 0 8 0 0 0 0 0 0 0 0	 0 0 0 0 0 0 0 0 0 0 0 0 0	 0 0 0 0 0 0 0 0 0 0 0 0	0 0 0 0 0 0 0 0 0 0 0 0 0	0 0 0 0 0 0 0 0 0 0 0 0 0
1-Time Unique Cost (\$K): 1-Time Unique Save (\$K): 1-Time Moving Cost (\$K): 1-Time Moving Save (\$K): 1-Time Moving Save (\$K): Env Non-MilCon Reqd(\$K): Activ Mission Cost (\$K): Activ Mission Save (\$K): Misn Contract Start(\$K): Misn Contract Term (\$K): Supt Contract Term (\$K): Misc Recurring Cost(\$K): Misc Recurring Save(\$K): One-Time IT Costs (\$K): Construction Schedule(\$): Shutdown Schedule (\$):	2006 0 0 0 0 0 0 0 0 0 0 0 0 0 0	0 0 0 0 8 0 0 0 0 0 0 0 0	 0 0 0 0 0 0 0 0 0 0 0 0 0 0 0	 0 0 0 0 0 0 0 0 0 0 0 0 0	0 0 0 0 0 0 0 0 0 0 0 0	0 0 0 0 0 0 0 0 0 0 0 0

COBRA INPUT DATA REPORT (COBRA v6.10) - Page 15 Data As Of 04/25/2005 08:54:46, Report Created 04/29/2005 12:01:58 PM

Department : Army
Scenario File : J:\RECOMMENDATION DEVELOPMENT\REVIEW FINAL\Completed\Sent to OSD\USA-0167v3 USAR C2

NORTHEAST\USA-0167v3 USAR C2 NORTHEAST-Criterion 5-COBRA\USAR C2 NEOption 04_25.CBR

Option Pkg Name: USAR C2 North East

Std Fctrs File : D:\Army COBRA 6.10\BRAC2005.SFF

Name: Fort Tilden USARC Qu,	NY 2006	2007	2008	2009	2010	2011
1-Time Unique Cost (\$K):	0	0	0	0	0	0
1-Time Unique Save (\$K):	0	0	0	0	0	0
1-Time Moving Cost (\$K):	0	0	0	0	0	0
1-Time Moving Save (\$K):	0	0	0	0	0	0
Env Non-MilCon Reqd(\$K):	0	8	0	0	0	0
Activ Mission Cost (\$K):	0	0	0	0	0	0
Activ Mission Save (\$K):	0	0	0	0	0	0
Misn Contract Start(\$K):	0	0	0	0	0	0
Misn Contract Term (\$K):	0	0	0	0	0	0
Supt Contract Term (\$K):	0	0	0	0	0	0
Misc Recurring Cost(\$K):	0	0	0	0	0	0
Misc Recurring Save(\$K):	0	0	0	0	0	0
One-Time IT Costs (\$K):	0	0	0	0	0	0
Construction Schedule(%):	0%	0%	100%	0%	0%	0%
Shutdown Schedule (%):	0%	0%	100%	0%	0%	0%
Misn Milcon Avoidnc(\$K):	0	0	0	0	0	0
Procurement Avoidnc(\$K):	0	0	0	0	0	0
MTF Closure Action:	None Fac	ShDn(KS	F):	27 E	FH ShDn:	0.000%
Name: 47th Deat (Masses) NIX						
Name: 47th Regt(Marcy), NY	2006	2007	2009	2000	2010	2011
Name: 47th Regt(Marcy), NY	2006	2007	2008	2009	2010	2011
<pre>Name: 47th Regt(Marcy), NY 1-Time Unique Cost (\$K):</pre>	2006	2007	2008	2009	2010	2011
1-Time Unique Cost (\$K): 1-Time Unique Save (\$K): 1-Time Moving Cost (\$K):	0	0	0	0	0	
1-Time Unique Cost (\$K): 1-Time Unique Save (\$K): 1-Time Moving Cost (\$K): 1-Time Moving Save (\$K):	0 0	0 0	0 0	0 0	0 0 0 0	0
1-Time Unique Cost (\$K): 1-Time Unique Save (\$K): 1-Time Moving Cost (\$K): 1-Time Moving Save (\$K): Env Non-MilCon Reqd(\$K):	0 0 0	0 0 0	0 0 0 0 0	 0 0 0	 0 0 0	0 0 0
1-Time Unique Cost (\$K): 1-Time Unique Save (\$K): 1-Time Moving Cost (\$K): 1-Time Moving Save (\$K): Env Non-MilCon Reqd(\$K): Activ Mission Cost (\$K):	0 0 0 0	0 0 0 0 0	0 0 0 0 0	0 0 0 0 0	0 0 0 0 0	0 0 0 0 0
1-Time Unique Cost (\$K): 1-Time Unique Save (\$K): 1-Time Moving Cost (\$K): 1-Time Moving Save (\$K): Env Non-MilCon Reqd(\$K): Activ Mission Cost (\$K): Activ Mission Save (\$K):	0 0 0 0 0 0	0 0 0 0 0 0	0 0 0 0 0 0	0 0 0 0 0 0	0 0 0 0 0 0	0 0 0 0 0 0
1-Time Unique Cost (\$K): 1-Time Unique Save (\$K): 1-Time Moving Cost (\$K): 1-Time Moving Save (\$K): Env Non-MilCon Reqd(\$K): Activ Mission Cost (\$K): Activ Mission Save (\$K): Misn Contract Start(\$K):	0 0 0 0 0 0 0	0 0 0 0 0 0 0	0 0 0 0 0 0 0	0 0 0 0 0 0 0	0 0 0 0 0 0 0	0 0 0 0 0 0 0
1-Time Unique Cost (\$K): 1-Time Unique Save (\$K): 1-Time Moving Cost (\$K): 1-Time Moving Save (\$K): Env Non-MilCon Reqd(\$K): Activ Mission Cost (\$K): Activ Mission Save (\$K): Misn Contract Start(\$K): Misn Contract Term (\$K):	 0 0 0 0 0 0 0 0	0 0 0 0 0 0 0	0 0 0 0 0 0 0 0	0 0 0 0 0 0 0	0 0 0 0 0 0 0	0 0 0 0 0 0 0
1-Time Unique Cost (\$K): 1-Time Unique Save (\$K): 1-Time Moving Cost (\$K): 1-Time Moving Save (\$K): Env Non-MilCon Reqd(\$K): Activ Mission Cost (\$K): Activ Mission Save (\$K): Misn Contract Start(\$K): Misn Contract Term (\$K): Supt Contract Term (\$K):	 0 0 0 0 0 0 0 0 0	0 0 0 0 0 0 0	0 0 0 0 0 0 0 0	0 0 0 0 0 0 0 0	0 0 0 0 0 0 0 0	0 0 0 0 0 0 0 0
1-Time Unique Cost (\$K): 1-Time Unique Save (\$K): 1-Time Moving Cost (\$K): 1-Time Moving Save (\$K): Env Non-MilCon Reqd(\$K): Activ Mission Cost (\$K): Activ Mission Save (\$K): Misn Contract Start(\$K): Misn Contract Term (\$K): Supt Contract Term (\$K): Misc Recurring Cost(\$K):	 0 0 0 0 0 0 0 0 0	0 0 0 0 0 0 0 0	 0 0 0 0 0 0 0 0 0	0 0 0 0 0 0 0 0 0	 0 0 0 0 0 0 0 0	0 0 0 0 0 0 0 0
1-Time Unique Cost (\$K): 1-Time Unique Save (\$K): 1-Time Moving Cost (\$K): 1-Time Moving Save (\$K): 1-Time Moving Save (\$K): Env Non-MilCon Reqd(\$K): Activ Mission Cost (\$K): Activ Mission Save (\$K): Misn Contract Start(\$K): Misn Contract Term (\$K): Supt Contract Term (\$K): Misc Recurring Cost(\$K): Misc Recurring Save(\$K):	 0 0 0 0 0 0 0 0 0 0	0 0 0 0 0 0 0 0 0	 0 0 0 0 0 0 0 0 0	0 0 0 0 0 0 0 0 0 0	 0 0 0 0 0 0 0 0	0 0 0 0 0 0 0 0 0
1-Time Unique Cost (\$K): 1-Time Unique Save (\$K): 1-Time Moving Cost (\$K): 1-Time Moving Save (\$K): Env Non-MilCon Reqd(\$K): Activ Mission Cost (\$K): Activ Mission Save (\$K): Misn Contract Start(\$K): Misn Contract Term (\$K): Supt Contract Term (\$K): Misc Recurring Cost(\$K): Misc Recurring Save(\$K): One-Time IT Costs (\$K):	 0 0 0 0 0 0 0 0 0 0	0 0 0 0 0 0 0 0 0	 0 0 0 0 0 0 0 0 0 0	0 0 0 0 0 0 0 0 0 0 0	0 0 0 0 0 0 0 0 0	0 0 0 0 0 0 0 0 0 0
1-Time Unique Cost (\$K): 1-Time Unique Save (\$K): 1-Time Moving Cost (\$K): 1-Time Moving Save (\$K): Env Non-MilCon Reqd(\$K): Activ Mission Cost (\$K): Activ Mission Save (\$K): Misn Contract Start(\$K): Misn Contract Term (\$K): Supt Contract Term (\$K): Misc Recurring Cost(\$K): Misc Recurring Save(\$K): One-Time IT Costs (\$K): Construction Schedule(%):	 0 0 0 0 0 0 0 0 0 0 0	0 0 0 0 0 0 0 0 0 0 0	 0 0 0 0 0 0 0 0 0 0 0	0 0 0 0 0 0 0 0 0 0 0 0	 0 0 0 0 0 0 0 0 0 0 0	0 0 0 0 0 0 0 0 0 0 0
1-Time Unique Cost (\$K): 1-Time Unique Save (\$K): 1-Time Moving Cost (\$K): 1-Time Moving Save (\$K): 1-Time Moving Save (\$K): Env Non-MilCon Reqd(\$K): Activ Mission Cost (\$K): Activ Mission Save (\$K): Misn Contract Start(\$K): Misn Contract Term (\$K): Supt Contract Term (\$K): Misc Recurring Cost(\$K): Misc Recurring Save(\$K): One-Time IT Costs (\$K): Construction Schedule(\$): Shutdown Schedule (\$):	 0 0 0 0 0 0 0 0 0 0 0 0	0 0 0 0 0 0 0 0 0 0 0 0 0	0 0 0 0 0 0 0 0 0 0 0 0 0	0 0 0 0 0 0 0 0 0 0 0 0 0	 0 0 0 0 0 0 0 0 0 0 0 0	0 0 0 0 0 0 0 0 0 0 0 0
1-Time Unique Cost (\$K): 1-Time Unique Save (\$K): 1-Time Moving Cost (\$K): 1-Time Moving Save (\$K): 1-Time Moving Save (\$K): Env Non-MilCon Reqd(\$K): Activ Mission Cost (\$K): Activ Mission Save (\$K): Misn Contract Start(\$K): Misn Contract Term (\$K): Misc Recurring Cost (\$K): Misc Recurring Cost (\$K): Misc Recurring Save(\$K): One-Time IT Costs (\$K): Construction Schedule(\$): Shutdown Schedule (\$): Misn Milcon Avoidnc(\$K):	 0 0 0 0 0 0 0 0 0 0 0 0	 0 0 0 0 0 0 0 0 0 0 0	0 0 0 0 0 0 0 0 0 0 0 0 0 0 0	 0 0 0 0 0 0 0 0 0 0 0 0	 0 0 0 0 0 0 0 0 0 0 0 0	0 0 0 0 0 0 0 0 0 0 0 0 0
1-Time Unique Cost (\$K): 1-Time Unique Save (\$K): 1-Time Moving Cost (\$K): 1-Time Moving Save (\$K): 1-Time Moving Save (\$K): Env Non-MilCon Reqd(\$K): Activ Mission Cost (\$K): Activ Mission Save (\$K): Misn Contract Start(\$K): Misn Contract Term (\$K): Supt Contract Term (\$K): Misc Recurring Cost(\$K): Misc Recurring Save(\$K): One-Time IT Costs (\$K): Construction Schedule(\$): Shutdown Schedule (\$):	 0 0 0 0 0 0 0 0 0 0 0 0	 0 0 0 0 0 0 0 0 0 0 0 0 0	 0 0 0 0 0 0 0 0 0 0 0 0 0 0 0 0	 0 0 0 0 0 0 0 0 0 0 0 0 0 0	 0 0 0 0 0 0 0 0 0 0 0 0	0 0 0 0 0 0 0 0 0 0 0 0

COBRA INPUT DATA REPORT (COBRA v6.10) - Page 16 Data As Of 04/25/2005 08:54:46, Report Created 04/29/2005 12:01:58 PM

Department : Army
Scenario File : J:\RECOMMENDATION DEVELOPMENT\REVIEW FINAL\Completed\Sent to OSD\USA-0167v3 USAR C2

NORTHEAST\USA-0167v3 USAR C2 NORTHEAST-Criterion 5-COBRA\USAR C2 NEOption 04_25.CBR

Option Pkg Name: USAR C2 North East

Std Fctrs File : D:\Army COBRA 6.10\BRAC2005.SFF

Name: Brooklyn (Bedford),	NY 2006	2007	2008	2009	2010	2011
1-Time Unique Cost (\$K):	0	0	0	0	0	0
1-Time Unique Save (\$K):	0	0	0	0	0	0
1-Time Moving Cost (\$K):	0	0	0	0	0	0
1-Time Moving Save (\$K):	0	0	0	0	0	0
Env Non-MilCon Reqd(\$K):	0	0	0	0	0	0
Activ Mission Cost (\$K):	0	0	0	0	0	0
Activ Mission Save (\$K):	0	0	0	0	0	0
Misn Contract Start(\$K):	0	0	0	0	0	0
Misn Contract Term (\$K):	0	0	0	0	0	0
Supt Contract Term (\$K):	0	0	0	0	0	0
Misc Recurring Cost(\$K):	0	0	0	0	0	0
Misc Recurring Save(\$K):	0	0	0	0	0	0
One-Time IT Costs (\$K):	0	0	0	0	0	0
Construction Schedule(%):	0%	0%	100%	0%	0%	0%
Shutdown Schedule (%):	0%	0%	100%	0%	0%	0%
Misn Milcon Avoidnc(\$K):	0	0	0	0	0	0
Procurement Avoidnc(\$K): MTF Closure Action:	0	0 ac ShDn(KS	0	0 200 I	0 FH ShDn:	0.000%
INPUT SCREEN SIX - BASE PER Name: HAMILTON, NY (36352)		2007	2008	2009	2010	2011
Off Scenario Change:	0	0	0	0	0	0
Enl Scenario Change:	0	0	0	0	0	0
Civ Scenario Change:	0	0	0	0	0	0
Off Prog nonBRAC Change:	0	0	0	0	0	0
Enl Prog nonBRAC Change:	0	0	0	0	0	0
Civ Prog nonBRAC Change:	5	20	18	0	0	0
Stu Prog nonBRAC Change:	0	0	0	0	0	0
Prog FH Privatization: Name: KELLY SPT CTR, PA (4	2006	0% 2007	0% 2008	0% 2009	0% 2010	0% 2011
055.0						
Off Scenario Change:	0	0	-34	0	0	0
Enl Scenario Change:	0	0	-140	0	0	0
Civ Scenario Change:	0	0	-136	0	0	0
Off Prog nonBRAC Change:	0 2	0	0	0	0	0
Enl Prog nonBRAC Change:	_	0	0	1 0	0	0
Civ Prog nonBRAC Change: Stu Prog nonBRAC Change:	1 0	0 0	0 0	0	0 0	0 0
Prog FH Privatization:	0%	0%	0%	0%	0%	0%

COBRA INPUT DATA REPORT (COBRA v6.10) - Page 17 Data As Of 04/25/2005 08:54:46, Report Created 04/29/2005 12:01:58 PM

Department : Army
Scenario File : J:\RECOMMENDATION DEVELOPMENT\REVIEW FINAL\Completed\Sent to OSD\USA-0167v3 USAR C2

NORTHEAST\USA-0167v3 USAR C2 NORTHEAST-Criterion 5-COBRA\USAR C2 NEOption 04_25.CBR

Option Pkg Name: USAR C2 North East

Std Fctrs File : D:\Army COBRA 6.10\BRAC2005.SFF

INPUT SCREEN SIX - BASE PERSONNEL INFORMATION

Name: DIX, NJ (34201)	2006	2007	2008	2009	2010	2011
Off Scenario Change:	0	0	18	0	0	0
Enl Scenario Change:	0	0	23	0	0	0
Civ Scenario Change:	0	0	116	0	0	0
Off Prog nonBRAC Change:	0	0	0	0	0	0
Enl Prog nonBRAC Change:	0	0	0	0	0	0
Civ Prog nonBRAC Change:	0	0	0	0	0	0
Stu Prog nonBRAC Change:	-79	7	0	0	0	0
Prog FH Privatization:	0%	0%	0%	0%	0%	0%
Name: Pitt USARC, Corapoli,	PA					
, , ,	2006	2007	2008	2009	2010	2011
Off Scenario Change:	0	0	-23	0	0	0
Enl Scenario Change:	0	0	-37	0	0	0
Civ Scenario Change:	0	0	-51	0	0	0
Off Prog nonBRAC Change:	0	0	0	0	0	0
Enl Prog nonBRAC Change:	0	0	0	0	0	0
Civ Prog nonBRAC Change:	0	0	0	0	0	0
Stu Prog nonBRAC Change:	0	0	0	0	0	0
Prog FH Privatization:	0%	0%	0%	0%	0%	0%
Name: Fort Totten / Pyle, N					0010	
	2006	2007	2008	2009	2010	2011
Off Granavia Channet	0	0	-11		0	0
Off Scenario Change:				0		
Enl Scenario Change:	0	0	-26	0	0	0
Civ Scenario Change:	0	0	-54	0	0	0
Off Prog nonBRAC Change:	0	0	0	0	0	0
Enl Prog nonBRAC Change:	0			_	_	-
		0	0	0	0	0
Civ Prog nonBRAC Change:	0	0	0	0	0	0
Stu Prog nonBRAC Change:	0	0	0	0	0	0 0
_	0	0	0	0	0	0
Stu Prog nonBRAC Change:	0	0	0	0	0	0 0
Stu Prog nonBRAC Change: Prog FH Privatization:	0 0 0%	0 0 0% 2007	0 0 0% 2008	0 0 0% 2009	0 0 0% 2010	0 0 0 0%
Stu Prog nonBRAC Change: Prog FH Privatization: Name: Carpenter USARC, NY	0 0 0%	0 0 0%	0 0 0%	0 0 0%	0 0 0% 2010	0 0 0 0 0%
Stu Prog nonBRAC Change: Prog FH Privatization: Name: Carpenter USARC, NY Off Scenario Change:	0 0 0% 2006 	0 0 0%	0 0 0% 2008 	0 0 0%	0 0 0%	0 0 0 0 0%
Stu Prog nonBRAC Change: Prog FH Privatization: Name: Carpenter USARC, NY Off Scenario Change: Enl Scenario Change:	0 0 0% 2006 0	0 0 0%	0 0 0% 2008 -3 -5	0 0 0% 2009 0 0	0 0 0%	0 0 0 0%
Stu Prog nonBRAC Change: Prog FH Privatization: Name: Carpenter USARC, NY Off Scenario Change: Enl Scenario Change: Civ Scenario Change:	0 0 0% 2006 0 0	0 0 0% 2007 0 0	0 0 0% 2008 -3 -5 -1	0 0 0% 2009 0 0	0 0 0% 2010 0 0	0 0 0 0%
Stu Prog nonBRAC Change: Prog FH Privatization: Name: Carpenter USARC, NY Off Scenario Change: Enl Scenario Change: Civ Scenario Change: Off Prog nonBRAC Change:	0 0 0% 2006 0 0 0	0 0 0% 2007 0 0 0	0 0 0% 2008 -3 -5 -1 0	0 0 0% 2009 0 0 0	0 0 0%	0 0 0 0% 2011 0 0 0
Stu Prog nonBRAC Change: Prog FH Privatization: Name: Carpenter USARC, NY Off Scenario Change: Enl Scenario Change: Civ Scenario Change: Off Prog nonBRAC Change: Enl Prog nonBRAC Change:	0 0 0%	0 0 0%	0 0 0% 2008 -3 -5 -1 0	0 0 0% 2009 0 0 0	0 0 0%	2011 0 0 0
Stu Prog nonBRAC Change: Prog FH Privatization: Name: Carpenter USARC, NY Off Scenario Change: Enl Scenario Change: Civ Scenario Change: Off Prog nonBRAC Change: Enl Prog nonBRAC Change: Civ Prog nonBRAC Change:	0 0 0% 2006 0 0 0 0	0 0 0%	0 0 0% 2008 -3 -5 -1 0	0 0 0%	0 0 0%	2011 0 0 0 0
Stu Prog nonBRAC Change: Prog FH Privatization: Name: Carpenter USARC, NY Off Scenario Change: Enl Scenario Change: Civ Scenario Change: Off Prog nonBRAC Change: Enl Prog nonBRAC Change:	0 0 0%	0 0 0%	0 0 0% 2008 -3 -5 -1 0	0 0 0% 2009 0 0 0	0 0 0%	2011 0 0 0

COBRA INPUT DATA REPORT (COBRA v6.10) - Page 18 Data As Of 04/25/2005 08:54:46, Report Created 04/29/2005 12:01:59 PM

Department : Army
Scenario File : J:\RECOMMENDATION DEVELOPMENT\REVIEW FINAL\Completed\Sent to OSD\USA-0167v3 USAR C2

NORTHEAST\USA-0167v3 USAR C2 NORTHEAST-Criterion 5-COBRA\USAR C2 NEOption 04_25.CBR

Option Pkg Name: USAR C2 North East

Std Fctrs File : D:\Army COBRA 6.10\BRAC2005.SFF

INPUT SCREEN SEVEN - BASE MILITARY CONSTRUCTION INFORMATION

Name: HAMILTON, NY (36352)

FAC	UM	New MilCon	Rehab MilCon	TotCost(\$K)	FPG Con CF	FPG Sust CF
1714	SF	293,000	0 Default	0	137.77	4.15

Name: DIX, NJ (34201)

FAC	UM	New MilCon	Rehab MilCon	TotCost(\$K)	FPG Con CF	FPG Sust CF
6102	SF	150,000	0 Default	0	157.22	4.24
2111	SF	35,000	0 Default	0	196.52	2.03

Name: Fort Totten / Pyle, NY

FAC	UM	New MilCon	Rehab MilCon	TotCost(\$K)	FPG Con CF	FPG Sust CF
1714	SF	100,000	0 Default	0	137.77	4.15

Name: Lakehurst NAS, NJ (N48588)

FAC	UM	New MilCon	Rehab MilCon	TotCost(\$K)	FPG Con CF	FPG Sust CF
2144	SF	20,741	0 Default	0	144.69	3.56
4411	SF	30,960	0 Default	0	85.09	1.83

STANDARD FACTORS SCREEN ONE - PERSONNEL

SF File Descrip:

DI IIIC DEBCIIP			
Perc Officers Accompanied:	72.00%	Priority Placement Program:	39.97%
Perc Enlisted Accompanied:	55.00%	PPP Actions Involving PCS:	50.70%
Officer Salary(\$/Year): 124,	971.93	Civilian PCS Costs (\$): 35	5,496.00
<pre>Enlisted Salary(\$/Year): 82,</pre>	399.09	Home Sale Reimburse Rate:	10.00%
Civilian Salary(\$/Year): 59,	959.18	Max Home Sale Reimburs(\$): 50	0,000.00
Avg Unemploy Cost(\$/Week):	272.90	Home Purch Reimburse Rate:	5.00%
Unemployment Eligibility(Weeks)	: 16	Max Home Purch Reimburs(\$): 25	5,000.00
Civilians Not Willing To Move:	6.00%	Civilian Homeowning Rate:	68.40%
Civilian Turnover Rate:	9.16%	HAP Home Value Reimburse Rate:	: 13.46%
Civilian Early Retire Rate:	8.10%	HAP Homeowner Receiving Rate:	18.44%
Civilian Regular Retire Rate:	1.67%	RSE Home Value Reimburse Rate:	0.00%
Civilian RIF Pay Factor:	86.32%	RSE Homeowner Receiving Rate:	0.00%
Civ Early Retire Pay Factor:	18.03%		

STANDARD FACTORS SCREEN TWO - FACILITIES

	Ar	my	Navy	Air Force	Marines
Service Sustainment Rate	87.	 00%	93.00%	92.00%	97.00%
Unit Cost Adjustment (BOS)	10332.	0 0 0	3879.00	3032.00	3904.00
Program Management Factor:	10.00	MilCon	Site Pre	p Cost (\$/SF):	0.74
Mothball (Close) (\$/SF):	0.18	MilCon	Continge	ncy Plan Rate:	5.00%
Mothball (Deac/Realn) (\$/SF):	0.45	MilCon	Design R	ate (Medical):	13.00%
Rehab vs. MilCon (Default):	47.00%	MilCon	Design R	ate (Other):	9.00%
Rehab vs. MilCon (Red):	64.00%	MilCon	SIOH Rat	e:	6.00%
Rehab vs. MilCon (Amber):	29.00%	Discour	nt Rate f	or NPV/Payback	2.80%

COBRA INPUT DATA REPORT (COBRA v6.10) - Page 19 Data As Of 04/25/2005 08:54:46, Report Created 04/29/2005 12:01:59 PM

Department : Army
Scenario File : J:\RECOMMENDATION DEVELOPMENT\REVIEW FINAL\Completed\Sent to OSD\USA-0167v3 USAR C2

NORTHEAST\USA-0167v3 USAR C2 NORTHEAST-Criterion 5-COBRA\USAR C2 NEOption 04_25.CBR

Option Pkg Name: USAR C2 North East

Std Fctrs File : D:\Army COBRA 6.10\BRAC2005.SFF

STANDARD FACTORS SCREEN THREE - TRANSPORTATION

Material/Assigned Mil (Lb):	710	Storage-In-Transit (\$/Pers):	373.76
HHG Per Off Accomp (Lb):	15,290.00	POV Reimburse(\$/Mile):	0.20
HHG Per Enl Accomp (Lb):	9,204.00	Air Transport (\$/Pass Mile):	0.20
HHG Per Off Unaccomp (Lb):	13,712.00	IT Connect (\$/Person):	200.00
HHG Per Enl Unaccomp (Lb):	6,960.00	Misc Exp(\$/Direct Employee): 1,0	00.00
HHG Per Civilian (Lb):	18,000.00	Avg Mil Tour Length (Months):	30.02
Total HHG Cost (\$/100Lb):	8.78	One-Time Off PCS Cost(\$): 10,4	477.58
Equip Pack & Crate(\$/Ton):	180.67	One-Time Enl PCS Cost(\$): 3,9	998.52

COBRA INPUT DATA REPORT (COBRA v6.10) - Page 20 Data As Of 04/25/2005 08:54:46, Report Created 04/29/2005 12:01:59 PM

Department : Army

Scenario File : J:\RECOMMENDATION DEVELOPMENT\REVIEW FINAL\Completed\Sent to OSD\USA-0167v3 USAR C2

NORTHEAST\USA-0167v3 USAR C2 NORTHEAST-Criterion 5-COBRA\USAR C2 NEOption 04_25.CBR

Option Pkg Name: USAR C2 North East

Std Fctrs File : D:\Army COBRA 6.10\BRAC2005.SFF

FOOTNOTES FOR SCREEN ONE

PIMS # 13 USAR C2 North East (version maintaining Hamilton) USA # 167

Transform Reserve Component facilities and command and control structure throughout the Northeast Region of the United States through the following actions.

Realign Pitt USARC, Coraopolis, PA by disestablishing the HQ 99th Regional Readiness Command and establishing a Northeast Regional Readiness Command Headquarters at Ft. Dix, NJ.

Close Camp Kilmer, NJ and relocate the HQ 78th Division and establish a Sustainment Unit of Action at Ft. Dix, NJ.

Realign Ft. Totten, NY by disestablishing the HQ 77th Regional Readiness Command and establishing a Maneuver Enhancement Brigade at Ft. Dix, NJ.

Realign Ft. Sheridan IL by relocating the 244th Aviation Brigade to Ft. Dix, NJ.

Realign Ft. Dix, NJ by relocating Equipment Concentration Site 27 to the New Jersey Army National Guard Mobilization and Training Equipment Site joint facility at Lakehurst, NJ.

Close Charles Kelly Support Center and relocate units to Pitt US Army Reserve Center, PA. Close Carpenter USARC, Poughkeepsie, NY, close McDonald USARC, Jamaica, NY, close Ft. Tilden USARC, Far Rockaway, NY, close Muller USARC, Bronx, NY, and relocate units to a new Armed Forces Reserve Center at Ft. Totten, NY.

Close the United States Army Reserve Center on Ft. Hamilton, NY and relocate the New York Recruiting Battalion Headquarters and Army Reserve units into a new Armed Forces Reserve Center on Ft. Hamilton, NY. The new AFRC shall have the capacity to accommodate units from the NYARNG 47th Regiment Marcy Armory, Brooklyn and the Brooklyn Bedford Armory/OMS, Brooklyn NY if the state decides to relocate those National Guard units.

FOOTNOTES FOR SCREEN THREE

Assumptions made for personnel moves:

100% of the 244th AVN BDE will move from Fort Sheridan to Fort Dix, 8 Os, 9 Es and 17 Civ. 100% of Co A of the 228th FTS personnel will move from Willow Grove, PA to Fort Dix, 4 Os, 6 Es and 1 Civ.

50% of 99th RRC personnel at Pitt USARC will move to Dix, 22 Os, 37 Es and 50 Civ. Remainder of requirement will be

hired at Dix.

77th RRC personnel at Ernie Pyle/Fort Totten will move and fill all Sustainment BDE billets at Dix, 19 Os, 19 Es and 20 Civ. Remainder will be excess.

100% of 78th Div FTS personnel will move from Edison to Dix, 11 Os, 12 Es and 21 Civ.

10 K equip for 99th at Pitt USARC is based upon movement of records.

FOOTNOTES FOR SCREEN FOUR

Fort Hamilton - Deactivation eliminates Garrision and MP units. Enclave required for remaining Full Time Personnel (Recruiting, AAFES, ect.) and COMPO II units.

Kelly Support Center closes. By 2008 zero personnel will be assigned.

Fort Dix gains personnel and facilities as a result of relocations.

Corapolis/99th RRC assigned personnel: Officers: 45 Enl: 74 Civilians: 101

Totten/77 RRC assigned personnel: Officers: 30 Enl: 45 Civilians: 74

Kilmer USARC, Edison NJ, 78th Div assigned personnel 3 AC, 20 AGR personnel broken down as 40% Off and 60% Enlisted: Total Officers: 11 Enl: 12 Civilians: 21.

COBRA INPUT DATA REPORT (COBRA v6.10) - Page 21 Data As Of 04/25/2005 08:54:46, Report Created 04/29/2005 12:01:59 PM

Department : Army

Scenario File : J:\RECOMMENDATION DEVELOPMENT\REVIEW FINAL\Completed\Sent to OSD\USA-0167v3 USAR C2

NORTHEAST\USA-0167v3 USAR C2 NORTHEAST-Criterion 5-COBRA\USAR C2 NEOption 04_25.CBR

Option Pkg Name: USAR C2 North East

Std Fctrs File : D:\Army COBRA 6.10\BRAC2005.SFF

Carpenter personnel are TPU Full Time Equivilants changes as a result of TAA. To get FTE took # of reservists, divided by 6 and rounded up. Officers: 3 Enl: 5 Civilians: 1

244th AVE BDE, FTS Officers: 8 Enl: 9 Civilians: 17.

McDonald USARC - Shutdown

Lakehurst - Construct New ECS

Civilian Locality Pay factors for non-data-based facilities derived from OPM 2005 Pay data.

Fort Wadsworth - Construct for Hamilton.

Muller USARC - Shutdown

Fort Tilden - Shutdown

Marcy - Shutdown

Bedford - Shutdown

At Totten total of 4 buildings 155k, 46k, 20k and 10k.

FOOTNOTES FOR SCREEN FIVE

One-time cost for utilities calculated using the Army's Support Utility Tool Fort Hamilton = \$11,834K; Fort Dix = \$7,551K; Fort Totten = \$4,039K; Lakehurst = \$1,409K

ENVIRONMENTAL NON_MILCON

Fort Hamilton Environmental Costs - NEPA REC = \$5K; New Source Review = \$100K; Air Conformity Analysis = \$50K; Total = \$155K

Charles Kelly Support Facility Environmental Costs - EBS + Disposal EA = \$550K; Total = \$550K

Fort Dix Environmental Costs - New Source Review = \$100K; Air Conformity Analysis = \$50K;

NEPA REC = \$100K; Total = \$250K

Pitt USARC Environmental Costs - NEPA REC = \$5K; Total = \$5K

Fort Totten Environmental Costs - New Source Review = \$100K; Air Conformity Analysis = \$50K;

NEPA REC = \$100K; Total = \$250K

Kilmer USARC - Complex EBS = \$20K. Carpenter USARC - Basic EBS = \$8K.

Fort Sheridan - No EBS required.

McDonald USARC - Basic EBS = \$8K.

Lakehurst NAS, NJ - Locations is currently leased by the NJARNG = no NEPA costs for National Guard facilities as they are paid for by the state.

Muller USARC - Basic EBS = \$8K.

Ft. Tilden USARC - Basic EBS = \$8K.

47th Regt (Marcy) and Brooklyn (Bedford) Armories are state owned installations so no EBS costs are captured.

FOOTNOTES FOR SCREEN SIX

Kelly Support Center all personnel eliminated at shutdown.

Dix personnel gains include Ft Totten, Ft Sheridan, Edison, Willow Grove (DON-0084RA supports this recommendation by moving aviation to Ft Dix), Pitt USARC and RRSC activation. ECS personnel numbers were not counted since move is less than ten miles.

COBRA INPUT DATA REPORT (COBRA v6.10) - Page 22
Data As Of 04/25/2005 08:54:46, Report Created 04/29/2005 12:01:59 PM

Department : Army

Scenario File : J:\RECOMMENDATION DEVELOPMENT\REVIEW FINAL\Completed\Sent to OSD\USA-0167v3 USAR C2

NORTHEAST\USA-0167v3 USAR C2 NORTHEAST-Criterion 5-COBRA\USAR C2 NEOption 04_25.CBR

Option Pkg Name: USAR C2 North East

Std Fctrs File : D:\Army COBRA 6.10\BRAC2005.SFF

50% of 99th RRC personnel will move to Dix, 22 Os, 37 Es and 50 Civ (see screen 3). Requirement at Fort Dix is 40 Os, 60 Es and 166 Civ. This will require hiring 18 Os, 23 Es and 116 Civ at Dix.

Personnel not moving from Corapolis (one half authorized) result in a reduction of 23 Os, 37 Es and 51 Civ.

Fort Totten loses are a result of 77th RRC (with 30 Os, 45 Es and 74 Civ) converting to Sustainment BDE (with 19 Os, 19 Es and 20 Civ. Loss is 11 Os, 26 Es and 54 Civ.

Fort Hamilton losses are based upon the garrison staff numbers extracted from the installation briefing. All tenant unit personnel were moved to Bas

Carpenter USARC (Poughkeepsie) personnel loses due to TAA reduction (Det 1, HOSP SURG, WSCEA2) based upon Reserve Full Time Equivalent Conversion.

Programmed reductions inputs to show elimination of all Kelly Support Center Personnel by 2008.

FOOTNOTES FOR SCREEN SEVEN

Construction of new facilities to meet transformational objectives.

Fort Dix - Construct 150k SF for the RRSC, 78th Division, Sustainment BDE and Aviation headquarters being constructed at Dix. 35K SF for Aircraft Hangar for Co A 228th.

Fort Totten - Construct 100K SF to consolidate units from the New York area.

Lakehurst - Construct 20,741SF of Maint and 30,960 Storage for ECS.

Fort Hamilton - Construct 293K SF (6100 General Admin) to provides facilities for the displaced reservist from Fort Hamilton and other reserve units from the New York Area.

FOOTNOTES FOR SCREEN EIGHT

Enclave 300K SF for MEPS, Commisary, and other required support facities.

Housing will be privatized.

Construct AFRC (193k SF) for NYARNG units from Marcy and Bedford and USAR units on Fort Hamilton.

TOTAL COBRA MILITARY CONSTRUCTION ASSETS REPORT (COBRA v6.10) Data As Of 04/25/2005 08:54:46, Report Created 04/29/2005 12:02:08 PM

Department : Army
Scenario File : J:\RECOMMENDATION DEVELOPMENT\REVIEW FINAL\Completed\Sent to OSD\USA-0167v3 USAR C2

NORTHEAST\USA-0167v3 USAR C2 NORTHEAST-Criterion 5-COBRA\USAR C2 NEOption 04_25.CBR

Option Pkg Name: USAR C2 North East

Std Fctrs File : D:\Army COBRA 6.10\BRAC2005.SFF

	Total	Milcon Cost	Total
Base Name	MilCon*	Avoidence	Net Costs
HAMILTON	66,837,656	0	66,837,656
KELLY SPT CTR	0	0	0
DIX	42,647,027	0	42,647,027
Pitt USARC, Corapoli	0	0	0
Fort Totten / Pyle	22,811,487	0	22,811,487
Kilmer USARC, Edison	0	0	0
Carpenter USARC	0	0	0
FT Sheridan	0	0	0
McDonald USARC, Jama	0	0	0
Lakehurst NAS	41,702	0	41,702
Muller USARC Bronx	0	0	0
Fort Tilden USARC Qu	0	0	0
47th Regt(Marcy)	0	0	0
Brooklyn (Bedford)	0	0	0
Totals:	132,337,871	0	132,337,871

^{*} All MilCon Costs include Design, Site Preparation, Contingency Planning, and SIOH Costs where applicable.

COBRA MILITARY CONSTRUCTION ASSETS REPORT (COBRA v6.10) - Page 2 Data As Of 04/25/2005 08:54:46, Report Created 04/29/2005 12:02:08 PM

Department : Army
Scenario File : J:\RECOMMENDATION DEVELOPMENT\REVIEW FINAL\Completed\Sent to OSD\USA-0167v3 USAR C2

NORTHEAST\USA-0167v3 USAR C2 NORTHEAST-Criterion 5-COBRA\USAR C2 NEOption 04_25.CBR

Option Pkg Name: USAR C2 North East

Std Fctrs File : D:\Army COBRA 6.10\BRAC2005.SFF

MilCon for Base: HAMILTON, NY (36352)

FAC Title	UM	New MilCon	New Cost*	Using Rehab Rehab Type	Rehab Cost*	Total Cost*
1714 Reserve Component Training Facility	SF	293,000	66,838	0 Default	0	66,838
			Total Construction Cost: - Construction Cost Avoid:			66,838
				Total Net Milcon C	ost:	66,838

^{*} All MilCon Costs include Design, Site Preparation, Contingency Planning, and SIOH Costs where applicable.

COBRA MILITARY CONSTRUCTION ASSETS REPORT (COBRA v6.10) - Page 3 Data As Of 04/25/2005 08:54:46, Report Created 04/29/2005 12:02:08 PM

Department : Army
Scenario File : J:\RECOMMENDATION DEVELOPMENT\REVIEW FINAL\Completed\Sent to OSD\USA-0167v3 USAR C2

NORTHEAST\USA-0167v3 USAR C2 NORTHEAST-Criterion 5-COBRA\USAR C2 NEOption 04_25.CBR

Option Pkg Name: USAR C2 North East

Std Fctrs File : D:\Army COBRA 6.10\BRAC2005.SFF

MilCon for Base: DIX, NJ (34201)

FAC Title	UM	New MilCon	New Cost*	Using Rehab Rehab Type	Rehab Cost*	Total Cost*
6102 Large Unit Headquarters Building 2111 Aircraft Maintenance Hangar	SF SF	150,000 35,000	33,023 9,624	0 Default 0 Default	0 0	33,023 9,624
			-	Total Construction Co Construction Cost Avo		42,647
				Total Net Milcon Co	ost:	42,647

^{*} All MilCon Costs include Design, Site Preparation, Contingency Planning, and SIOH Costs where applicable.

COBRA MILITARY CONSTRUCTION ASSETS REPORT (COBRA v6.10) - Page 4 Data As Of 04/25/2005 08:54:46, Report Created 04/29/2005 12:02:08 PM

Department : Army
Scenario File : J:\RECOMMENDATION DEVELOPMENT\REVIEW FINAL\Completed\Sent to OSD\USA-0167v3 USAR C2

NORTHEAST\USA-0167v3 USAR C2 NORTHEAST-Criterion 5-COBRA\USAR C2 NEOption 04_25.CBR

Option Pkg Name: USAR C2 North East

Std Fctrs File : D:\Army COBRA 6.10\BRAC2005.SFF

MilCon for Base: Fort Totten / Pyle, NY

FAC Title	UM	New MilCon	New Cost*	Using Rehab Rehab Type	Rehab Cost*	Total Cost*
1714 Reserve Component Training Facility	SF	100,000	22,811	0 Default	0	22,811
			Total Construction Cost: - Construction Cost Avoid:			22,811
				Total Net Milcon C	ost:	22,811

^{*} All MilCon Costs include Design, Site Preparation, Contingency Planning, and SIOH Costs where applicable.

COBRA MILITARY CONSTRUCTION ASSETS REPORT (COBRA v6.10) - Page 5 Data As Of 04/25/2005 08:54:46, Report Created 04/29/2005 12:02:08 PM

Department : Army
Scenario File : J:\RECOMMENDATION DEVELOPMENT\REVIEW FINAL\Completed\Sent to OSD\USA-0167v3 USAR C2

NORTHEAST\USA-0167v3 USAR C2 NORTHEAST-Criterion 5-COBRA\USAR C2 NEOption 04_25.CBR

Option Pkg Name: USAR C2 North East

Std Fctrs File : D:\Army COBRA 6.10\BRAC2005.SFF

MilCon for Base: Lakehurst NAS, NJ (N48588)

FAC Title	UM	New MilCon	New Cost*	Using Rehab Rehab Type	Rehab Cost*	Total Cost*
2144 Vehicle Maintenance Shop, Reserve 4411 Covered Storage Building, Depot	SF SF	20,741	17 25	0 Default 0 Default	0 0	17 25
				Total Construction C Construction Cost Av		42 0
				Total Net Milcon C	!ost:	42

^{*} All MilCon Costs include Design, Site Preparation, Contingency Planning, and SIOH Costs where applicable.

COBRA NET PRESENT VALUES REPORT (COBRA v6.10) Data As Of 04/25/2005 08:54:46, Report Created 04/29/2005 12:02:10 PM

Department : Army
Scenario File : J:\RECOMMENDATION DEVELOPMENT\REVIEW FINAL\Completed\Sent to OSD\USA-0167v3 USAR C2

NORTHEAST\USA-0167v3 USAR C2 NORTHEAST-Criterion 5-COBRA\USAR C2 NEOption 04_25.CBR

Option Pkg Name: USAR C2 North East

Std Fctrs File : D:\Army COBRA 6.10\BRAC2005.SFF

Year	Cost(\$)	Adjusted Cost(\$)	NPV(\$)
2006 2007 2008 2009 2010 2011 2012 2013	10,030,799 148,898,474 -8,859,969 -35,249,971 -35,249,971 -35,249,971 -35,902,309 -35,902,309	9,893,250 142,856,688 -8,268,932 -32,002,423 -31,130,762 -30,282,842 -30,003,170 -29,185,963	9,893,250 152,749,937 144,481,006 112,478,582 81,347,820 51,064,978 21,061,808 -8,124,155
2014 2015 2016 2017 2018 2019 2020 2021 2022 2023 2024	-35,902,309 -35,902,309 -35,902,309 -35,902,309 -35,902,309 -35,902,309 -35,902,309 -35,902,309 -35,902,309 -35,902,309 -35,902,309 -35,902,309	-28,391,014 -27,617,718 -26,865,485 -26,133,740 -25,421,926 -24,729,500 -24,055,934 -23,400,714 -22,763,340 -22,143,327 -21,540,201	-36,515,169 -64,132,887 -90,998,372 -117,132,112 -142,554,038 -167,283,538 -191,339,472 -214,740,186 -237,503,527 -259,646,854 -281,187,055
2025	-35,902,309	-20,953,503	-302,140,559

TOTAL COBRA ONE-TIME COST REPORT (COBRA v6.10) - Page 1/15 Data As Of 04/25/2005 08:54:46, Report Created 04/29/2005 12:02:09 PM

Department : Army
Scenario File : J:\RECOMMENDATION DEVELOPMENT\REVIEW FINAL\Completed\Sent to OSD\USA-0167v3 USAR C2

NORTHEAST\USA-0167v3 USAR C2 NORTHEAST-Criterion 5-COBRA\USAR C2 NEOption 04_25.CBR

Option Pkg Name: USAR C2 North East

Std Fctrs File : D:\Army COBRA 6.10\BRAC2005.SFF

Category	Cost	Sub-Total
Construction Military Construction Total - Construction	132,337,871	132,337,871
Personnel Civilian RIF Civilian Early Retirement Eliminated Military PCS Unemployment Total - Personnel	5,146,413 319,614 1,575,600 391,688	7,433,316
Overhead Program Management Cost Support Contract Termination Mothball / Shutdown Total - Overhead	1,626,456 0 278,640	1,905,096
Moving Civilian Moving Civilian PPP Military Moving Freight Information Technologies One-Time Moving Costs Total - Moving	1,303,546 1,703,808 315,015 96,913 39,400	3,458,682
Other HAP / RSE Environmental Mitigation Costs Mission Contract Startup and Termination One-Time Unique Costs Total - Other	0 1,262,000 0 24,833,000	26,095,000
Total One-Time Costs		171,229,965
One-Time Savings Military Construction Cost Avoidances Military Moving One-Time Moving Savings Environmental Mitigation Savings One-Time Unique Savings	0 309,116 0 0	
Total One-Time Savings		309,116
Total Net One-Time Costs		170,920,849

COBRA ONE-TIME COST REPORT (COBRA v6.10) - Page 2/15 Data As Of 04/25/2005 08:54:46, Report Created 04/29/2005 12:02:09 PM

Department : Army
Scenario File : J:\RECOMMENDATION DEVELOPMENT\REVIEW FINAL\Completed\Sent to OSD\USA-0167v3 USAR C2

NORTHEAST\USA-0167v3 USAR C2 NORTHEAST-Criterion 5-COBRA\USAR C2 NEOption 04_25.CBR

Option Pkg Name: USAR C2 North East

Std Fctrs File : D:\Army COBRA 6.10\BRAC2005.SFF

Base: HAMILTON, NY (36352)

Category	Cost	Sub-Total
Construction Military Construction Total - Construction	66,837,656	66,837,656
Personnel Civilian RIF Civilian Early Retirement Eliminated Military PCS Unemployment Total - Personnel	0 0 0 0	0
Overhead Program Management Cost Support Contract Termination Mothball / Shutdown Total - Overhead	0 0 0	0
Moving Civilian Moving Civilian PPP Military Moving Freight Information Technologies One-Time Moving Costs Total - Moving	0 0 0 0 0	0
Other HAP / RSE Environmental Mitigation Costs Mission Contract Startup and Termination One-Time Unique Costs Total - Other	0 155,000 0 11,834,000	11,989,000
Total One-Time Costs		78,826,656
One-Time Savings Military Construction Cost Avoidances Military Moving One-Time Moving Savings Environmental Mitigation Savings One-Time Unique Savings	0 0 0 0	
Total One-Time Savings		0
Total Net One-Time Costs		78,826,656

COBRA ONE-TIME COST REPORT (COBRA v6.10) - Page 3/15 Data As Of 04/25/2005 08:54:46, Report Created 04/29/2005 12:02:09 PM

Department : Army
Scenario File : J:\RECOMMENDATION DEVELOPMENT\REVIEW FINAL\Completed\Sent to OSD\USA-0167v3 USAR C2

NORTHEAST\USA-0167v3 USAR C2 NORTHEAST-Criterion 5-COBRA\USAR C2 NEOption 04_25.CBR

Option Pkg Name: USAR C2 North East

Std Fctrs File : D:\Army COBRA 6.10\BRAC2005.SFF

Base: KELLY SPT CTR, PA (42624) (All values in 2005 Constant Dollars)

Category	Cost	Sub-Total
Construction Military Construction Total - Construction	0	0
Personnel Civilian RIF Civilian Early Retirement Eliminated Military PCS Unemployment Total - Personnel	3,271,700 131,879 916,030 253,707	4,573,317
Overhead Program Management Cost Support Contract Termination Mothball / Shutdown Total - Overhead	1,626,456 0 102,960	1,729,416
Moving Civilian Moving Civilian PPP Military Moving Freight Information Technologies One-Time Moving Costs Total - Moving	0 958,392 0 0 0	958,392
Other HAP / RSE Environmental Mitigation Costs Mission Contract Startup and Termination One-Time Unique Costs Total - Other	0 550,000 0 0	550,000
Total One-Time Costs		7,811,125
One-Time Savings Military Construction Cost Avoidances Military Moving One-Time Moving Savings Environmental Mitigation Savings One-Time Unique Savings	0 0 0 0 0	
Total One-Time Savings		0
Total Net One-Time Costs		7,811,125

COBRA ONE-TIME COST REPORT (COBRA v6.10) - Page 4/15 Data As Of 04/25/2005 08:54:46, Report Created 04/29/2005 12:02:09 PM

Department : Army
Scenario File : J:\RECOMMENDATION DEVELOPMENT\REVIEW FINAL\Completed\Sent to OSD\USA-0167v3 USAR C2

NORTHEAST\USA-0167v3 USAR C2 NORTHEAST-Criterion 5-COBRA\USAR C2 NEOption 04_25.CBR

Option Pkg Name: USAR C2 North East

Std Fctrs File : D:\Army COBRA 6.10\BRAC2005.SFF

Base: DIX, NJ (34201)

Category	Cost	Sub-Total
Construction Military Construction Total - Construction	42,647,027	42,647,027
Personnel Civilian RIF Civilian Early Retirement Eliminated Military PCS Unemployment Total - Personnel	0 0 0	0
Overhead Program Management Cost Support Contract Termination Mothball / Shutdown Total - Overhead	0 0 22,500	22,500
Moving Civilian Moving Civilian PPP Military Moving Freight Information Technologies One-Time Moving Costs Total - Moving	0 0 0 0 0	0
Other HAP / RSE Environmental Mitigation Costs Mission Contract Startup and Termination One-Time Unique Costs Total - Other	0 250,000 0 7,551,000	7,801,000
Total One-Time Costs		50,470,527
One-Time Savings Military Construction Cost Avoidances Military Moving One-Time Moving Savings Environmental Mitigation Savings One-Time Unique Savings	0 0 0 0	
Total One-Time Savings		0
Total Net One-Time Costs		50,470,527

COBRA ONE-TIME COST REPORT (COBRA v6.10) - Page 5/15 Data As Of 04/25/2005 08:54:46, Report Created 04/29/2005 12:02:09 PM

Department : Army
Scenario File : J:\RECOMMENDATION DEVELOPMENT\REVIEW FINAL\Completed\Sent to OSD\USA-0167v3 USAR C2

NORTHEAST\USA-0167v3 USAR C2 NORTHEAST-Criterion 5-COBRA\USAR C2 NEOption 04_25.CBR

Option Pkg Name: USAR C2 North East

Std Fctrs File : D:\Army COBRA 6.10\BRAC2005.SFF

Base: Pitt USARC, Corapoli, PA (All values in 2005 Constant Dollars)

Category	Cost	Sub-Total
Construction Military Construction Total - Construction	0	0
Personnel Civilian RIF Civilian Early Retirement Eliminated Military PCS Unemployment Total - Personnel	642,539 97,607 388,929 48,961	1,178,037
Overhead Program Management Cost Support Contract Termination Mothball / Shutdown Total - Overhead	0 0 0	0
Moving Civilian Moving Civilian PPP Military Moving Freight Information Technologies One-Time Moving Costs Total - Moving	782,631 354,960 162,351 55,014 21,800	1,376,756
Other HAP / RSE Environmental Mitigation Costs Mission Contract Startup and Termination One-Time Unique Costs Total - Other	0 5,000 0 0	5,000
Total One-Time Costs		2,559,793
One-Time Savings Military Construction Cost Avoidances Military Moving One-Time Moving Savings Environmental Mitigation Savings One-Time Unique Savings	0 151,280 0 0	
Total One-Time Savings		151,280
Total Net One-Time Costs		2,408,513

COBRA ONE-TIME COST REPORT (COBRA v6.10) - Page 6/15 Data As Of 04/25/2005 08:54:46, Report Created 04/29/2005 12:02:09 PM

Department : Army
Scenario File : J:\RECOMMENDATION DEVELOPMENT\REVIEW FINAL\Completed\Sent to OSD\USA-0167v3 USAR C2

NORTHEAST\USA-0167v3 USAR C2 NORTHEAST-Criterion 5-COBRA\USAR C2 NEOption 04_25.CBR

Option Pkg Name: USAR C2 North East

Std Fctrs File : D:\Army COBRA 6.10\BRAC2005.SFF

Base: Fort Totten / Pyle, NY

Category	Cost	Sub-Total
Construction Military Construction Total - Construction	22,811,487	22,811,487
Personnel Civilian RIF Civilian Early Retirement Eliminated Military PCS Unemployment Total - Personnel	1,108,630 77,188 219,215 80,118	1,485,151
Overhead Program Management Cost Support Contract Termination Mothball / Shutdown Total - Overhead	0 0 34,200	34,200
Moving Civilian Moving Civilian PPP Military Moving Freight Information Technologies One-Time Moving Costs Total - Moving	288,088 390,456 84,528 25,885 11,600	800,557
Other HAP / RSE Environmental Mitigation Costs Mission Contract Startup and Termination One-Time Unique Costs Total - Other	0 250,000 0 4,039,000	4,289,000
Total One-Time Costs		29,420,394
One-Time Savings Military Construction Cost Avoidances Military Moving One-Time Moving Savings Environmental Mitigation Savings One-Time Unique Savings	0 109,945 0 0	
Total One-Time Savings		109,945
Total Net One-Time Costs		29,310,449

COBRA ONE-TIME COST REPORT (COBRA v6.10) - Page 7/15 Data As Of 04/25/2005 08:54:46, Report Created 04/29/2005 12:02:10 PM

Department : Army
Scenario File : J:\RECOMMENDATION DEVELOPMENT\REVIEW FINAL\Completed\Sent to OSD\USA-0167v3 USAR C2

NORTHEAST\USA-0167v3 USAR C2 NORTHEAST-Criterion 5-COBRA\USAR C2 NEOption 04_25.CBR

Option Pkg Name: USAR C2 North East

Std Fctrs File : D:\Army COBRA 6.10\BRAC2005.SFF

Base: Kilmer USARC, Edison, NJ (All values in 2005 Constant Dollars)

Category	Cost	Sub-Total
Construction Military Construction Total - Construction	0	0
Personnel Civilian RIF Civilian Early Retirement Eliminated Military PCS Unemployment Total - Personnel	0 0 0 0	0
Overhead Program Management Cost Support Contract Termination Mothball / Shutdown Total - Overhead	0 0 17,460	17,460
Moving Civilian Moving Civilian PPP Military Moving Freight Information Technologies One-Time Moving Costs Total - Moving	0 0 0 0 0	0
Other HAP / RSE Environmental Mitigation Costs Mission Contract Startup and Termination One-Time Unique Costs Total - Other	20,000 0 0	20,000
Total One-Time Costs		37,460
One-Time Savings Military Construction Cost Avoidances Military Moving One-Time Moving Savings Environmental Mitigation Savings One-Time Unique Savings	0 0 0 0	
Total One-Time Savings		0
Total Net One-Time Costs		37,460

COBRA ONE-TIME COST REPORT (COBRA v6.10) - Page 8/15 Data As Of 04/25/2005 08:54:46, Report Created 04/29/2005 12:02:10 PM

Department : Army
Scenario File : J:\RECOMMENDATION DEVELOPMENT\REVIEW FINAL\Completed\Sent to OSD\USA-0167v3 USAR C2

NORTHEAST\USA-0167v3 USAR C2 NORTHEAST-Criterion 5-COBRA\USAR C2 NEOption 04_25.CBR

Option Pkg Name: USAR C2 North East

Std Fctrs File : D:\Army COBRA 6.10\BRAC2005.SFF

Base: Carpenter USARC, NY

(All values in 2005 Constant Dollars)

Category	Cost	Sub-Total
Construction Military Construction Total - Construction	0	0
Personnel Civilian RIF Civilian Early Retirement Eliminated Military PCS Unemployment Total - Personnel	61,590 0 51,425 4,451	117,467
Overhead Program Management Cost Support Contract Termination Mothball / Shutdown Total - Overhead	0 0 2,520	2,520
Moving Civilian Moving Civilian PPP Military Moving Freight Information Technologies One-Time Moving Costs Total - Moving	0 0 0 0 0	0
Other HAP / RSE Environmental Mitigation Costs Mission Contract Startup and Termination One-Time Unique Costs Total - Other	0 8,000 0 0	8,000
Total One-Time Costs		127,987
One-Time Savings Military Construction Cost Avoidances Military Moving One-Time Moving Savings Environmental Mitigation Savings One-Time Unique Savings	0 0 0 0 0	
Total One-Time Savings		0
Total Net One-Time Costs		127,987

COBRA ONE-TIME COST REPORT (COBRA v6.10) - Page 9/15 Data As Of 04/25/2005 08:54:46, Report Created 04/29/2005 12:02:10 PM

Department : Army
Scenario File : J:\RECOMMENDATION DEVELOPMENT\REVIEW FINAL\Completed\Sent to OSD\USA-0167v3 USAR C2

NORTHEAST\USA-0167v3 USAR C2 NORTHEAST-Criterion 5-COBRA\USAR C2 NEOption 04_25.CBR

Option Pkg Name: USAR C2 North East

Std Fctrs File : D:\Army COBRA 6.10\BRAC2005.SFF

Base: FT Sheridan, IL

(All values in 2005 Constant Dollars)

Category	Cost	Sub-Total
Construction Military Construction Total - Construction	0	0
Personnel Civilian RIF Civilian Early Retirement Eliminated Military PCS Unemployment Total - Personnel	61,953 12,940 0 4,451	79,344
Overhead Program Management Cost Support Contract Termination Mothball / Shutdown Total - Overhead	0 0 0	0
Moving Civilian Moving Civilian PPP Military Moving Freight Information Technologies One-Time Moving Costs Total - Moving	232,826 0 68,136 16,014 6,000	322,976
Other HAP / RSE Environmental Mitigation Costs Mission Contract Startup and Termination One-Time Unique Costs Total - Other	0 0 0 0	0
Total One-Time Costs		402,320
One-Time Savings Military Construction Cost Avoidances Military Moving One-Time Moving Savings Environmental Mitigation Savings One-Time Unique Savings	0 47,891 0 0	
Total One-Time Savings		47,891
Total Net One-Time Costs		354,429

COBRA ONE-TIME COST REPORT (COBRA v6.10) - Page 10/15 Data As Of 04/25/2005 08:54:46, Report Created 04/29/2005 12:02:10 PM

Department : Army
Scenario File : J:\RECOMMENDATION DEVELOPMENT\REVIEW FINAL\Completed\Sent to OSD\USA-0167v3 USAR C2

NORTHEAST\USA-0167v3 USAR C2 NORTHEAST-Criterion 5-COBRA\USAR C2 NEOption 04_25.CBR

Option Pkg Name: USAR C2 North East

Std Fctrs File : D:\Army COBRA 6.10\BRAC2005.SFF

Base: McDonald USARC, Jama, NY (All values in 2005 Constant Dollars)

Category	Cost	Sub-Total
Construction Military Construction Total - Construction	0	0
Personnel Civilian RIF Civilian Early Retirement Eliminated Military PCS Unemployment Total - Personnel	0 0 0 0	0
Overhead Program Management Cost Support Contract Termination Mothball / Shutdown Total - Overhead	0 0 6,840	6,840
Moving Civilian Moving Civilian PPP Military Moving Freight Information Technologies One-Time Moving Costs Total - Moving	0 0 0 0 0	0
Other HAP / RSE Environmental Mitigation Costs Mission Contract Startup and Termination One-Time Unique Costs Total - Other	0 8,000 0	8,000
Total One-Time Costs		14,840
One-Time Savings Military Construction Cost Avoidances Military Moving One-Time Moving Savings Environmental Mitigation Savings One-Time Unique Savings	0 0 0 0	
Total One-Time Savings		0
Total Net One-Time Costs		14,840

COBRA ONE-TIME COST REPORT (COBRA v6.10) - Page 11/15 Data As Of 04/25/2005 08:54:46, Report Created 04/29/2005 12:02:10 PM

Department : Army
Scenario File : J:\RECOMMENDATION DEVELOPMENT\REVIEW FINAL\Completed\Sent to OSD\USA-0167v3 USAR C2

NORTHEAST\USA-0167v3 USAR C2 NORTHEAST-Criterion 5-COBRA\USAR C2 NEOption 04_25.CBR

Option Pkg Name: USAR C2 North East

Std Fctrs File : D:\Army COBRA 6.10\BRAC2005.SFF

Base: Lakehurst NAS, NJ (N48588) (All values in 2005 Constant Dollars)

Construction	
Military Construction 41,702	
Total - Construction 41,	02
Personnel	
Civilian RIF 0	
Civilian Early Retirement 0	
Eliminated Military PCS 0	
Unemployment 0	
Total - Personnel	0
Overhead	
Program Management Cost 0	
Support Contract Termination 0	
Mothball / Shutdown 0	
Total - Overhead	0
Moving	
Civilian Moving 0	
Civilian PPP 0	
Military Moving 0	
Freight 0	
Information Technologies 0	
One-Time Moving Costs 0	
Total - Moving	0
Other	
HAP / RSE 0	
Environmental Mitigation Costs 0	
Mission Contract Startup and Termination 0	
One-Time Unique Costs 1,409,000	
Total - Other 1,409,000 1,409,000	000
10tal - Other 1,407,0	
Total One-Time Costs 1,450,	02
One-Time Savings	
Military Construction Cost Avoidances 0	
Military Moving 0	
One-Time Moving Savings 0	
Environmental Mitigation Savings 0	
One-Time Unique Savings 0	
Total One-Time Savings	0
Total Net One-Time Costs 1,450,	02

COBRA ONE-TIME COST REPORT (COBRA v6.10) - Page 12/15 Data As Of 04/25/2005 08:54:46, Report Created 04/29/2005 12:02:10 PM

Department : Army
Scenario File : J:\RECOMMENDATION DEVELOPMENT\REVIEW FINAL\Completed\Sent to OSD\USA-0167v3 USAR C2

NORTHEAST\USA-0167v3 USAR C2 NORTHEAST-Criterion 5-COBRA\USAR C2 NEOption 04_25.CBR

Option Pkg Name: USAR C2 North East

Std Fctrs File : D:\Army COBRA 6.10\BRAC2005.SFF

Base: Muller USARC Bronx, NY

(All values in 2005 Constant Dollars)

Category	Cost	Sub-Total
Construction Military Construction Total - Construction	0	0
Personnel Civilian RIF Civilian Early Retirement Eliminated Military PCS Unemployment Total - Personnel	0 0 0 0	0
Overhead Program Management Cost Support Contract Termination Mothball / Shutdown Total - Overhead	0 0 9,900	9,900
Moving Civilian Moving Civilian PPP Military Moving Freight Information Technologies One-Time Moving Costs Total - Moving	0 0 0 0 0	0
Other HAP / RSE Environmental Mitigation Costs Mission Contract Startup and Termination One-Time Unique Costs Total - Other	0 8,000 0 0	8,000
Total One-Time Costs		17,900
One-Time Savings Military Construction Cost Avoidances Military Moving One-Time Moving Savings Environmental Mitigation Savings One-Time Unique Savings	0 0 0 0	
Total One-Time Savings		0
Total Net One-Time Costs		17,900

COBRA ONE-TIME COST REPORT (COBRA v6.10) - Page 13/15 Data As Of 04/25/2005 08:54:46, Report Created 04/29/2005 12:02:10 PM

Department : Army
Scenario File : J:\RECOMMENDATION DEVELOPMENT\REVIEW FINAL\Completed\Sent to OSD\USA-0167v3 USAR C2

NORTHEAST\USA-0167v3 USAR C2 NORTHEAST-Criterion 5-COBRA\USAR C2 NEOption 04_25.CBR

Option Pkg Name: USAR C2 North East

Std Fctrs File : D:\Army COBRA 6.10\BRAC2005.SFF

Base: Fort Tilden USARC Qu, NY (All values in 2005 Constant Dollars)

Category	Cost	Sub-Total
Construction Military Construction Total - Construction	0	0
Personnel Civilian RIF Civilian Early Retirement Eliminated Military PCS Unemployment Total - Personnel	0 0 0 0	0
Overhead Program Management Cost Support Contract Termination Mothball / Shutdown Total - Overhead	0 0 4,860	4,860
Moving Civilian Moving Civilian PPP Military Moving Freight Information Technologies One-Time Moving Costs Total - Moving	0 0 0 0 0	0
Other HAP / RSE Environmental Mitigation Costs Mission Contract Startup and Termination One-Time Unique Costs Total - Other	0 8,000 0 0	8,000
Total One-Time Costs		12,860
One-Time Savings Military Construction Cost Avoidances Military Moving One-Time Moving Savings Environmental Mitigation Savings One-Time Unique Savings	0 0 0 0	
Total One-Time Savings		0
Total Net One-Time Costs		12,860

COBRA ONE-TIME COST REPORT (COBRA v6.10) - Page 14/15 Data As Of 04/25/2005 08:54:46, Report Created 04/29/2005 12:02:10 PM

Department : Army
Scenario File : J:\RECOMMENDATION DEVELOPMENT\REVIEW FINAL\Completed\Sent to OSD\USA-0167v3 USAR C2

NORTHEAST\USA-0167v3 USAR C2 NORTHEAST-Criterion 5-COBRA\USAR C2 NEOption 04_25.CBR

Option Pkg Name: USAR C2 North East

Std Fctrs File : D:\Army COBRA 6.10\BRAC2005.SFF

Base: 47th Regt(Marcy), NY

(All values in 2005 Constant Dollars)

Category	Cost	Sub-Total
Construction Military Construction Total - Construction	0	0
Personnel Civilian RIF Civilian Early Retirement Eliminated Military PCS Unemployment Total - Personnel	0 0 0 0	0
Overhead Program Management Cost Support Contract Termination Mothball / Shutdown Total - Overhead	0 0 41,400	41,400
Moving Civilian Moving Civilian PPP Military Moving Freight Information Technologies One-Time Moving Costs Total - Moving	0 0 0 0 0	0
Other HAP / RSE Environmental Mitigation Costs Mission Contract Startup and Termination One-Time Unique Costs Total - Other	0 0 0 0	0
Total One-Time Costs		41,400
One-Time Savings Military Construction Cost Avoidances Military Moving One-Time Moving Savings Environmental Mitigation Savings One-Time Unique Savings	0 0 0 0 0	
Total One-Time Savings		0
Total Net One-Time Costs		41,400

COBRA ONE-TIME COST REPORT (COBRA v6.10) - Page 15/15 Data As Of 04/25/2005 08:54:46, Report Created 04/29/2005 12:02:10 PM

Department : Army
Scenario File : J:\RECOMMENDATION DEVELOPMENT\REVIEW FINAL\Completed\Sent to OSD\USA-0167v3 USAR C2

NORTHEAST\USA-0167v3 USAR C2 NORTHEAST-Criterion 5-COBRA\USAR C2 NEOption 04_25.CBR

Option Pkg Name: USAR C2 North East

Std Fctrs File : D:\Army COBRA 6.10\BRAC2005.SFF

Base: Brooklyn (Bedford), NY

(All values in 2005 Constant Dollars)

Category	Cost	Sub-Total
Construction Military Construction Total - Construction	0	0
Personnel Civilian RIF Civilian Early Retirement Eliminated Military PCS Unemployment Total - Personnel	0 0 0 0	0
Overhead Program Management Cost Support Contract Termination Mothball / Shutdown Total - Overhead	0 0 36,000	36,000
Moving Civilian Moving Civilian PPP Military Moving Freight Information Technologies One-Time Moving Costs Total - Moving	0 0 0 0 0	0
Other HAP / RSE Environmental Mitigation Costs Mission Contract Startup and Termination One-Time Unique Costs Total - Other	0 0 0 0	0
Total One-Time Costs	0 0 0 0	36,000
Total One-Time Savings		0
Total Net One-Time Costs		36,000

COBRA SUSTAINMENT/RECAP/BOS/HOUSING CHANGE REPORT (COBRA v6.10) Data As Of 04/25/2005 08:54:46, Report Created 04/29/2005 12:02:09 PM

Department : Army
Scenario File : J:\RECOMMENDATION DEVELOPMENT\REVIEW FINAL\Completed\Sent to OSD\USA-0167v3 USAR C2

NORTHEAST\USA-0167v3 USAR C2 NORTHEAST-Criterion 5-COBRA\USAR C2 NEOption 04_25.CBR

Option Pkg Name: USAR C2 North East

Net Change(\$K)	2006	2007	2008	2009	2010	2011	Total	Beyond
Sustain Change	0	2,596	-1,729	-1,729	-1,729	-1,729	-4,319	-2,381
Recap Change	-2,254	-1,076	-1,417	-1,417	-1,417	-1,417	-8,998	-1,417
BOS Change	0	0	-548	-549	-549	, -549	-2,194	-549
Housing Change	0	0	0	0	0	0	0	0
TOTAL CHANGES	-2,254	1,520	-3,694	-3,694	-3,694	-3,694	-15,511	-4,347
HAMILTON, NY (363	52)							
Net Change(\$K)	2006	2007	2008	2009	2010	2011	Total	Beyond
Sustain Change	0	1,439	1,439	1,439	1,439	1,439	7,193	1,439
Recap Change	0	595	595	595	595	595	2,977	595
BOS Change	0	0	0	0	0	0	0	0
Housing Change	0	0	0	0	0	0	0	0
TOTAL CHANGES	0	2,034	2,034	2,034	2,034	2,034	10,170	2,034
KELLY SPT CTR, PA	(42624)							
Net Change(\$K)	2006	2007	2008	2009	2010	2011	Total	Beyond
Sustain Change	0	0	-191	-191	-191	-191	-763	-224
Recap Change	-644	-644	-644	-644	-644	-644	-3,862	-644
BOS Change	0	0	-2,141	-2,141	-2,141	-2,141	-8,565	-2,141
Housing Change	0	0	0	0	0	0	0	0
TOTAL CHANGES	-644	-644	-2,976	-2,976	-2,976	-2,976	-13,191	-3,009
DIX, NJ (34201)								
Net Change(\$K)	2006	2007	2008	2009	2010	2011	Total	Beyond
Sustain Change	0	666	468	468	468	468	2,540	468
Recap Change	0	380	207	207	207	207	1,210	207
BOS Change	0	0	1,593	1,593	1,593	1,593	6,370	1,593
Housing Change	0	0	0	0	0	0	0	0
TOTAL CHANGES	0	1,046	2,268	2,268	2,268	2,268	10,120	2,268
Pitt USARC, Corap	oli, PA							
Net Change(\$K)	2006	2007	2008	2009	2010	2011	Total	Beyond
Sustain Change	0	0	0	0	0	0	0	0
Recap Change	0	0	0	0	0	0	0	0
BOS Change	0	0	0	0	0	0	0	0
Housing Change	0	0	0	0	0	0	0	0
TOTAL CHANGES	0	0	0	0	0	0	0	0

COBRA SUSTAINMENT/RECAP/BOS/HOUSING CHANGE REPORT (COBRA v6.10) - Page 2 Data As Of 04/25/2005 08:54:46, Report Created 04/29/2005 12:02:09 PM

Department : Army
Scenario File : J:\RECOMMENDATION DEVELOPMENT\REVIEW FINAL\Completed\Sent to OSD\USA-0167v3 USAR C2

NORTHEAST\USA-0167v3 USAR C2 NORTHEAST-Criterion 5-COBRA\USAR C2 NEOption 04_25.CBR

Option Pkg Name: USAR C2 North East

Fort Totten / Pyle,	. NY							
Net Change(\$K)	2006	2007	2008	2009	2010	2011	Total	Beyond
Sustain Change	0	 491	61	61	61	61	734	61
Recap Change	0	203	35	35	35	35	343	35
BOS Change	0	203	0	0	0	0	0	0
Housing Change	0	0	0	0	0	0	0	0
TOTAL CHANGES	0	694	96	96	96	96	1,077	96
Kilmer USARC, Ediso	on, NJ							
Net Change(\$K)	2006	2007	2008	2009	2010	2011	Total	Beyond
Sustain Change	0	0	-392	-392	-392	-392	-1,567	-461
Recap Change	-180	-180	-180	-180	-180	-180	-1,079	-180
BOS Change	0	0	0	0	0	0	. 0	0
Housing Change	0	0	0	0	0	0	0	0
TOTAL CHANGES	-180	-180	-572	-572	-572	-572	-2,647	-641
Carpenter USARC, NY	ď							
Net Change(\$K)	2006	2007	2008	2009	2010	2011	Total	Beyond
Sustain Change	0	0	-53	-53	-53	-53	-212	-62
Recap Change	-24	-24	-24	-24	-24	-24	-146	-24
BOS Change	0	0	0	0	0	0	0	0
Housing Change	0	0	0	0	0	0	0	0
TOTAL CHANGES	-24	-24	-77	-77	-77	-77	-358	-87
FT Sheridan, IL								
Net Change(\$K)	2006	2007	2008	2009	2010	2011	Total	Beyond
Sustain Change	0							
Recap Change	0	0	0	0	0	0	0	0
BOS Change	0	0	0	0	0	0	0	0
Housing Change	0	0	0	0	0	0	0	0
TOTAL CHANGES	0	0	0	0	0	0	0	0
McDonald USARC, Jan	ma. NY							
Net Change(\$K)	2006	2007	2008	2009	2010	2011	Total	Beyond
Sustain Change	0	0	-201	-201	-201	-201	-802	-236
Recap Change	-92	-92	-92	-92	-92	-92	-553	-92
BOS Change	0	0	0	0	0	0	0	0
Housing Change	0	0	0	0	0	0	0	0
TOTAL CHANGES	-92	-92	-293	-293	-293	-293	-1,355	-328

COBRA SUSTAINMENT/RECAP/BOS/HOUSING CHANGE REPORT (COBRA v6.10) - Page 3 Data As Of 04/25/2005 08:54:46, Report Created 04/29/2005 12:02:09 PM

Department : Army
Scenario File : J:\RECOMMENDATION DEVELOPMENT\REVIEW FINAL\Completed\Sent to OSD\USA-0167v3 USAR C2

NORTHEAST\USA-0167v3 USAR C2 NORTHEAST-Criterion 5-COBRA\USAR C2 NEOption 04_25.CBR

Option Pkg Name: USAR C2 North East

Lakehurst NAS, NJ (N48588)							
Net Change(\$K)	2006	2007	2008	2009	2010	2011	Total	Beyond
Sustain Change	0	0	0	0	0	0	0	0
Recap Change	0	0	0	0	0	0	0	0
BOS Change	0	0	0	0	0	0	0	0
Housing Change	0	0	0	0	0	0	0	0
TOTAL CHANGES	0	0	0	0	0	0	0	0
Muller USARC Bronx,	NY							
Net Change(\$K)	2006	2007	2008	2009	2010	2011	Total	Beyond
Sustain Change	0	0	-290	-290	-290	-290	-1,159	-341
Recap Change	-133	-133	-133	-133	-133	-133	-800	-133
BOS Change	0	0	0	0	0	0	0	0
Housing Change	0	0	0	0	0	0	0	0
TOTAL CHANGES	-133	-133	-423	-423	-423	-423	-1,960	-474
Fort Tilden USARC Q	u, NY							
Net Change(\$K)	2006	2007	2008	2009	2010	2011	Total	Beyond
Sustain Change	0	0	-143	-143	-143	-143	-571	-168
Recap Change	-65	-65	-65	-65	-65	-65	-393	-65
BOS Change	0	0	0	0	0	0	0	0
Housing Change	0	0	0	0	0	0	0	0
TOTAL CHANGES	-65	-65	-208	-208	-208	-208	-964	-233
47th Regt(Marcy), N	1Y							
Net Change(\$K)	2006	2007	2008	2009	2010	2011	Total	Beyond
Sustain Change			 -1,214	 -1,214	 -1,214	 -1,214	 -4,855	-1,428
Recap Change	-558	-558	-558	-558	-558	-558	-3,346	-558
BOS Change	0	0	0	0	0	0	0	0
Housing Change	0	0	0	0	0	0	0	0
TOTAL CHANGES	-558	-558	-1,771	-1,771	-1,771	-1,771	-8,202	-1,986
Brooklyn (Bedford),	NY							
Net Change(\$K)	2006	2007	2008	2009	2010	2011	Total	Beyond
Sustain Change	0	0	-1,214	-1,214	-1,214	-1,214	-4,855	-1,428
Recap Change	-558	-558	-558	-558	-558	-558	-3,346	-558
BOS Change	0	0	0	0	0	0	0	0
Housing Change	0	0	0	0	0	0	0	0
TOTAL CHANGES	-558	-558	-1,771	-1,771	-1,771	-1,771	-8,202	-1,986

TOTAL COBRA PERSONNEL IMPACT REPORT (COBRA v6.10) - Page 1/15 Data As Of 04/25/2005 08:54:46, Report Created 04/29/2005 12:02:05 PM

Department : Army
Scenario File : J:\RECOMMENDATION DEVELOPMENT\REVIEW FINAL\Completed\Sent to OSD\USA-0167v3 USAR C2

NORTHEAST\USA-0167v3 USAR C2 NORTHEAST-Criterion 5-COBRA\USAR C2 NEOption 04_25.CBR

Option Pkg Name: USAR C2 North East

	Rate	2006	2007	2008	2009	2010	2011	Total
CIVILIAN POSITIONS REALIGNIN	G OUT	0	0	108	0	0	0	108
Early Retirement*	8.10%	0	0	7	0	0	0	7
Regular Retirement* 1.67%		0	0	1	0	0	0	1
Civilian Turnover*	9.16%	0	0	9	0	0	0	9
Civs Not Moving (RIFs)*	6.00%	0	0	5	0	0	0	5
Civilians Moving (the rema	inder)	0	0	86	0	0	0	86
Civilian Positions Availab	le	0	0	22	0	0	0	22
CIVILIAN POSITIONS ELIMINATED			0	242	0	0	0	242
Early Retirement	8.10%	0	0	19	0	0	0	19
Regular Retirement	1.67%	0	0	4	0	0	0	4
Civilian Turnover	9.16%	0	0	22	0	0	0	22
Civs Not Moving (RIFs)*		-	0	14	0	0	0	14
Priority Placement#	39.97%	0	0	96	0	0	0	96
Civilians Available to Mov	e	0	0	87	0	0	0	87
Civilians Moving		0	0	18		0	0	18
Civilian RIFs (the remaind	er)	0	0	69	0	0	0	69
CIVILIAN POSITIONS REALIGNIN	G IN	0	0	108	0	0	0	108
Civilians Moving		0	0	104	0	0	0	104
New Civilians Hired		0	0	4	0	0	0	4
Other Civilian Additions		0	0	116	0	0	0	116
TOTAL CIVILIAN EARLY RETIREM	ENTS	0	0	26	0	0	0	26
TOTAL CIVILIAN RIFS		0	0	88	0	0	0	88
TOTAL CIVILIAN PRIORITY PLAC	EMENTS#	0	0	96	0	0	0	96
TOTAL CIVILIAN NEW HIRES		0	0	120	0	0	0	120

^{*} Early Retirements, Regular Retirements, Civilian Turnover, and Civilians Not Willing to Move are not applicable for moves under fifty miles.

[#] Not all Priority Placements involve a Permanent Change of Station. The rate of PPP placements involving a PCS is 50.70%

COBRA PERSONNEL IMPACT REPORT (COBRA v6.10) - Page 2/15 Data As Of 04/25/2005 08:54:46, Report Created 04/29/2005 12:02:07 PM

Department : Army

Scenario File : J:\RECOMMENDATION DEVELOPMENT\REVIEW FINAL\Completed\Sent to OSD\USA-0167v3 USAR C2

NORTHEAST\USA-0167v3 USAR C2 NORTHEAST-Criterion 5-COBRA\USAR C2 NEOption 04_25.CBR

Option Pkg Name: USAR C2 North East

Base: HAMILTON, NY (36352)	Rate	2006	2007	2008	2009	2010	2011	Total
CIVILIAN POSITIONS REALIGNING	OUT	0	0	0	0	0	0	0
Early Retirement*	8.10%	0	0	0	0	0	0	0
Regular Retirement*	1.67%	0	0	0	0	0	0	0
Civilian Turnover*	9.16%	0	0	0	0	0	0	0
Civs Not Moving (RIFs)*	6.00%	0	0	0	0	0	0	0
Civilians Moving (the remai	nder)	0	0	0	0	0	0	0
Civilian Positions Available		0	0	0	0	0	0	0
CIVILIAN POSITIONS ELIMINATED)	0	0	0	0	0	0	0
Early Retirement	8.10%	0	0	0	0	0	0	0
Regular Retirement	1.67%	0	0	0	0	0	0	0
Civilian Turnover	9.16%	0	0	0	0	0	0	0
Civs Not Moving (RIFs)*			0	0	0	0	0	0
Priority Placement#		0	0	0	0	0	0	0
Civilians Available to Move	:	0	0	0	0	0	0	0
Civilians Moving		0	0	0	0	0	0	0
Civilian RIFs (the remainde	er)	0	0	0	0	0	0	0
CIVILIAN POSITIONS REALIGNING	IN	0	0	0	0	0	0	0
Civilians Moving		0	0	0	0	0	0	0
New Civilians Hired		0	0	0	0	0	0	0
Other Civilian Additions		0	0	0	0	0	0	0
TOTAL CIVILIAN EARLY RETIRMEN	TS	0	0	0	0	0	0	0
TOTAL CIVILIAN RIFS		0	0	0	0	0	0	0
TOTAL CIVILIAN PRIORITY PLACE	MENTS#	0	0	0	0	0	0	0
TOTAL CIVILIAN NEW HIRES		0	0	0	0	0	0	0

^{*} Early Retirements, Regular Retirements, Civilian Turnover, and Civilians Not Willing to Move are not applicable for moves under fifty miles.

[#] Not all Priority Placements involve a Permanent Change of Station. The rate of PPP placements involving a PCS is 50.70%

COBRA PERSONNEL IMPACT REPORT (COBRA v6.10) - Page 3/15 Data As Of 04/25/2005 08:54:46, Report Created 04/29/2005 12:02:07 PM

Department : Army

Scenario File : J:\RECOMMENDATION DEVELOPMENT\REVIEW FINAL\Completed\Sent to OSD\USA-0167v3 USAR C2

NORTHEAST\USA-0167v3 USAR C2 NORTHEAST-Criterion 5-COBRA\USAR C2 NEOption 04_25.CBR

Option Pkg Name: USAR C2 North East

Base: KELLY SPT CTR, PA (426	24)Rate	2006	2007	2008	2009	2010	2011	Total
CIVILIAN POSITIONS REALIGNING	G OUT	0	0	0	0	0	0	0
Early Retirement*	8.10%	0	0	0	0	0	0	0
Regular Retirement*	1.67%	0	0	0	0	0	0	0
Civilian Turnover*	9.16%	0	0	0	0	0	0	0
Civs Not Moving (RIFs)*	6.00%	0	0	0	0	0	0	0
Civilians Moving (the remainder)		0	0	0	0	0	0	0
Civilian Positions Available		0	0	0	0	0	0	0
CIVILIAN POSITIONS ELIMINATE	D	0	0	136	0	0	0	136
Early Retirement	8.10%	0	0	11	0	0	0	11
Regular Retirement	1.67%	0	0	2	0	0	0	2
Civilian Turnover	9.16%	0	0	12	0	0	0	12
Civs Not Moving (RIFs)*	6.00%	0	0	8	0	0	0	8
Priority Placement#	39.97%	0	0	54	0	0	0	54
Civilians Available to Move	е	0	0	49	0	0	0	49
Civilians Moving		0	0	0	0	0	0	0
Civilian RIFs (the remainde	er)	0	0	49	0	0	0	49
CIVILIAN POSITIONS REALIGNING	G IN	0	0	0	0	0	0	0
Civilians Moving		0	0	0	0	0	0	0
New Civilians Hired		0	0	0	0	0	0	0
Other Civilian Additions		0	0	0	0	0	0	0
TOTAL CIVILIAN EARLY RETIRMEN	NTS	0	0	11	0	0	0	11
TOTAL CIVILIAN RIFS		0	0	57	0	0	0	57
TOTAL CIVILIAN PRIORITY PLACE	EMENTS#	0	0	54	0	0	0	54
TOTAL CIVILIAN NEW HIRES		0	0	0	0	0	0	0

^{*} Early Retirements, Regular Retirements, Civilian Turnover, and Civilians Not Willing to Move are not applicable for moves under fifty miles.

[#] Not all Priority Placements involve a Permanent Change of Station. The rate of PPP placements involving a PCS is 50.70%

COBRA PERSONNEL IMPACT REPORT (COBRA v6.10) - Page 4/15 Data As Of 04/25/2005 08:54:46, Report Created 04/29/2005 12:02:07 PM

Department : Army

Scenario File : J:\RECOMMENDATION DEVELOPMENT\REVIEW FINAL\Completed\Sent to OSD\USA-0167v3 USAR C2

NORTHEAST\USA-0167v3 USAR C2 NORTHEAST-Criterion 5-COBRA\USAR C2 NEOption 04_25.CBR

Option Pkg Name: USAR C2 North East

Base: DIX, NJ (34201)	Rate	2006	2007	2008	2009	2010	2011	Total
CIVILIAN POSITIONS REALIGNING	G OUT							
Early Retirement*		-	0	-	0	0	-	0
Regular Retirement*			0	0	0	0	0	0
_	9.16%		0	0	0	0	0	0
Civs Not Moving (RIFs)*	6.00%	0	0	0	0	0	0	0
Civilians Moving (the remainder)		0	0	0	0	0	0	0
Civilian Positions Availab	le	0	0	0	0	0	0	0
CIVILIAN POSITIONS ELIMINATE	D	0	0	0	0	0	0	0
Early Retirement	8.10%	0	0	0	0	0	0	0
Regular Retirement	1.67%	0	0	0	0	0	0	0
Civilian Turnover	9.16%	0	0	0	0	0	0	0
Civs Not Moving (RIFs)*	6.00%	0	0	0	0	0	0	0
Priority Placement#	39.97%	0	0	0	0	0	0	0
Civilians Available to Mov	е	0	0	0	0	0	0	0
Civilians Moving		0	0	0	0	0	0	0
Civilian RIFs (the remaind	er)	0	0	0	0	0	0	0
CIVILIAN POSITIONS REALIGNING	G IN	0	0	108	0	0	0	108
Civilians Moving		0	0	104	0	0	0	104
New Civilians Hired		0	0	4	0	0	0	4
Other Civilian Additions		0	0	116	0	0	0	116
TOTAL CIVILIAN EARLY RETIRME	NTS	0	0	0	0	0	0	0
TOTAL CIVILIAN RIFS		0	0	0	0	0	0	0
TOTAL CIVILIAN PRIORITY PLAC	EMENTS#	0	0	0	0	0	0	0
TOTAL CIVILIAN NEW HIRES		0	0	120	0	0	0	120

^{*} Early Retirements, Regular Retirements, Civilian Turnover, and Civilians Not Willing to Move are not applicable for moves under fifty miles.

[#] Not all Priority Placements involve a Permanent Change of Station. The rate of PPP placements involving a PCS is 50.70%

COBRA PERSONNEL IMPACT REPORT (COBRA v6.10) - Page 5/15 Data As Of 04/25/2005 08:54:46, Report Created 04/29/2005 12:02:07 PM

Department : Army

Scenario File : J:\RECOMMENDATION DEVELOPMENT\REVIEW FINAL\Completed\Sent to OSD\USA-0167v3 USAR C2

NORTHEAST\USA-0167v3 USAR C2 NORTHEAST-Criterion 5-COBRA\USAR C2 NEOption 04_25.CBR

Option Pkg Name: USAR C2 North East

Base: Pitt USARC, Corapoli,	PA Rate	2006	2007	2008	2009	2010	2011	Total
CIVILIAN POSITIONS REALIGNIN	G OUT	0	0	50	0	0	0	50
Early Retirement*	8.10%	0	0	4	0	0	0	4
Regular Retirement*	1.67%	0	0	1	0	0	0	1
Civilian Turnover*	9.16%	0	0	5	0	0	0	5
Civs Not Moving (RIFs)*	6.00%	0	0	3	0	0	0	3
Civilians Moving (the remainder)		0	0	37	0	0	0	37
Civilian Positions Available		0	0	13	0	0	0	13
CIVILIAN POSITIONS ELIMINATE	D	0	0	51	0	0	0	51
Early Retirement	8.10%	0	0	4	0	0	0	4
Regular Retirement			0	1	0	0	0	1
Civilian Turnover	9.16%	0	0	5	0	0	0	5
Civs Not Moving (RIFs)*			0	3	0	0	0	3
Priority Placement#	39.97%	0	0	20	0	0	0	20
Civilians Available to Mov	e	0	0	18	0	0	0	18
Civilians Moving		0	0	13	0	0	0	13
Civilian RIFs (the remaind	er)	0	0	5	0	0	0	5
CIVILIAN POSITIONS REALIGNIN	G IN	0	0	0	0	0	0	0
Civilians Moving		0	0	0	0	0	0	0
New Civilians Hired		0	0	0	0	0	0	0
Other Civilian Additions		0	0	0	0	0	0	0
TOTAL CIVILIAN EARLY RETIRME	NTS	0	0	8	0	0	0	8
TOTAL CIVILIAN RIFS		0	0	11	0	0	0	11
TOTAL CIVILIAN PRIORITY PLAC	EMENTS#	0	0	20	0	0	0	20
TOTAL CIVILIAN NEW HIRES		0	0	0	0	0	0	0

^{*} Early Retirements, Regular Retirements, Civilian Turnover, and Civilians Not Willing to Move are not applicable for moves under fifty miles.

[#] Not all Priority Placements involve a Permanent Change of Station. The rate of PPP placements involving a PCS is 50.70%

COBRA PERSONNEL IMPACT REPORT (COBRA v6.10) - Page 6/15 Data As Of 04/25/2005 08:54:46, Report Created 04/29/2005 12:02:07 PM

Department : Army

Scenario File : J:\RECOMMENDATION DEVELOPMENT\REVIEW FINAL\Completed\Sent to OSD\USA-0167v3 USAR C2

NORTHEAST\USA-0167v3 USAR C2 NORTHEAST-Criterion 5-COBRA\USAR C2 NEOption 04_25.CBR

Option Pkg Name: USAR C2 North East

Base: Fort Totten / Pyle, NY	Rate	2006	2007	2008	2009	2010	2011	Total
CIVILIAN POSITIONS REALIGNING	OUT	0	0	20	0	0	0	20
Early Retirement*	8.10%	0	0	2	0	0	0	2
Regular Retirement*	1.67%	0	0	0	0	0	0	0
Civilian Turnover*	9.16%	0	0	2	0	0	0	2
Civs Not Moving (RIFs)*	6.00%	0	0	1	0	0	0	1
Civilians Moving (the remainder)		0	0	15	0	0	0	15
Civilian Positions Availabl	е	0	0	5	0	0	0	5
CIVILIAN POSITIONS ELIMINATED	1	0	0	54	0	0	0	54
Early Retirement	8.10%	0	0	4	0	0	0	4
Regular Retirement	1.67%	0	0	1	0	0	0	1
Civilian Turnover	9.16%	0	0	5	0	0	0	5
Civs Not Moving (RIFs)*	6.00%	0	0	3	0	0	0	3
Priority Placement#	39.97%	0	0	22	0	0	0	22
Civilians Available to Move		0	0	19	0	0	0	19
Civilians Moving		0	0	5	0	0	0	5
Civilian RIFs (the remainde	r)	0	0	14	0	0	0	14
CIVILIAN POSITIONS REALIGNING	IN	0	0	0	0	0	0	0
Civilians Moving		0	0	0	0	0	0	0
New Civilians Hired		0	0	0	0	0	0	0
Other Civilian Additions		0	0	0	0	0	0	0
TOTAL CIVILIAN EARLY RETIRMEN	TS	0	0	6	0	0	0	6
TOTAL CIVILIAN RIFS		0	0	18	0	0	0	18
TOTAL CIVILIAN PRIORITY PLACE	MENTS#	0	0	22	0	0	0	22
TOTAL CIVILIAN NEW HIRES		0	0	0	0	0	0	0

^{*} Early Retirements, Regular Retirements, Civilian Turnover, and Civilians Not Willing to Move are not applicable for moves under fifty miles.

[#] Not all Priority Placements involve a Permanent Change of Station. The rate of PPP placements involving a PCS is 50.70%

COBRA PERSONNEL IMPACT REPORT (COBRA v6.10) - Page 7/15 Data As Of 04/25/2005 08:54:46, Report Created 04/29/2005 12:02:07 PM

Department : Army

Scenario File : J:\RECOMMENDATION DEVELOPMENT\REVIEW FINAL\Completed\Sent to OSD\USA-0167v3 USAR C2

NORTHEAST\USA-0167v3 USAR C2 NORTHEAST-Criterion 5-COBRA\USAR C2 NEOption 04_25.CBR

Option Pkg Name: USAR C2 North East

Base: Kilmer USARC, Edison,	NJ Rate	2006	2007	2008	2009	2010	2011	Total
CIVILIAN POSITIONS REALIGNIN	IG OUT	0	0	21	0	0	0	21
Early Retirement*	8.10%	0	0	0	0	0	0	0
Regular Retirement*	1.67%	0	0	0	0	0	0	0
Civilian Turnover*	9.16%	0	0	0	0	0	0	0
Civs Not Moving (RIFs)*	6.00%	0	0	0	0	0	0	0
Civilians Moving (the rema	inder)	0	0	21	0	0	0	21
Civilian Positions Available		0	0	0	0	0	0	0
CIVILIAN POSITIONS ELIMINATE	:D	0	0	0	0	0	0	0
Early Retirement	8.10%	0	0	0	0	0	0	0
Regular Retirement	1.67%	0	0	0	0	0	0	0
Civilian Turnover	9.16%	0	0	0	0	0	0	0
Civs Not Moving (RIFs)*			0	0	0	0	0	0
Priority Placement#	39.97%	0	0	0	0	0	0	0
Civilians Available to Mov	re	0	0	0	0	0	0	0
Civilians Moving		0	0	0	0	0	0	0
Civilian RIFs (the remaind	ler)	0	0	0	0	0	0	0
CIVILIAN POSITIONS REALIGNIN	IG IN	0	0	0	0	0	0	0
Civilians Moving		0	0	0	0	0	0	0
New Civilians Hired		0	0	0	0	0	0	0
Other Civilian Additions		0	0	0	0	0	0	0
TOTAL CIVILIAN EARLY RETIRME	INTS	0	0	0	0	0	0	0
TOTAL CIVILIAN RIFS		0	0	0	0	0	0	0
TOTAL CIVILIAN PRIORITY PLAC	EMENTS#	0	0	0	0	0	0	0
TOTAL CIVILIAN NEW HIRES		0	0	0	0	0	0	0

^{*} Early Retirements, Regular Retirements, Civilian Turnover, and Civilians Not Willing to Move are not applicable for moves under fifty miles.

[#] Not all Priority Placements involve a Permanent Change of Station. The rate of PPP placements involving a PCS is 50.70%

COBRA PERSONNEL IMPACT REPORT (COBRA v6.10) - Page 8/15 Data As Of 04/25/2005 08:54:46, Report Created 04/29/2005 12:02:07 PM

Department : Army

Scenario File : J:\RECOMMENDATION DEVELOPMENT\REVIEW FINAL\Completed\Sent to OSD\USA-0167v3 USAR C2

NORTHEAST\USA-0167v3 USAR C2 NORTHEAST-Criterion 5-COBRA\USAR C2 NEOption 04_25.CBR

Option Pkg Name: USAR C2 North East

Base: Carpenter USARC, NY	Rate	2006	2007	2008	2009	2010	2011	Total
CIVILIAN POSITIONS REALIGNING	OUT	0	0	0	0	0	0	0
Early Retirement*	8.10%	0	0	0	0	0	0	0
Regular Retirement*	1.67%	0	0	0	0	0	0	0
Civilian Turnover*	9.16%	0	0	0	0	0	0	0
Civs Not Moving (RIFs)*	6.00%	0	0	0	0	0	0	0
Civilians Moving (the remai	nder)	0	0	0	0	0	0	0
Civilian Positions Available		0	0	0	0	0	0	0
CIVILIAN POSITIONS ELIMINATED)	0	0	1	0	0	0	1
Early Retirement	8.10%	0	0	0	0	0	0	0
Regular Retirement	1.67%	0	0	0	0	0	0	0
Civilian Turnover	9.16%	0	0	0	0	0	0	0
Civs Not Moving (RIFs)*	6.00%	0	0	0	0	0	0	0
Priority Placement#	39.97%	0	0	0	0	0	0	0
Civilians Available to Move		0	0	1	0	0	0	1
Civilians Moving		0	0	0	0	0	0	0
Civilian RIFs (the remainde	r)	0	0	1	0	0	0	1
CIVILIAN POSITIONS REALIGNING	IN	0	0	0	0	0	0	0
Civilians Moving		0	0	0	0	0	0	0
New Civilians Hired		0	0	0	0	0	0	0
Other Civilian Additions		0	0	0	0	0	0	0
TOTAL CIVILIAN EARLY RETIRMEN	TS	0	0	0	0	0	0	0
TOTAL CIVILIAN RIFS		0	0	1	0	0	0	1
TOTAL CIVILIAN PRIORITY PLACE	MENTS#	0	0	0	0	0	0	0
TOTAL CIVILIAN NEW HIRES		0	0	0	0	0	0	0

^{*} Early Retirements, Regular Retirements, Civilian Turnover, and Civilians Not Willing to Move are not applicable for moves under fifty miles.

[#] Not all Priority Placements involve a Permanent Change of Station. The rate of PPP placements involving a PCS is 50.70%

COBRA PERSONNEL IMPACT REPORT (COBRA v6.10) - Page 9/15 Data As Of 04/25/2005 08:54:46, Report Created 04/29/2005 12:02:07 PM

Department : Army

Scenario File : J:\RECOMMENDATION DEVELOPMENT\REVIEW FINAL\Completed\Sent to OSD\USA-0167v3 USAR C2

NORTHEAST\USA-0167v3 USAR C2 NORTHEAST-Criterion 5-COBRA\USAR C2 NEOption 04_25.CBR

Option Pkg Name: USAR C2 North East

Base: FT Sheridan, IL	Rate	2006	2007	2008	2009	2010	2011	Total
CIVILIAN POSITIONS REALIGNING	OUT	0	0	17	0	0	0	17
Early Retirement*	8.10%	0	0	1	0	0	0	1
Regular Retirement*	1.67%	0	0	0	0	0	0	0
Civilian Turnover*	9.16%	0	0	2	0	0	0	2
Civs Not Moving (RIFs)*	6.00%	0	0	1	0	0	0	1
Civilians Moving (the remai	nder)	0	0	13	0	0	0	13
Civilian Positions Available		0	0	4	0	0	0	4
CIVILIAN POSITIONS ELIMINATED		0	0	0	0	0	0	0
Early Retirement	8.10%	0	0	0	0	0	0	0
Regular Retirement	1.67%	0	0	0	0	0	0	0
Civilian Turnover	9.16%	0	0	0	0	0	0	0
Civs Not Moving (RIFs)*	6.00%	0	0	0	0	0	0	0
Priority Placement#	39.97%	0	0	0	0	0	0	0
Civilians Available to Move	9	0	0	0	0	0	0	0
Civilians Moving		0	0	0	0	0	0	0
Civilian RIFs (the remainde	er)	0	0	0	0	0	0	0
CIVILIAN POSITIONS REALIGNING] IN	0	0	0	0	0	0	0
Civilians Moving		0	0	0	0	0	0	0
New Civilians Hired		0	0	0	0	0	0	0
Other Civilian Additions		0	0	0	0	0	0	0
TOTAL CIVILIAN EARLY RETIRMEN	ITS	0	0	1	0	0	0	1
TOTAL CIVILIAN RIFS		0	0	1	0	0	0	1
TOTAL CIVILIAN PRIORITY PLACE	EMENTS#	0	0	0	0	0	0	0
TOTAL CIVILIAN NEW HIRES		0	0	0	0	0	0	0

^{*} Early Retirements, Regular Retirements, Civilian Turnover, and Civilians Not Willing to Move are not applicable for moves under fifty miles.

[#] Not all Priority Placements involve a Permanent Change of Station. The rate of PPP placements involving a PCS is 50.70%

COBRA PERSONNEL IMPACT REPORT (COBRA v6.10) - Page 10/15 Data As Of 04/25/2005 08:54:46, Report Created 04/29/2005 12:02:08 PM

Department : Army

Scenario File : J:\RECOMMENDATION DEVELOPMENT\REVIEW FINAL\Completed\Sent to OSD\USA-0167v3 USAR C2

NORTHEAST\USA-0167v3 USAR C2 NORTHEAST-Criterion 5-COBRA\USAR C2 NEOption 04_25.CBR

Option Pkg Name: USAR C2 North East

Base: McDonald USARC, Jama,	NY Rate	2006	2007	2008	2009	2010	2011	Total
CIVILIAN POSITIONS REALIGNIN	IG OUT	0	0	0	0	0	0	0
Early Retirement*	8.10%	0	0	0	0	0	0	0
Regular Retirement*	1.67%	0	0	0	0	0	0	0
Civilian Turnover*	9.16%	0	0	0	0	0	0	0
Civs Not Moving (RIFs)*	6.00%	0	0	0	0	0	0	0
Civilians Moving (the remainder)		0	0	0	0	0	0	0
Civilian Positions Availab	ole	0	0	0	0	0	0	0
CIVILIAN POSITIONS ELIMINATE	:D	0	0	0	0	0	0	0
Early Retirement	8.10%	0	0	0	0	0	0	0
Regular Retirement	1.67%	0	0	0	0	0	0	0
Civilian Turnover	9.16%	0	0	0	0	0	0	0
Civs Not Moving (RIFs)*			0	0	0	0	0	0
Priority Placement#	39.97%	0	0	0	0	0	0	0
Civilians Available to Mov	re	0	0	0	0	0	0	0
Civilians Moving		0	0	0	0	0	0	0
Civilian RIFs (the remaind	ler)	0	0	0	0	0	0	0
CIVILIAN POSITIONS REALIGNIN	IG IN	0	0	0	0	0	0	0
Civilians Moving		0	0	0	0	0	0	0
New Civilians Hired		0	0	0	0	0	0	0
Other Civilian Additions		0	0	0	0	0	0	0
TOTAL CIVILIAN EARLY RETIRMS	INTS	0	0	0	0	0	0	0
TOTAL CIVILIAN RIFS		0	0	0	0	0	0	0
TOTAL CIVILIAN PRIORITY PLAC	CEMENTS#	0	0	0	0	0	0	0
TOTAL CIVILIAN NEW HIRES		0	0	0	0	0	0	0

^{*} Early Retirements, Regular Retirements, Civilian Turnover, and Civilians Not Willing to Move are not applicable for moves under fifty miles.

[#] Not all Priority Placements involve a Permanent Change of Station. The rate of PPP placements involving a PCS is 50.70%

COBRA PERSONNEL IMPACT REPORT (COBRA v6.10) - Page 11/15 Data As Of 04/25/2005 08:54:46, Report Created 04/29/2005 12:02:08 PM

Department : Army

Scenario File : J:\RECOMMENDATION DEVELOPMENT\REVIEW FINAL\Completed\Sent to OSD\USA-0167v3 USAR C2

NORTHEAST\USA-0167v3 USAR C2 NORTHEAST-Criterion 5-COBRA\USAR C2 NEOption 04_25.CBR

Option Pkg Name: USAR C2 North East

Base: Lakehurst NAS, NJ (N48	3588)Rate	2006	2007	2008	2009	2010	2011	Total
CIVILIAN POSITIONS REALIGNIN	IG OUT	0	0	0	0	0	0	0
Early Retirement*	8.10%	0	0	0	0	0	0	0
Regular Retirement*	1.67%	0	0	0	0	0	0	0
Civilian Turnover*	9.16%	0	0	0	0	0	0	0
Civs Not Moving (RIFs)*	6.00%	0	0	0	0	0	0	0
Civilians Moving (the remainder)		0	0	0	0	0	0	0
Civilian Positions Available		0	0	0	0	0	0	0
CIVILIAN POSITIONS ELIMINATE	:D	0	0	0	0	0	0	0
Early Retirement	8.10%	0	0	0	0	0	0	0
Regular Retirement	1.67%	0	0	0	0	0	0	0
Civilian Turnover	9.16%	0	0	0	0	0	0	0
Civs Not Moving (RIFs)*			0	0	0	0	0	0
Priority Placement#	39.97%	0	0	0	0	0	0	0
Civilians Available to Mov	re	0	0	0	0	0	0	0
Civilians Moving		0	0	0	0	0	0	0
Civilian RIFs (the remaind	ler)	0	0	0	0	0	0	0
CIVILIAN POSITIONS REALIGNIN	IG IN	0	0	0	0	0	0	0
Civilians Moving		0	0	0	0	0	0	0
New Civilians Hired		0	0	0	0	0	0	0
Other Civilian Additions		0	0	0	0	0	0	0
TOTAL CIVILIAN EARLY RETIRMS	INTS	0	0	0	0	0	0	0
TOTAL CIVILIAN RIFS		0	0	0	0	0	0	0
TOTAL CIVILIAN PRIORITY PLAC	CEMENTS#	0	0	0	0	0	0	0
TOTAL CIVILIAN NEW HIRES		0	0	0	0	0	0	0

^{*} Early Retirements, Regular Retirements, Civilian Turnover, and Civilians Not Willing to Move are not applicable for moves under fifty miles.

[#] Not all Priority Placements involve a Permanent Change of Station. The rate of PPP placements involving a PCS is 50.70%

COBRA PERSONNEL IMPACT REPORT (COBRA v6.10) - Page 12/15 Data As Of 04/25/2005 08:54:46, Report Created 04/29/2005 12:02:08 PM

Department : Army

Scenario File : J:\RECOMMENDATION DEVELOPMENT\REVIEW FINAL\Completed\Sent to OSD\USA-0167v3 USAR C2

NORTHEAST\USA-0167v3 USAR C2 NORTHEAST-Criterion 5-COBRA\USAR C2 NEOption 04_25.CBR

Option Pkg Name: USAR C2 North East

Base: Muller USARC Bronx, NY	Rate	2006	2007	2008	2009	2010	2011	Total
CIVILIAN POSITIONS REALIGNING	OUT	0	0	0	0	0	0	0
Early Retirement*	8.10%	0	0	0	0	0	0	0
Regular Retirement*	1.67%	0	0	0	0	0	0	0
Civilian Turnover*	9.16%	0	0	0	0	0	0	0
Civs Not Moving (RIFs)*	6.00%	0	0	0	0	0	0	0
Civilians Moving (the remainder)		0	0	0	0	0	0	0
Civilian Positions Available		0	0	0	0	0	0	0
CIVILIAN POSITIONS ELIMINATED)	0	0	0	0	0	0	0
Early Retirement	8.10%	0	0	0	0	0	0	0
Regular Retirement	1.67%	0	0	0	0	0	0	0
Civilian Turnover	9.16%	0	0	0	0	0	0	0
Civs Not Moving (RIFs)*			0	0	0	0	0	0
Priority Placement#		0	0	0	0	0	0	0
Civilians Available to Move	9	0	0	0	0	0	0	0
Civilians Moving		0	0	0	0	0	0	0
Civilian RIFs (the remainde	er)	0	0	0	0	0	0	0
CIVILIAN POSITIONS REALIGNING] IN	0	0	0	0	0	0	0
Civilians Moving		0	0	0	0	0	0	0
New Civilians Hired		0	0	0	0	0	0	0
Other Civilian Additions		0	0	0	0	0	0	0
TOTAL CIVILIAN EARLY RETIRMEN	ITS	0	0	0	0	0	0	0
TOTAL CIVILIAN RIFS		0	0	0	0	0	0	0
TOTAL CIVILIAN PRIORITY PLACE	EMENTS#	0	0	0	0	0	0	0
TOTAL CIVILIAN NEW HIRES		0	0	0	0	0	0	0

^{*} Early Retirements, Regular Retirements, Civilian Turnover, and Civilians Not Willing to Move are not applicable for moves under fifty miles.

[#] Not all Priority Placements involve a Permanent Change of Station. The rate of PPP placements involving a PCS is 50.70%

COBRA PERSONNEL IMPACT REPORT (COBRA v6.10) - Page 13/15 Data As Of 04/25/2005 08:54:46, Report Created 04/29/2005 12:02:08 PM

Department : Army

Scenario File : J:\RECOMMENDATION DEVELOPMENT\REVIEW FINAL\Completed\Sent to OSD\USA-0167v3 USAR C2

NORTHEAST\USA-0167v3 USAR C2 NORTHEAST-Criterion 5-COBRA\USAR C2 NEOption 04_25.CBR

Option Pkg Name: USAR C2 North East

Base: Fort Tilden USARC Qu,	NY Rate	2006	2007	2008	2009	2010	2011	Total
CIVILIAN POSITIONS REALIGNIN	IG OUT	0	0	0	0	0	0	0
Early Retirement*	8.10%	0	0	0	0	0	0	0
Regular Retirement*	1.67%	0	0	0	0	0	0	0
Civilian Turnover*	9.16%	0	0	0	0	0	0	0
Civs Not Moving (RIFs)*	6.00%	0	0	0	0	0	0	0
Civilians Moving (the remainder)		0	0	0	0	0	0	0
Civilian Positions Available		0	0	0	0	0	0	0
CIVILIAN POSITIONS ELIMINATE	D.	0	0	0	0	0	0	0
Early Retirement	8.10%	0	0	0	0	0	0	0
Regular Retirement	1.67%	0	0	0	0	0	0	0
Civilian Turnover	9.16%	0	0	0	0	0	0	0
Civs Not Moving (RIFs)*			0	0	0	0	0	0
Priority Placement#	39.97%	0	0	0	0	0	0	0
Civilians Available to Mov	re	0	0	0	0	0	0	0
Civilians Moving		0	0	0	0	0	0	0
Civilian RIFs (the remaind	ler)	0	0	0	0	0	0	0
CIVILIAN POSITIONS REALIGNIN	IG IN	0	0	0	0	0	0	0
Civilians Moving		0	0	0	0	0	0	0
New Civilians Hired		0	0	0	0	0	0	0
Other Civilian Additions		0	0	0	0	0	0	0
TOTAL CIVILIAN EARLY RETIRMS	INTS	0	0	0	0	0	0	0
TOTAL CIVILIAN RIFS		0	0	0	0	0	0	0
TOTAL CIVILIAN PRIORITY PLACE	CEMENTS#	0	0	0	0	0	0	0
TOTAL CIVILIAN NEW HIRES		0	0	0	0	0	0	0

^{*} Early Retirements, Regular Retirements, Civilian Turnover, and Civilians Not Willing to Move are not applicable for moves under fifty miles.

[#] Not all Priority Placements involve a Permanent Change of Station. The rate of PPP placements involving a PCS is 50.70%

COBRA PERSONNEL IMPACT REPORT (COBRA v6.10) - Page 14/15 Data As Of 04/25/2005 08:54:46, Report Created 04/29/2005 12:02:08 PM

Department : Army

Scenario File : J:\RECOMMENDATION DEVELOPMENT\REVIEW FINAL\Completed\Sent to OSD\USA-0167v3 USAR C2

NORTHEAST\USA-0167v3 USAR C2 NORTHEAST-Criterion 5-COBRA\USAR C2 NEOption 04_25.CBR

Option Pkg Name: USAR C2 North East

Base: 47th Regt(Marcy), NY	Rate	2006	2007	2008	2009	2010	2011	Total
CIVILIAN POSITIONS REALIGNING	G OUT	0	0		0		0	0
Early Retirement*	8.10%	0	0	0	0	0	0	0
Regular Retirement*	1.67%	0	0	0	0	0	0	0
Civilian Turnover*	9.16%	0	0	0	0	0	0	0
Civs Not Moving (RIFs)*	6.00%	0	0	0	0	0	0	0
Civilians Moving (the rema:	inder)	0	0	0	0	0	0	0
Civilian Positions Availab	le	0	0	0	0	0	0	0
CIVILIAN POSITIONS ELIMINATE)	0	0	0	0	0	0	0
Early Retirement	8.10%	0	0	0	0	0	0	0
Regular Retirement	1.67%	0	0	0	0	0	0	0
Civilian Turnover	9.16%	0	0	0	0	0	0	0
Civs Not Moving (RIFs)*			0	0	0	0	0	0
Priority Placement#		0	0	0	0	0	0	0
Civilians Available to Move	e	0	0	0	0	0	0	0
Civilians Moving		0	0	0	0	0	0	0
Civilian RIFs (the remainde	er)	0	0	0	0	0	0	0
CIVILIAN POSITIONS REALIGNING	3 IN	0	0	0	0	0	0	0
Civilians Moving		0	0	0	0	0	0	0
New Civilians Hired		0	0	0	0	0	0	0
Other Civilian Additions		0	0	0	0	0	0	0
TOTAL CIVILIAN EARLY RETIRMEN	NTS	0	0	0	0	0	0	0
TOTAL CIVILIAN RIFS		0	0	0	0	0	0	0
TOTAL CIVILIAN PRIORITY PLACE	EMENTS#	0	0	0	0	0	0	0
TOTAL CIVILIAN NEW HIRES		0	0	0	0	0	0	0

^{*} Early Retirements, Regular Retirements, Civilian Turnover, and Civilians Not Willing to Move are not applicable for moves under fifty miles.

[#] Not all Priority Placements involve a Permanent Change of Station. The rate of PPP placements involving a PCS is 50.70%

COBRA PERSONNEL IMPACT REPORT (COBRA v6.10) - Page 15/15 Data As Of 04/25/2005 08:54:46, Report Created 04/29/2005 12:02:08 PM

Department : Army

Scenario File : J:\RECOMMENDATION DEVELOPMENT\REVIEW FINAL\Completed\Sent to OSD\USA-0167v3 USAR C2

NORTHEAST\USA-0167v3 USAR C2 NORTHEAST-Criterion 5-COBRA\USAR C2 NEOption 04_25.CBR

Option Pkg Name: USAR C2 North East

Base: Brooklyn (Bedford), NY	Rate	2006	2007	2008	2009	2010	2011	Total
CIVILIAN POSITIONS REALIGNING	OUT	0	0	0	0	0	0	0
Early Retirement*	8.10%	0	0	0	0	0	0	0
Regular Retirement*	1.67%	0	0	0	0	0	0	0
Civilian Turnover*	9.16%	0	0	0	0	0	0	0
Civs Not Moving (RIFs)*	6.00%	0	0	0	0	0	0	0
Civilians Moving (the remai	nder)	0	0	0	0	0	0	0
Civilian Positions Availabl	.e	0	0	0	0	0	0	0
CIVILIAN POSITIONS ELIMINATED)	0	0	0	0	0	0	0
Early Retirement	8.10%	0	0	0	0	0	0	0
Regular Retirement	1.67%	0	0	0	0	0	0	0
Civilian Turnover	9.16%	0	0	0	0	0	0	0
Civs Not Moving (RIFs)*			0	0	0	0	0	0
Priority Placement#	39.97%	0	0	0	0	0	0	0
Civilians Available to Move		0	0	0	0	0	0	0
Civilians Moving		0	0	0	0	0	0	0
Civilian RIFs (the remainde	r)	0	0	0	0	0	0	0
CIVILIAN POSITIONS REALIGNING	IN	0	0	0	0	0	0	0
Civilians Moving		0	0	0	0	0	0	0
New Civilians Hired		0	0	0	0	0	0	0
Other Civilian Additions		0	0	0	0	0	0	0
TOTAL CIVILIAN EARLY RETIRMEN	TS	0	0	0	0	0	0	0
TOTAL CIVILIAN RIFS		0	0	0	0	0	0	0
TOTAL CIVILIAN PRIORITY PLACE	MENTS#	0	0	0	0	0	0	0
TOTAL CIVILIAN NEW HIRES		0	0	0	0	0	0	0

^{*} Early Retirements, Regular Retirements, Civilian Turnover, and Civilians Not Willing to Move are not applicable for moves under fifty miles.

[#] Not all Priority Placements involve a Permanent Change of Station. The rate of PPP placements involving a PCS is 50.70%

Deliberate Document - For Discussion Purpose Only - Do Not release Under FOIA

COBRA TOTAL PERSONNEL SUMMARY REPORT (COBRA v6.10) Data As Of 04/25/2005 08:54:46, Report Created 04/29/2005 12:02:04 PM

Department : Army
Scenario File : J:\RECOMMENDATION DEVELOPMENT\REVIEW FINAL\Completed\Sent to OSD\USA-0167v3 USAR C2

NORTHEAST\USA-0167v3 USAR C2 NORTHEAST-Criterion 5-COBRA\USAR C2 NEOption 04_25.CBR

Option Pkg Name: USAR C2 North East

Officers		isted		Student	S	Civ	rilians
290		1,896			217		1,625
TOTAL PROGRAMMED	INSTALLATI	ON (NON-B	RAC) CHAN	IGES, ENT	IRE SCENA	RIO:	
	2006	2007	2008	2009	2010	2011	Total
Officers	0	0	0	0	0	0	
Enlisted	2	0	0	1	0	0	3
Students	-79	7	0	0	0	0	-72
Civilians	6	20	18	0	0	0	44
TOTAL	-71	27	18	1	0	0	-25
TOTAL SCENARIO PO			Prior to	BRAC Act	ion):		
Officers		isted		Student		Civ	rilians
290		1,899			 145		1,669
TOTAL PERSONNEL R	EALIGNMENT	S, ENTIRE 2007	SCENARIO		2010	2011	Total
					2010	2011	Total
Officers	2006	2007	2008 60	2009		0	
Officers Enlisted	2006	2007	2008 60 77	2009		0 0	
Officers Enlisted Students	2006 0 0 0	2007 0 0 0	2008 60 77 0	2009	0	0 0 0	 6(77
Officers Enlisted	2006 0 0 0	2007 0 0 0	2008 60 77 0 108	2009	0 0	0 0	 6(77
Officers Enlisted Students	2006 0 0 0	2007 0 0 0	2008 60 77 0	2009	0 0 0	0 0 0	 60 77 0
Officers Enlisted Students Civilians	2006 0 0 0 0 0 0	2007 0 0 0 0 0	2008 60 77 0 108 245	2009 0 0 0 0 0	0 0 0 0 0	0 0 0 0 0	 60 77 0 108 245
Officers Enlisted Students Civilians TOTAL	2006 0 0 0 0	2007 0 0 0 0	2008 60 77 0 108 245	2009 0 0 0 0 0	0 0 0 0	0 0 0 0 0	60 77 108 245
Officers Enlisted Students Civilians TOTAL	2006 0 0 0 0 0 0 0 0 SITION CHA 2006	2007 0 0 0 0 0 0	2008 60 77 0 108 245 IRE SCENZ 2008	2009 0 0 0 0 0 0	0 0 0 0 0 0	0 0 0 0 0 0	77 (0 108 245 Total
Officers Enlisted Students Civilians TOTAL	2006 0 0 0 0 0 0 0 0 SITION CHA 2006	2007 0 0 0 0 0 0	2008 60 77 0 108 245 IRE SCENA 2008	2009 0 0 0 0 0 0 0 ARIO: 2009	0 0 0 0 0 0	0 0 0 0 0 0	60 77 (108 245 Total
Officers Enlisted Students Civilians TOTAL TOTAL SCENARIO PO	2006 0 0 0 0 0 0 0 0 SITION CHA 2006 	2007 0 0 0 0 0 0 0 .NGES, ENT 2007 	2008 60 77 0 108 245 IRE SCENY 2008 -53	2009 0 0 0 0 0 0 0 ARIO: 2009 0	0 0 0 0 0 0	0 0 0 0 0 0	Total
Officers Enlisted Students Civilians TOTAL TOTAL SCENARIO PC Officers Enlisted	2006 0 0 0 0 0 0 0 0 SITION CHA 2006 0 0	2007 0 0 0 0 0 0 0 .NGES, ENT 2007 0	2008 60 77 0 108 245 IRE SCENZ 2008 -53 -185	2009 0 0 0 0 0 0 ARIO: 2009 0 0	2010 0	0 0 0 0 0 0	Total53 -185 -126
Officers Enlisted Students Civilians TOTAL TOTAL SCENARIO PO Officers Enlisted Civilians TOTAL	2006 0 0 0 0 0 0 0 SITION CHA 2006 0 0	2007 0 0 0 0 0 0 0 .NGES, ENT 2007 0 0 0	2008 60 77 0 108 245 IRE SCENA 2008 -53 -185 -126 -364	2009 0 0 0 0 0 0 0 ARIO: 2009 0 0	2010 0 0	2011 0 0 0 0	Total53 -185 -364
Officers Enlisted Students Civilians TOTAL TOTAL SCENARIO PO Officers Enlisted Civilians	2006 0 0 0 0 0 0 0 0 0 0 0 0 0 0 0 0	2007 0 0 0 0 0 0 0 .NGES, ENT 2007 0 0 0	2008 60 77 0 108 245 IRE SCENA 2008 -53 -185 -126 -364	2009 0 0 0 0 0 0 0 ARIO: 2009 0 0	2010 0 0 0 0	 0 0 0 0 0 0 0 2011 0 0 0	77 0 108 245 Total

COBRA PERSONNEL SUMMARY REPORT (COBRA v6.10) - Page 2 Data As Of 04/25/2005 08:54:46, Report Created 04/29/2005 12:02:04 PM

Department : Army
Scenario File : J:\RECOMMENDATION DEVELOPMENT\REVIEW FINAL\Completed\Sent to OSD\USA-0167v3 USAR C2

NORTHEAST\USA-0167v3 USAR C2 NORTHEAST-Criterion 5-COBRA\USAR C2 NEOption 04_25.CBR

Option Pkg Name: USAR C2 North East

PERSONNEL SUMMA	RY FOR: H	AMILTON, N	Y (36352))			
BASE POPULATION Officers	E	: nlisted 		Students	3	Civ	vilians
35	_	592			0		377
PROGRAMMED INST							m. t 1
	2006	2007	2008	2009	2010	2011	Total
Officers	0	0	0	0	0	0	0
Enlisted	0	0	0	0	0	0	0
Students	0		0	0	0	0	0
Civilians	5	20	18	0	0	0	43
TOTAL	5	20	18	0	0	0	43
BASE POPULATION Officers	E	nlisted		Students	3		vilians
35	-	592			0		420
33		372			· ·		120
BASE POPULATION Officers	E	AC Action) nlisted		MILTON, NY Students	3		vilians
35		592			0		420
PERSONNEL SUMMA	RY FOR: K	ELLY SPT C	TR, PA (4	12624)			
	E	nlisted		Students	5		vilians
34	-	138			0		135
PROGRAMMED INST	2006			FOR: KELLY 2009		2011	
	2006	2007	2008	2009	2010	2011	Total
Officers	2006 0	2007 0	2008 0	2009 0	2010 0	2011 0	Total 0
Officers Enlisted	2006 0 2	2007 0 0	2008 0 0	2009 0 1	2010 0 0	2011 0 0	Total 0 3
Officers Enlisted Students	2006 0 2 0	2007 0 0 0	2008 0 0	2009 0 1 0	2010 0 0 0	2011 0 0 0	Total 0 3 0
Officers Enlisted Students Civilians	2006 0 2 0	2007 0 0 0	2008 0 0 0	2009 0 1 0	2010 0 0 0	2011 0 0 0	Total 0 3 0
Officers Enlisted Students	2006 0 2 0	2007 0 0 0	2008 0 0	2009 0 1 0	2010 0 0 0	2011 0 0 0	Total 0 3 0
Officers Enlisted Students Civilians TOTAL BASE POPULATION Officers	2006 0 2 0 1 3 (Prior to	2007 0 0 0 0 0 0 0 0 BRAC Acti	2008 0 0 0 0 0 0	2009 0 1 0 0	2010 0 0 0 0 0	2011 0 0 0 0 0 0	Total 0 3 0 1 4
Officers Enlisted Students Civilians TOTAL BASE POPULATION	2006 0 2 0 1 3 (Prior to	2007 0 0 0 0 0 0	2008 0 0 0 0 0 0	2009 0 1 0 0 1 KELLY SPT	2010 0 0 0 0 0	2011 0 0 0 0 0 0	Total 0 3 0 1 4
Officers Enlisted Students Civilians TOTAL BASE POPULATION Officers	2006 0 2 0 1 3 (Prior to E	2007 0 0 0 0 0 0 BRAC Acti nlisted	2008 0 0 0 0 0 0 on) FOR:	2009 0 1 0 0 1 KELLY SPT Students CR, PA (426	2010 0 0 0 0 0 0 CTR, PA	2011 0 0 0 0 0 0 (42624) Civ	Total 0 3 0 1 4 vilians
Officers Enlisted Students Civilians TOTAL BASE POPULATION Officers 34 SCENARIO POSITION	2006 0 2 0 1 3 (Prior to E 	2007 0 0 0 0 0 0 BRAC Acti nlisted 141 FOR: KEL 2007	2008 0 0 0 0 0 0 0 0 0 0 1 1 2008	2009 0 1 0 0 1 KELLY SPT Students TR, PA (426 2009	2010 0 0 0 0 0 0 CTR, PA 3 0 524) 2010 	2011 0 0 0 0 0 (42624) Civ	Total 0 3 0 1 4 4 vilians 136
Officers Enlisted Students Civilians TOTAL BASE POPULATION Officers 34 SCENARIO POSITION	2006 0 2 0 1 3 (Prior to E ON CHANGES 2006 0	2007 0 0 0 0 0 0 BRAC Acti nlisted 141 FOR: KEL 2007 0	2008 0 0 0 0 0 0 0 0 0 0 1 1 1 2008 2008	2009 0 1 0 0 1 KELLY SPT Students TR, PA (426 2009 0	2010 0 0 0 0 0 0 CTR, PA 3 0 524) 2010 0	2011 0 0 0 0 0 0 (42624) Civ	Total 0 3 0 1 4 vilians 136 Total34
Officers Enlisted Students Civilians TOTAL BASE POPULATION Officers 34 SCENARIO POSITION Officers Enlisted	2006 0 2 0 1 3 (Prior to E ON CHANGES 2006 0	2007 0 0 0 0 0 0 BRAC Acti nlisted 141 FOR: KELL 2007 0 0	2008 0 0 0 0 0 0 0 0 0 0 0 1 1 2008 -34 -140	2009 0 1 0 0 1 KELLY SPT Students CTR, PA (426 2009 0 0	2010 0 0 0 0 0 0 CTR, PA 3 0 524) 2010 0 0	2011 0 0 0 0 0 0 (42624) Civ	Total 0 3 0 1 4 vilians 136 Total34 -140
Officers Enlisted Students Civilians TOTAL BASE POPULATION Officers 34 SCENARIO POSITION Officers Enlisted Civilians	2006 0 2 0 1 3 (Prior to E ON CHANGES 2006 0 0	2007 0 0 0 0 0 0 BRAC Actinisted 141 FOR: KELL 2007 0 0 0	2008 0 0 0 0 0 0 0 0 0 1 EY SPT CT 200834 -140 -136	2009 0 1 0 0 1 KELLY SPT Students CTR, PA (426 2009 0 0	2010 0 0 0 0 0 0 CTR, PA 3 0 524) 2010 0 0	2011 0 0 0 0 0 (42624) 2011 0 0	Total 0 3 0 1 4 vilians 136 Total34 -140 -136
Officers Enlisted Students Civilians TOTAL BASE POPULATION Officers 34 SCENARIO POSITION Officers Enlisted	2006 0 2 0 1 3 (Prior to E ON CHANGES 2006 0	2007 0 0 0 0 0 0 BRAC Acti nlisted 141 FOR: KELL 2007 0 0	2008 0 0 0 0 0 0 0 0 0 0 0 1 1 2008 -34 -140	2009 0 1 0 0 1 KELLY SPT Students CTR, PA (426 2009 0 0	2010 0 0 0 0 0 0 CTR, PA 3 0 524) 2010 0 0	2011 0 0 0 0 0 0 (42624) Civ	Total 0 3 0 1 4 vilians 136 Total34 -140
Officers Enlisted Students Civilians TOTAL BASE POPULATION Officers 34 SCENARIO POSITION Officers Enlisted Civilians	2006 0 2 0 1 3 (Prior to E ON CHANGES 2006 0 0 0	2007 0 0 0 0 0 0 BRAC Actinisted 141 FOR: KEL 2007 0 0 0 0	2008 0 0 0 0 0 0 0 0 1 1 1 1 1 1 1 1 1 1	2009 0 1 0 0 1 KELLY SPT Students CR, PA (426 2009 0 0 0	2010 0 0 0 0 0 0 CCTR, PA 3 0 524) 2010 0 0 0	2011 0 0 0 0 0 (42624) Civ 0 0 0 0	Total 0 3 0 1 4 vilians 136 Total34 -140 -136
Officers Enlisted Students Civilians TOTAL BASE POPULATION Officers 34 SCENARIO POSITION Officers Enlisted Civilians TOTAL BASE POPULATION Officers	2006 0 2 0 1 3 (Prior to E ON CHANGES 2006 0 0 0	2007 0 0 0 0 0 0 0 BRAC Acti nlisted 141 FOR: KEL 2007 0 0 0 0 AC Action)	2008 0 0 0 0 0 0 0 0 1 1 1 1 1 1 1 1 1 1	2009 0 1 0 0 1 KELLY SPT Students CR, PA (426 2009 0 0 0 0 Students	2010 0 0 0 0 0 0 CCTR, PA 3 0 524) 2010 0 0 0	2011 0 0 0 0 0 (42624) Civ 0 0 0 0	Total 0 3 0 1 4 vilians 136 Total34 -140 -136 -310
Officers Enlisted Students Civilians TOTAL BASE POPULATION Officers 34 SCENARIO POSITION Officers Enlisted Civilians TOTAL BASE POPULATION Officers	2006 0 2 0 1 3 (Prior to E ON CHANGES 2006 0 0 0	2007 0 0 0 0 0 0 BRAC Actinlisted 141 FOR: KELI 2007 0 0 0 AC Action) nlisted 1	2008 0 0 0 0 0 0 0 0 0 0 1 EY SPT CT 200834 -140 -136 -310 FOR: KE	2009 0 1 0 0 1 KELLY SPT Students CR, PA (426 2009 0 0 0 0 Students	2010 0 0 0 0 0 0 CTR, PA 3 0 524) 2010 0 0 0 0 0 0 0 0 0 0 0 0 0	2011 0 0 0 0 0 (42624) Civ 0 0 0 0	Total 0 3 0 1 4 vilians 136 Total34 -140 -136 -310
Officers Enlisted Students Civilians TOTAL BASE POPULATION Officers 34 SCENARIO POSITION Officers Enlisted Civilians TOTAL BASE POPULATION Officers 0	2006 0 2 0 1 3 (Prior to E ON CHANGES 2006 0 0 0 (After BR E RY FOR: D	2007 0 0 0 0 0 0 0 BRAC Actinnlisted 141 FOR: KEL 2007 0 0 0 AC Action) nlisted 1 IX, NJ (34	2008 0 0 0 0 0 0 0 0 0 0 1 EY SPT CT 200834 -140 -136 -310 FOR: KE	2009 0 1 0 0 1 KELLY SPT Students CR, PA (426 2009 0 0 0 0 Students	2010 0 0 0 0 0 0 CTR, PA 3 0 524) 2010 0 0 0 0 0 0 0 0 0 0 0 0 0	2011 0 0 0 0 0 (42624) Civ 0 0 0 0	Total 0 3 0 1 4 vilians 136 Total34 -140 -136 -310
Officers Enlisted Students Civilians TOTAL BASE POPULATION Officers 34 SCENARIO POSITION Officers Enlisted Civilians TOTAL BASE POPULATION Officers 0 PERSONNEL SUMMAR	2006 0 2 0 1 3 (Prior to E ON CHANGES 2006 0 0 0 (After BR E RY FOR: D	2007 0 0 0 0 0 0 0 BRAC Actinnlisted 141 FOR: KEL 2007 0 0 0 AC Action) nlisted 1 IX, NJ (34	2008 0 0 0 0 0 0 0 0 0 0 1 EY SPT CT 200834 -140 -136 -310 FOR: KE	2009 0 1 0 0 1 KELLY SPT Students CR, PA (426 2009 0 0 0 0 Students	2010 0 0 0 0 0 0 CCTR, PA 3 0 524) 2010 0 0 0 0 0 0	2011 0 0 0 0 0 (42624) Civ 	Total 0 3 0 1 4 vilians 136 Total34 -140 -136 -310

124 1,021 217 899

COBRA PERSONNEL SUMMARY REPORT (COBRA v6.10) - Page 3 Data As Of 04/25/2005 08:54:46, Report Created 04/29/2005 12:02:05 PM

Department : Army
Scenario File : J:\RECOMMENDATION DEVELOPMENT\REVIEW FINAL\Completed\Sent to OSD\USA-0167v3 USAR C2

NORTHEAST\USA-0167v3 USAR C2 NORTHEAST-Criterion 5-COBRA\USAR C2 NEOption 04_25.CBR

Option Pkg Name: USAR C2 North East

Std Fctrs File : D:\Army COBRA 6.10\BRAC2005.SFF

PROGRAMMED	INSTALLATION (1	NON-BRAC) 2007	CHANGES 2008	FOR: DIX 2009	, NJ (3420 2010	2011	Total
Officers	0	0	0	0	0	0	0
Enlisted	0	0	0	0	0	0	0
Students	-79	7	0	0	0	0	-72
		0	0		0		
Civilians		-		0	-	0	0
TOTAL	-79	7	0	0	0	0	-72
Officers		nlisted	ion) FOR:	Studen	ts	Ci	vilians
12		1,021			145		899
PERSONNEL R	EALIGNMENTS:						
From Base:	Pitt USARC, C	orapoli, i	PA				
	2006	2007	2008	2009	2010	2011	Total
Officers	0	0	22	0	0	0	22
Enlisted	0	0	37	0	0	0	37
Students	0	0	0	0	0	0	0
Civilians		0	50	0	0	0	50
	0	0	109	0	0	0	
TOTAL	U	U	109	U	U	U	109
From Base:	Fort Totten /	Pyle, NY 2007	2000	2000	2010	2011	m-+-1
	2006	2007	2008	2009	2010	2011	Total
Officers	0	0	19	0	0	0	19
Enlisted	0	0	19	0	0	0	19
Students	0	0	0	0	0	0	0
Civilians	0	0	20	0	0	0	20
TOTAL	0	0	58	0	0	0	58
From Base:	Kilmer USARC, 2006	Edison, 1	NJ 2008	2009	2010	2011	Total
	2000	2007		2009	2010		
Officers	0	0	11	0	0	0	11
Enlisted	0	0	12	0	0	0	12
Students	0	0	0	0	0	0	0
Civilians		0	21	0	0	0	21
TOTAL	0	0	44	0	0	0	44
From Base:	FT Sheridan,	IL					
	2006	2007	2008	2009	2010	2011	Total
Officers	0	0	8	0	0	0	8
Enlisted	0	0	9	0	0	0	9
Students	0	0	0	0	0	0	0
Civilians		0	17	0	0	0	17
TOTAL	0	0	34	0	0	0	34
TOTAL PERSO	NNEL REALIGNMEN 2006	NTS (Into	DIX, NJ 2008	(34201)):	2010	2011	Total
Officers	0	0	60	0	0	0	60
Enlisted	0	0	77	0	0	0	77
Students	0	0	0	0	0	0	0
				-			
Civilians		0	108	0	0	0	108
TOTAL	0	0	245	0	0	0	245
CCENIADIO DO	CTTTON GUANGEG	EOD • DT	v NT / 2 /	1201)			
OCENAKIO PO	SITION CHANGES 2006	2007	X, NJ (34 2008	201)	2010	2011	Total
	2000			2009	2010		
Officers	0	0	18	0	0	0	18
Enlisted	0	0	23	0	0	0	23
	_	•		-	_	-	
	peribera	ice Docume	nic – ror	DISCUSSIC	on Purpose	OIITÀ -	DO NOL TE

Deliberate Document - For Discussion Purpose Only - Do Not release Under FOIA USA-0167v3 USAR C2 NORTHEAST.doc Page 122 of 128

Deliberate Document	For	Diaguagion	Durrogo	Onlar	Do	NT -+	2010000	IIndox	EOT 7
Deliberate Document -	- ror	DISCUSSION	Purpose	OUTA -	- טט	NOL	rerease	unaer	FULA

Civilians	0	0	116	0	0	0	116
TOTAL	0	0	157	0	0	0	157

Deliberate Document - For Discussion Purpose Only - Do Not release Under FOIA

COBRA PERSONNEL SUMMARY REPORT (COBRA v6.10) - Page 4 Data As Of 04/25/2005 08:54:46, Report Created 04/29/2005 12:02:05 PM

Department : Army
Scenario File : J:\RECOMMENDATION DEVELOPMENT\REVIEW FINAL\Completed\Sent to OSD\USA-0167v3 USAR C2

NORTHEAST\USA-0167v3 USAR C2 NORTHEAST-Criterion 5-COBRA\USAR C2 NEOption 04_25.CBR

Option Pkg Name: USAR C2 North East

Std Fctrs File : D:\	Army COB	RA 6.10\1	BRAC2005.	SFF			
BASE POPULATION (Aft	Enli			X, NJ (3420 Students			ilians
202		1,121		14			1,123
PERSONNEL SUMMARY FO	R: Pitt	USARC,	Corapoli,	PA			
BASE POPULATION (FY Officers	Enli	ior to BI sted		on) FOR: 1 Students		Civ	oli, PA ilians
45		74			0		101
PERSONNEL REALIGNMEN To Base: DIX, NJ (3							
	2006	2007	2008	2009	2010	2011	Total
Officers Enlisted Students Civilians TOTAL	0 0 0 0 0	0 0 0 0	22 37 0 50 109	0 0 0 0 0	0 0 0 0	0 0 0 0	22 37 0 50
TOTAL PERSONNEL REAL	2006	2007	2008	2009	2010		Total
Officers Enlisted Students Civilians TOTAL	0 0 0 0 0	0 0 0 0 0	22 37 0 50 109	0 0 0 0 0	0 0 0 0 0	0 0 0 0 0	22 37 0 50
SCENARIO POSITION CH	ANGES FO		USARC, C	_	PA 2010	2011	Total
Officers Enlisted Civilians TOTAL	0 0 0	0 0 0 0	-23 -37 -51 -111	0 0 0	0 0 0	0 0 0 0	-23 -37 -51 -111
BASE POPULATION (Aft	Enli	sted		Students	_	Civ	ilians
0		0			0		0
PERSONNEL SUMMARY FO	R: Fort	Totten	/ Pyle, N	ΙΥ			
BASE POPULATION (FY Officers				on) FOR: 1 Students			e, NY ilians
30		45			0		74
PERSONNEL REALIGNMEN To Base: DIX, NJ (3	4201) 2006	2007	2008	2009	2010	2011	Total
Officers Enlisted Students Civilians TOTAL	0 0 0 0 0	0 0 0 0 0	19 19 0 20 58	0 0 0 0 0	0 0 0 0 0	0 0 0 0 0	19 19 0 20 58

COBRA PERSONNEL SUMMARY REPORT (COBRA v6.10) - Page 5 Data As Of 04/25/2005 08:54:46, Report Created 04/29/2005 12:02:05 PM

Department : Army
Scenario File : J:\RECOMMENDATION DEVELOPMENT\REVIEW FINAL\Completed\Sent to OSD\USA-0167v3 USAR C2

NORTHEAST\USA-0167v3 USAR C2 NORTHEAST-Criterion 5-COBRA\USAR C2 NEOption 04_25.CBR

Option Pkg Name: USAR C2 North East

Std Fctrs File : D:	\Army COB	RA 6.10\E	BRAC2005	SFF			
TOTAL PERSONNEL REA	2006	2007	2008	2009	2010	2011	Total
Officers	0	0	 19	0	0	0	 19
Enlisted	0	0	19	0	0	0	19
Students	0	0	0	0	0	0	0
Civilians	0	0	20	0	0	0	20
TOTAL	0	0	58	0	0	0	58
SCENARIO POSITION C	2006	2007	2008	/ Pyle, NY 2009	2010	2011	Total
0.551							
Officers	0	0	-11	0	0	0	-11
Enlisted	0	0	-26	0	0	0	-26
Civilians	0	0	-54	0	0	0	-54
TOTAL	0	0	-91	0	0	0	-91
BASE POPULATION (Af	Enli		FOR: For	Students	_	Civ	ilians
0		0			0		0
PERSONNEL SUMMARY F	'OR: Kilm	er USARC,	Edison	, NJ			
BASE POPULATION (FY	Enli	sted	RAC Actio	Students		Civ	ilians
 11		12			0		21
PERSONNEL REALIGNME To Base: DIX, NJ (2007	2008	2009	2010	2011	Total
Officers	0	0	11	0	0	0	11
Enlisted	0	0	12	0	0	0	12
Students	0	0	0	0	0	0	0
Civilians	0	0	21	0	0	0	21
TOTAL	0	0	44	0	0	0	44
TOTAL PERSONNEL REA	LIGNMENTS 2006	(Out of 2007	Kilmer T	JSARC, Edis 2009	son, NJ): 2010	: 2011	Total
Officers	0	0	11	0	0	0	11
Enlisted	0	0	12	0	0	0	12
Students	0	0	0	0	0	0	0
Civilians	0	0	21	0	0	0	21
TOTAL	0	0	44	0	0	0	44
BASE POPULATION (Af	Enli	sted	FOR: Kil	Students		Civ	ilians
0		0			0		0
	OD: Com		ADC MY		U		U
PERSONNEL SUMMARY F				n) FOD: (Jarnent or	~ IIQNDC	MV
BASE POPULATION (FY Officers	Enli		MC ACLI	Students	_	Civ	ny ilians
3		5			0		1

COBRA PERSONNEL SUMMARY REPORT (COBRA v6.10) - Page 6 Data As Of 04/25/2005 08:54:46, Report Created 04/29/2005 12:02:05 PM

Department : Army
Scenario File : J:\RECOMMENDATION DEVELOPMENT\REVIEW FINAL\Completed\Sent to OSD\USA-0167v3 USAR C2

NORTHEAST\USA-0167v3 USAR C2 NORTHEAST-Criterion 5-COBRA\USAR C2 NEOption 04_25.CBR

Option Pkg Name: USAR C2 North East

SCENARIO POSITION CHANGES FOR: Carpenter USARC, NY 2006 2007 2008 2009 2010 2011 Total Officers		, ,	,					
### Officers	SCENARIO POSITION	CHANGES F	OR: Carp	enter US	ARC, NY			
Officers			2007		2009	2010	2011	Total
Enlisted 0 0 -5 0 0 0 -5 0 0 0 -5 1 0 0 0 -5 1 0 0 0 -1 1 0 0 0 0 -1 1 0 0 0 0 -1 1 0 0 0 0								
Civilians								
BASE POPULATION (After BRAC Action) FOR: Carpenter USARC, NY Officers Enlisted Students Civilians								
### BRASE POPULATION (After BRAC Action) FOR: Carpenter USARC, NY Officers								
Officers	TOTAL	0	0	-9	0	0	0	-9
Officers	D100 D0000 1000 /			a				
Dersonnel Summary For: FT Sheridan, IL BASE POPULATION (FY 2005, Prior to BRAC Action) FOR: FT Sheridan, IL Officers Enlisted Students Civilians				FOR: Car			Q1	iliona
O O O O O O O O O O O O O O O O O O O								
PERSONNEL SUMMARY FOR: FT Sheridan, IL BASE POPULATION (FY 2005, Prior to BRAC Action) FOR: FT Sheridan, IL Officers								
### BASE POPULATION (FY 2005, Prior to BRAC Action) FOR: FT Sheridan, IL Officers	v		Ü			· ·		Ü
## Officers Enlisted Students Civilians	PERSONNEL SUMMARY	FOR: FT	Sheridan,	IL				
## Officers Enlisted Students Civilians								
PERSONNEL REALIGNMENTS: To Base: DIX, NJ (34201) 2006 2007 2008 2009 2010 2011 Total Officers 0 0 0 8 0 0 0 0 8 Enlisted 0 0 0 9 0 0 0 0 9 Students 0 0 0 17 0 0 0 0 17 TOTAL 0 0 34 0 0 0 0 17 TOTAL PERSONNEL REALIGNMENTS (Out of FT Sheridan, IL): 2006 2007 2008 2009 2010 2011 Total Officers 0 0 8 0 0 0 0 0 0 17 Officers 0 0 8 0 0 0 0 0 0 0 0 0 0 0 0 0 0 0 0	BASE POPULATION (FY 2005, F	rior to B	RAC Actio	on) FOR:	FT Sherid	lan, IL	
PERSONNEL REALIGNMENTS: To Base: DIX, NJ (34201) 2006 2007 2008 2009 2010 2011 Total	Officers	Enl	isted		Students	3	Civ	ilians
PERSONNEL REALIGNMENTS: TO Base: DIX, NJ (34201) 2006								
To Base: DIX, NJ (34201) 2006 2007 2008 2009 2010 2011 Total	8		9			0		17
To Base: DIX, NJ (34201) 2006 2007 2008 2009 2010 2011 Total								
2006								
Officers 0 0 8 0 0 0 0 8 Enlisted 0 0 9 9 0 0 0 0 9 Students 0 0 17 0 0 0 17 TOTAL 0 0 34 0 0 0 0 17 TOTAL PERSONNEL REALIGNMENTS (Out of FT Sheridan, IL):	To Base: DIX, NJ							_
Officers 0 0 0 8 0 0 0 0 9 0 0 0 9 9 0 0 0 0 9 9 0 0 0 0 0 9 9 0 0 0 0 0 0 9 9 0								
Enlisted 0 0 0 9 0 0 0 0 9 0 0 0 0 0 0 0 0 0 0	0.5.5.1							
Students								
Civilians 0 0 17 0 0 0 17 TOTAL 0 0 0 34 0 0 0 34 TOTAL PERSONNEL REALIGNMENTS (Out of FT Sheridan, IL): 2006								
TOTAL 0 0 34 0 0 0 34 TOTAL PERSONNEL REALIGNMENTS (Out of FT Sheridan, IL): 2006 2007 2008 2009 2010 2011 Total							-	
TOTAL PERSONNEL REALIGNMENTS (Out of FT Sheridan, IL):								
2006 2007 2008 2009 2010 2011 Total	TOTAL	0	0	34	0	0	0	34
2006 2007 2008 2009 2010 2011 Total				01		_		
Officers 0 0 8 0 0 0 0 9 0 0 0 9 9 0 0 0 0 9 9 0 0 0 0 0 9 9 0	TOTAL PERSONNEL R						2011	m - t - 1
Officers 0 0 8 0 0 0 8 0 0 0 9 8 0 0 0 9 9 0 0 0 9 9 0 0 0 0							2011	Total
Enlisted 0 0 0 9 0 0 0 0 9 0 0 0 0 9 Students 0 0 0 0 0 0 0 0 0 0 0 0 0 0 0 0 0 0 0	Officers							
Students								
Civilians 0 0 17 0 0 0 34 BASE POPULATION (After BRAC Action) FOR: Enlisted Officers Enlisted Students Civilians Civilians Civilians								
### TOTAL			-		-		-	
BASE POPULATION (After BRAC Action) FOR: FT Sheridan, IL Officers Enlisted Students Civilians 0 0 0 0 0 PERSONNEL SUMMARY FOR: McDonald USARC, Jama, NY BASE POPULATION (FY 2005, Prior to BRAC Action) FOR: McDonald USARC, Jama, NY Officers Enlisted Students Civilians 0 0 0 0 0 BASE POPULATION (After BRAC Action) FOR: McDonald USARC, Jama, NY Officers Enlisted Students Civilians 0 0 0 0 DERSONNEL SUMMARY FOR: Lakehurst NAS, NJ (N48588) BASE POPULATION (FY 2005, Prior to BRAC Action) FOR: Lakehurst NAS, NJ (N48588) Officers Enlisted Students Civilians 0 Students Civilians 0 Students Civilians 0 Students Civilians 0 Students Civilians 0 Students Civilians			-		-		-	
Officers Enlisted Students Civilians O O O O O PERSONNEL SUMMARY FOR: McDonald USARC, Jama, NY BASE POPULATION (FY 2005, Prior to BRAC Action) FOR: McDonald USARC, Jama, NY Officers Enlisted Students Civilians O O O O BASE POPULATION (After BRAC Action) FOR: McDonald USARC, Jama, NY Officers Enlisted Students Civilians O O O O DERSONNEL SUMMARY FOR: Lakehurst NAS, NJ (N48588) BASE POPULATION (FY 2005, Prior to BRAC Action) FOR: Lakehurst NAS, NJ (N48588) Officers Enlisted Students Civilians	TOTAL	U	U	34	U	U	U	34
Officers Enlisted Students Civilians O O O O O PERSONNEL SUMMARY FOR: McDonald USARC, Jama, NY BASE POPULATION (FY 2005, Prior to BRAC Action) FOR: McDonald USARC, Jama, NY Officers Enlisted Students Civilians O O O O BASE POPULATION (After BRAC Action) FOR: McDonald USARC, Jama, NY Officers Enlisted Students Civilians O O O O DERSONNEL SUMMARY FOR: Lakehurst NAS, NJ (N48588) BASE POPULATION (FY 2005, Prior to BRAC Action) FOR: Lakehurst NAS, NJ (N48588) Officers Enlisted Students Civilians	DACE DODITIATION /	After BDAC	7 Action)	E∪D. ET	Cheridan	TT.		
DERSONNEL SUMMARY FOR: McDonald USARC, Jama, NY BASE POPULATION (FY 2005, Prior to BRAC Action) FOR: McDonald USARC, Jama, NY Officers Enlisted Students Civilians 0 0 0 0 BASE POPULATION (After BRAC Action) FOR: McDonald USARC, Jama, NY Officers Enlisted Students Civilians 0 0 0 0 DERSONNEL SUMMARY FOR: Lakehurst NAS, NJ (N48588) BASE POPULATION (FY 2005, Prior to BRAC Action) FOR: Lakehurst NAS, NJ (N48588) Officers Enlisted Students Civilians		_		rok. Fi	_		Civ	ilians
PERSONNEL SUMMARY FOR: McDonald USARC, Jama, NY BASE POPULATION (FY 2005, Prior to BRAC Action) FOR: McDonald USARC, Jama, NY Officers Enlisted Students Civilians 0 0 0 0 BASE POPULATION (After BRAC Action) FOR: McDonald USARC, Jama, NY Officers Enlisted Students Civilians 0 0 0 0 PERSONNEL SUMMARY FOR: Lakehurst NAS, NJ (N48588) BASE POPULATION (FY 2005, Prior to BRAC Action) FOR: Lakehurst NAS, NJ (N48588) Officers Enlisted Students Civilians								
PERSONNEL SUMMARY FOR: McDonald USARC, Jama, NY BASE POPULATION (FY 2005, Prior to BRAC Action) FOR: McDonald USARC, Jama, NY Officers Enlisted Students Civilians 0 0 0 0 BASE POPULATION (After BRAC Action) FOR: McDonald USARC, Jama, NY Officers Enlisted Students Civilians 0 0 0 0 PERSONNEL SUMMARY FOR: Lakehurst NAS, NJ (N48588) BASE POPULATION (FY 2005, Prior to BRAC Action) FOR: Lakehurst NAS, NJ (N48588) Officers Enlisted Students Civilians			0			0		0
BASE POPULATION (FY 2005, Prior to BRAC Action) FOR: McDonald USARC, Jama, NY Officers Enlisted Students Civilians 0 0 0 0 0 BASE POPULATION (After BRAC Action) FOR: McDonald USARC, Jama, NY Officers Enlisted Students Civilians 0 0 0 0 PERSONNEL SUMMARY FOR: Lakehurst NAS, NJ (N48588) BASE POPULATION (FY 2005, Prior to BRAC Action) FOR: Lakehurst NAS, NJ (N48588) Officers Enlisted Students Civilians	v		ŭ			Ü		ŭ
Officers Enlisted Students Civilians	PERSONNEL SUMMARY	FOR: McI	onald USA	RC, Jama	, NY			
Officers Enlisted Students Civilians								
BASE POPULATION (After BRAC Action) FOR: McDonald USARC, Jama, NY Officers Enlisted Students Civilians 0 0 0 0 PERSONNEL SUMMARY FOR: Lakehurst NAS, NJ (N48588) BASE POPULATION (FY 2005, Prior to BRAC Action) FOR: Lakehurst NAS, NJ (N48588) Officers Enlisted Students Civilians	BASE POPULATION (FY 2005, F	rior to B	RAC Actio	on) FOR:	McDonald	USARC, J	ama, NY
0 0 0 0 BASE POPULATION (After BRAC Action) FOR: McDonald USARC, Jama, NY Officers Enlisted Students Civilians 0 0 0 0 PERSONNEL SUMMARY FOR: Lakehurst NAS, NJ (N48588) BASE POPULATION (FY 2005, Prior to BRAC Action) FOR: Lakehurst NAS, NJ (N48588) Officers Enlisted Students Civilians	Officers	Enl	isted		Students	3	Civ	ilians
BASE POPULATION (After BRAC Action) FOR: McDonald USARC, Jama, NY Officers Enlisted Students Civilians 0 0 0 0 PERSONNEL SUMMARY FOR: Lakehurst NAS, NJ (N48588) BASE POPULATION (FY 2005, Prior to BRAC Action) FOR: Lakehurst NAS, NJ (N48588) Officers Enlisted Students Civilians								
Officers Enlisted Students Civilians 0 0 0 0 0 PERSONNEL SUMMARY FOR: Lakehurst NAS, NJ (N48588) BASE POPULATION (FY 2005, Prior to BRAC Action) FOR: Lakehurst NAS, NJ (N48588) Officers Enlisted Students Civilians	0		0			0		0
Officers Enlisted Students Civilians 0 0 0 0 0 PERSONNEL SUMMARY FOR: Lakehurst NAS, NJ (N48588) BASE POPULATION (FY 2005, Prior to BRAC Action) FOR: Lakehurst NAS, NJ (N48588) Officers Enlisted Students Civilians								
0 0 0 0 PERSONNEL SUMMARY FOR: Lakehurst NAS, NJ (N48588) BASE POPULATION (FY 2005, Prior to BRAC Action) FOR: Lakehurst NAS, NJ (N48588) Officers Enlisted Students Civilians	BASE POPULATION (After BRAC	C Action)	FOR: McI	Donald US	ARC, Jama,	NY	
0 0 0 0 PERSONNEL SUMMARY FOR: Lakehurst NAS, NJ (N48588) BASE POPULATION (FY 2005, Prior to BRAC Action) FOR: Lakehurst NAS, NJ (N48588) Officers Enlisted Students Civilians	Officers	Enl	isted		Students	3	Civ	ilians
PERSONNEL SUMMARY FOR: Lakehurst NAS, NJ (N48588) BASE POPULATION (FY 2005, Prior to BRAC Action) FOR: Lakehurst NAS, NJ (N48588) Officers Enlisted Students Civilians								
BASE POPULATION (FY 2005, Prior to BRAC Action) FOR: Lakehurst NAS, NJ (N48588) Officers Enlisted Students Civilians	0		0			0		0
BASE POPULATION (FY 2005, Prior to BRAC Action) FOR: Lakehurst NAS, NJ (N48588) Officers Enlisted Students Civilians								
Officers Enlisted Students Civilians	PERSONNEL SUMMARY	FOR: Lak	ehurst NA	S, NJ (N	48588)			
Officers Enlisted Students Civilians								
				RAC Actio				
							Civ	ilians
0 0 0								
	0		0			0		0

Deliberate Document - For Discussion Purpose Only - Do Not release Under FOIA

COBRA PERSONNEL SUMMARY REPORT (COBRA v6.10) - Page 7 Data As Of 04/25/2005 08:54:46, Report Created 04/29/2005 12:02:05 PM

NORTHEAST\USA-0167v3 Option Pkg Name: USA	RECOMMENDATION DEVELORS USAR C2 NORTHEAST-C1	iterion 5-COBRA\USAR C2	pleted\Sent to OSD\USA-0 NEOption 04_25.CBR	167v3 USAR C2
		Lakehurst NAS, NJ (N48 Students		
0	0	0	0	
PERSONNEL SUMMARY FO	R: Muller USARC Bror	x, NY		
BASE POPULATION (FY Officers	2005, Prior to BRAC A	ction) FOR: Muller USA Students	RC Bronx, NY Civilians	
0	0	0	0	
Officers	Enlisted	Muller USARC Bronx, NY Students	Civilians	
0	0	0	0	
PERSONNEL SUMMARY FO	R: Fort Tilden USARC	. Qu, NY		
		ction) FOR: Fort Tilde: Students		
0	0	0	0	
BASE POPULATION (Aft	er BRAC Action) FOR: Enlisted	Fort Tilden USARC Qu, 1 Students	NY Civilians	
0	0	0	0	
PERSONNEL SUMMARY FO	OR: 47th Regt(Marcy),	NY		
		action) FOR: 47th Regt(1 Students		
0	0	0	0	
	er BRAC Action) FOR: Enlisted	47th Regt(Marcy), NY Students	Civilians	
0	0	0	0	
PERSONNEL SUMMARY FO	DR: Brooklyn (Bedford), NY		
Officers	Enlisted	ction) FOR: Brooklyn (Students	Civilians	
0	0	0	0	

BASE POPULATION (After BRAC Action) FOR: Brooklyn (Bedford), NY Officers Enlisted Students

Civilians ----- Deliberate Document - For Discussion Purpose Only - Do Not release Under FOIA

Economic Impact Report

This report depicts the economic impact of the following Scenarios:

USA-0167: USAR C2 NE

The data in this report is rolled up by Action

ECONOMIC IMPACT DATA

Scenario: USAR C2 NE

Economic Region of Influence(ROI): Camden, NJ Metropolitan Division

Base: DIX RRC/SUA

Overall Economic Impact of Proposed BRAC-05 Action:

ROI Population (2002):

ROI Employment (2002):

Authorized Manpower (2005):

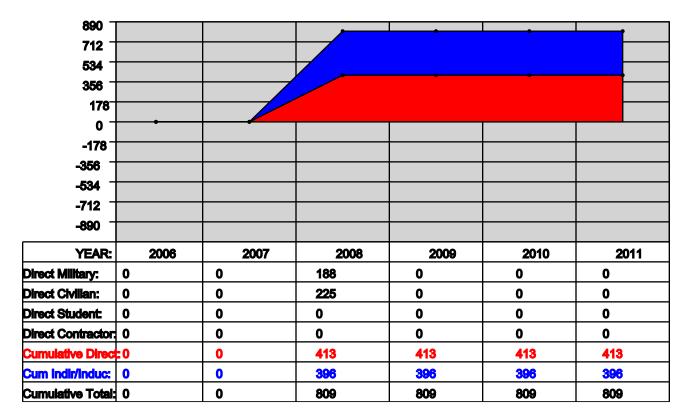
Authorized Manpower (2005) / ROI Employment(2002):

Total Estimated Job Change:

Total Estimated Job Change / ROI Employment(2002):

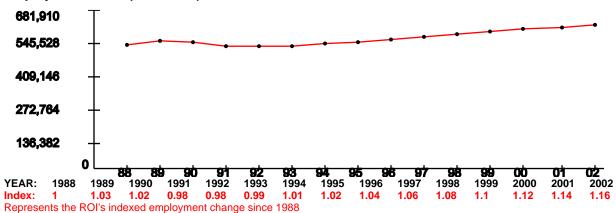
0.13%

Cumulative Job Change (Gain/Loss) Over Time:

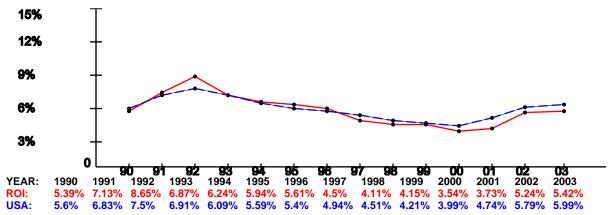


Camden, NJ Metropolitan Division Trend Data

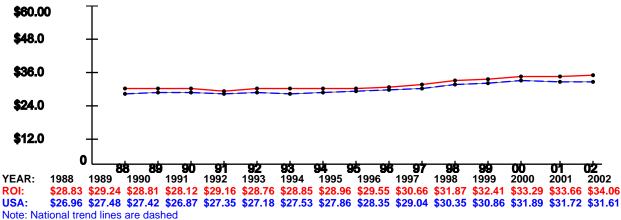
Employment Trend (1988-2002)



Unemployment Percentage Trend (1990-2003)



Per Capita Income x \$1,000 (1988-2002)



Deliberative Document - For Discussion Purposes Only - Do Not Release Under FOIA Page 3

ECONOMIC IMPACT DATA

Scenario: USAR C2 NE

Economic Region of Influence(ROI): Pittsburgh, PA Metropolitan Statistical Area

Base: KELLY SPT CTR
Action: CEKSF closes

Overall Economic Impact of Proposed BRAC-05 Action:

 ROI Population (2002):
 2,416,275

 ROI Employment (2002):
 1,403,312

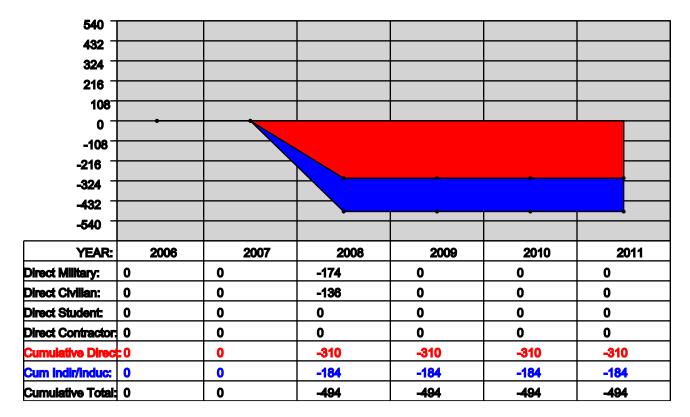
 Authorized Manpower (2005):
 307

 Authorized Manpower(2005) / ROI Employment(2002):
 0.02%

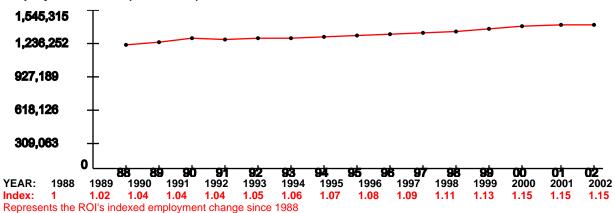
 Total Estimated Job Change:
 -494

 Total Estimated Job Change / ROI Employment(2002):
 -0.04%

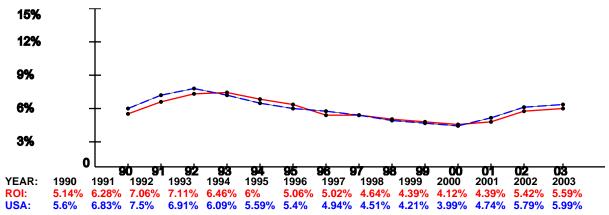
Cumulative Job Change (Gain/Loss) Over Time:



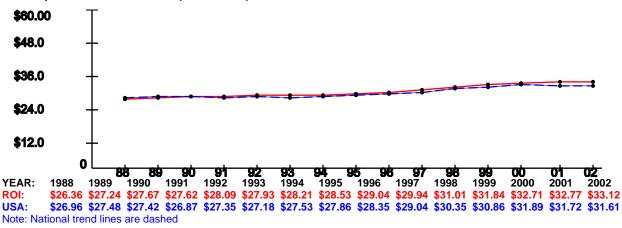
Employment Trend (1988-2002)



Unemployment Percentage Trend (1990-2003)



Per Capita Income x \$1,000 (1988-2002)



Deliberative Document - For Discussion Purposes Only - Do Not Release Under FOIA Page 5

ECONOMIC IMPACT DATA

Scenario: USAR C2 NE

Economic Region of Influence(ROI): Pittsburgh, PA Metropolitan Statistical Area

Base:Pittsburgh USARCAction:99th deactivation

Overall Economic Impact of Proposed BRAC-05 Action:

ROI Population (2002):

ROI Employment (2002):

Authorized Manpower (2005):

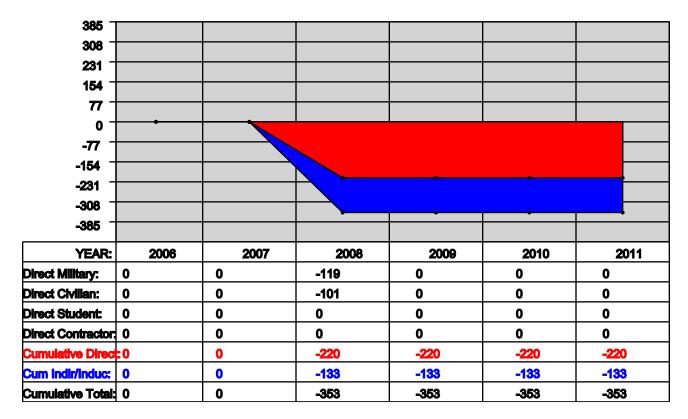
Authorized Manpower(2005) / ROI Employment(2002):

Total Estimated Job Change:

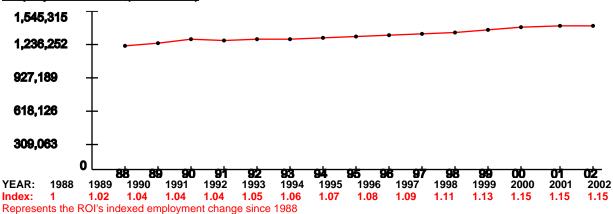
Total Estimated Job Change / ROI Employment(2002):

-0.03%

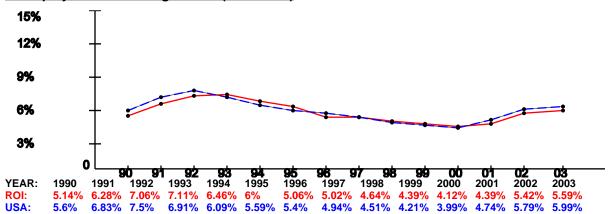
Cumulative Job Change (Gain/Loss) Over Time:



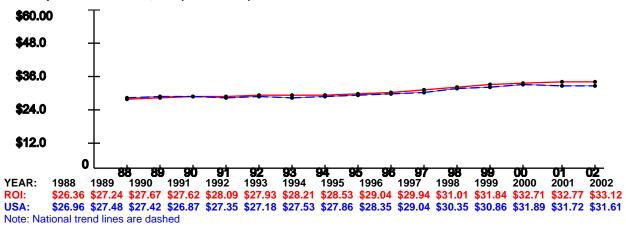
Employment Trend (1988-2002)



Unemployment Percentage Trend (1990-2003)



Per Capita Income x \$1,000 (1988-2002)



Deliberative Document - For Discussion Purposes Only - Do Not Release Under FOIA Page 7

ECONOMIC IMPACT DATA

Scenario: USAR C2 NE

Economic Region of Influence(ROI): New York-Wayne-White Plains, NY-NJ Metropolitan Division

Base:Fort TottenAction:77th deactivation

Overall Economic Impact of Proposed BRAC-05 Action:

 ROI Population (2002):
 11,400,563

 ROI Employment (2002):
 6,226,027

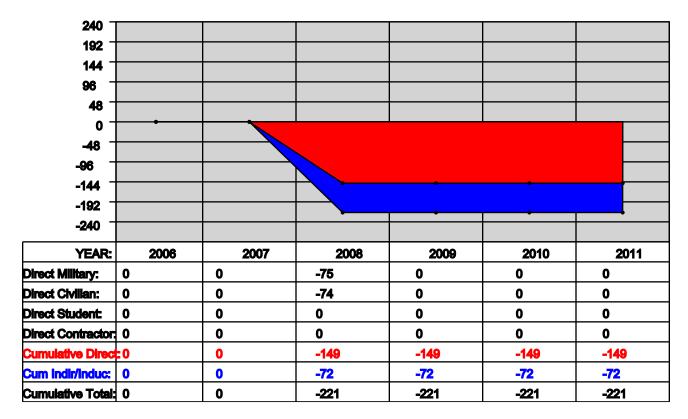
 Authorized Manpower (2005):
 0

 Authorized Manpower(2005) / ROI Employment(2002):
 0%

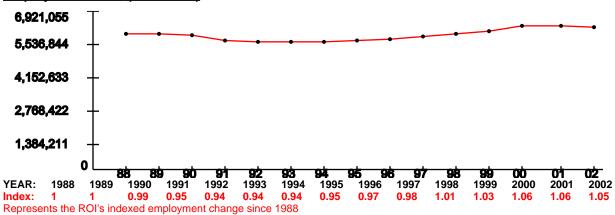
 Total Estimated Job Change:
 -221

 Total Estimated Job Change / ROI Employment(2002):
 -0%

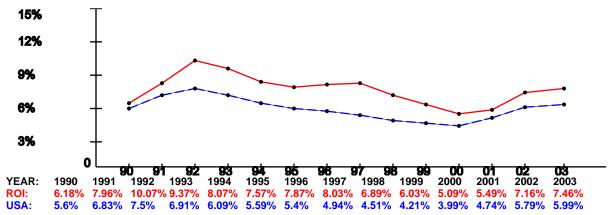
Cumulative Job Change (Gain/Loss) Over Time:



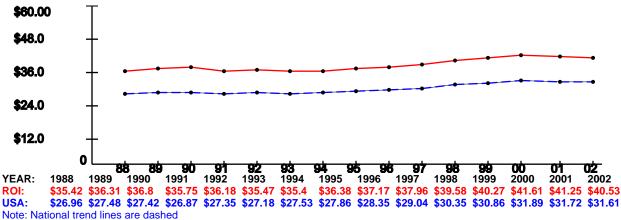
Employment Trend (1988-2002)



Unemployment Percentage Trend (1990-2003)



Per Capita Income x \$1,000 (1988-2002)



Deliberative Document - For Discussion Purposes Only - Do Not Release Under FOIA Page 9

ECONOMIC IMPACT DATA

Scenario: USAR C2 NE

Economic Region of Influence(ROI): Lake County-Kenosha County, IL-WI Metropolitan Division

Base: Fort Sheridan

Action: Sheridan(244th AV) to Dix

Overall Economic Impact of Proposed BRAC-05 Action:

ROI Population (2002):

ROI Employment (2002):

Authorized Manpower (2005):

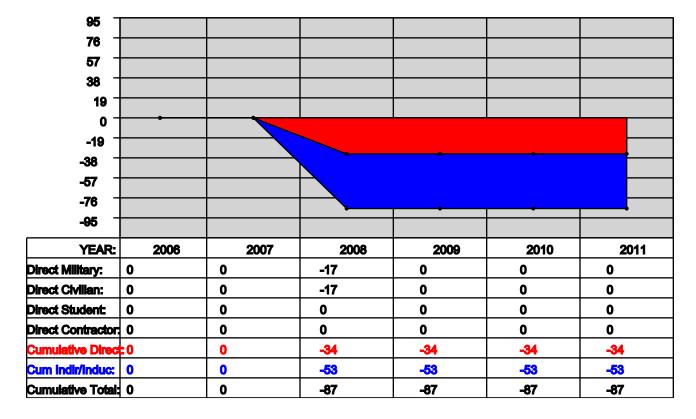
Authorized Manpower(2005) / ROI Employment(2002):

Total Estimated Job Change:

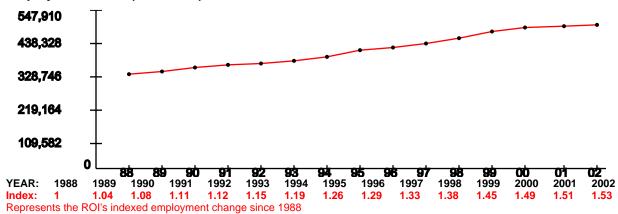
Total Estimated Job Change / ROI Employment(2002):

-0.02%

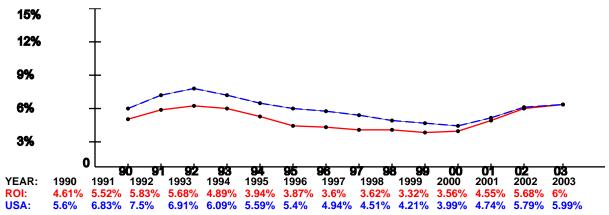
Cumulative Job Change (Gain/Loss) Over Time:



Employment Trend (1988-2002)



Unemployment Percentage Trend (1990-2003)



Per Capita Income x \$1,000 (1988-2002)



Deliberative Document - For Discussion Purposes Only - Do Not Release Under FOIA Page 11

ECONOMIC IMPACT DATA

Scenario: USAR C2 NE

Economic Region of Influence(ROI): Edison, NJ Metropolitan Division

Base: SGT JOYCE W KILMER USARC/AMSA 21 (G)

Action: close Kilmer

Overall Economic Impact of Proposed BRAC-05 Action:

 ROI Population (2002):
 2,244,569

 ROI Employment (2002):
 1,220,335

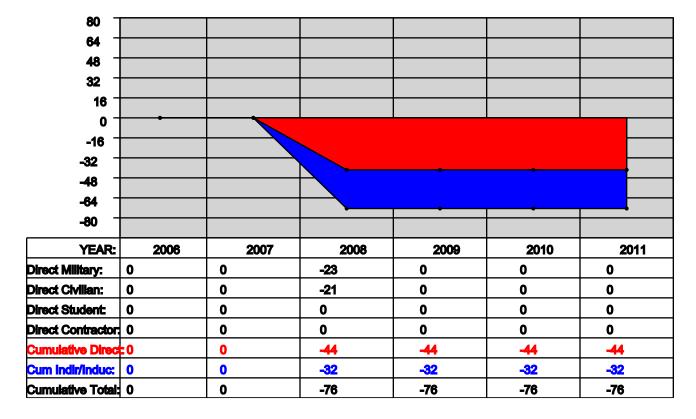
 Authorized Manpower (2005):
 439

 Authorized Manpower(2005) / ROI Employment(2002):
 0.04%

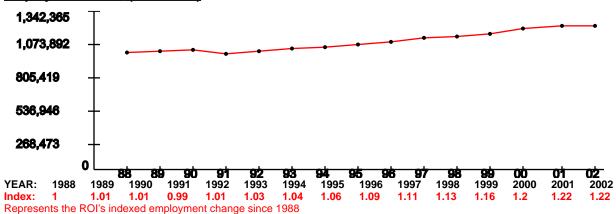
 Total Estimated Job Change:
 -76

 Total Estimated Job Change / ROI Employment(2002):
 -0.01%

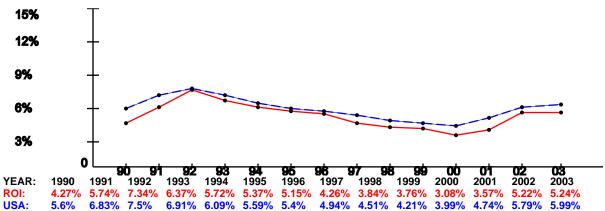
Cumulative Job Change (Gain/Loss) Over Time:



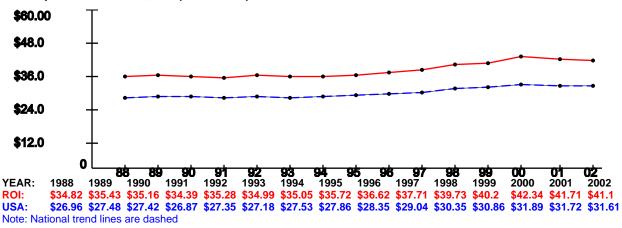
Employment Trend (1988-2002)



Unemployment Percentage Trend (1990-2003)



Per Capita Income x \$1,000 (1988-2002)



Deliberative Document - For Discussion Purposes Only - Do Not Release Under FOIA Page 13

ECONOMIC IMPACT DATA

Scenario: USAR C2 NE

Economic Region of Influence(ROI): Poughkeepsie-Newburgh-Middletown, NY Metropolitan Statistical Area

Base: 2LT GLEN CARPENTER USARC

Action: Carpenter

Overall Economic Impact of Proposed BRAC-05 Action:

ROI Population (2002):

ROI Employment (2002):

Authorized Manpower (2005):

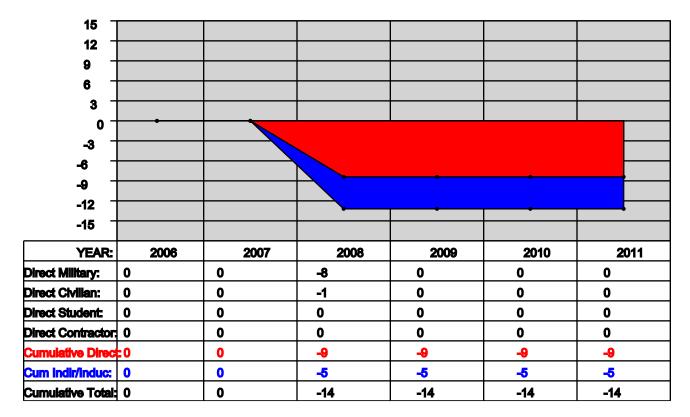
Authorized Manpower(2005) / ROI Employment(2002):

Total Estimated Job Change:


Total Estimated Job Change / ROI Employment(2002):

-0%

Cumulative Job Change (Gain/Loss) Over Time:



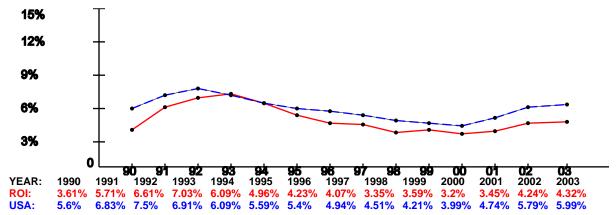
OΌ



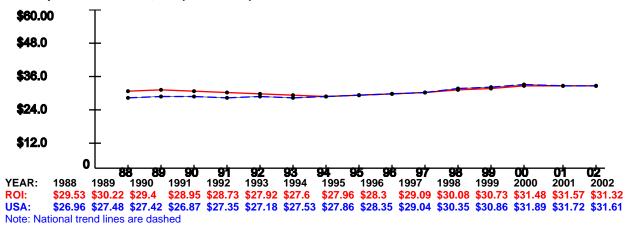
93 1994 1990 1991 1993 1997 YEAR: 1988 1989 1992 1995 1996 1998 1999 2000 2001 2002 Index: 1.01 1.02 0.99 0.99 0.98 0.99 0.98 1.01 1.03 1.09 1.11 1.13 Represents the ROI's indexed employment change since 1988

Unemployment Percentage Trend (1990-2003)

88



Per Capita Income x \$1,000 (1988-2002)



Deliberative Document - For Discussion Purposes Only - Do Not Release Under FOIA Page 15

This document may contain information protected from disclosure by public law, regulations or orders.

Willow Grove ARS, NAS Willow Grove Joint Reserve, PA (Proxy for USARC Willow Grove)

Demographics

The following tables provide a short description of the area near the installation/activity. Willow Grove ARS, NAS Willow Grove Joint Reserve is 16.6 miles from Philadelphia, PA, the nearest city with a population of 100,000 or more. The nearest metropolitan statistical area (MSA) is

MSA	Population
Philadelphia, PA-NJ PMSA	5,100,931

The following entities comprise the military housing area (MHA):

County/City	Population
Bucks	597635
Chester	433501
Montgomery	750097
Total	1,781,233

Child Care

This attribute captures the number of nationally accredited child-care centers within the local community: 71

Cost of Living

Cost of Living provides a relative measure of cost of living in the local community. General Schedule (GS) Locality pay provides a relative scale to compare local salaries with government salaries and Basic Allowance for Housing (BAH) is an indicator of the local rental market. In-state tuition is an indicator of the support provided by the state for active duty family members to participate in higher-level education opportunities. For median household income and house value, the basis of the data (either MSA or number of counties in the MHA or the county of the installation) is indicated.

Median Household Income	(US Avg \$41,994)	\$47,536	Basis:
Median House Value	(US Avg \$119,600)	\$121,200	MSA
GS Locality Pay	("Rest of US" 10.9%)	15.3%	
O-3 with Dependents BAH Rate		\$1,792	
In-state Tuition for Family Member		Yes	
In-state Tuition Continues if Member PCSs Out of State		No	

This document may contain information protected from disclosure by public law, regulations or orders.

Education

This attribute defines the population in local school districts and identifies capacity. The pupil/teacher ratio, graduation rate, and composite SAT I/ACT scores provide a relative quality indicator of education. This attribute also attempts to give communities credit for the potential intellectual capital they provide.

NOTE: "MFR"--means a Memorandum For Record is on file at the installation/activity/agency to document problems in obtaining the required information. Reasons for not being able to obtain information may be that the school district refused to provide the information or the school district does not use or track the information. For each entry, the number of school districts for which data are available of the total number of school districts reported, and the number of MFRs is indicated.

		Basis
School District(s) Capacity	501,531	77 of 77
		districts
Students Enrolled	501,531	77 of 77
	,	districts
Average Pupil/Teacher Ratio	16.1:1	77 of 77
		districts
High School Students Enrolled	146,863	64 of 64
	, , , , , , , , , , , , , , , , , , ,	districts
Average High School Graduation Rate (US Avg 67.3%)	82.1%	64 of 64
		districts
Average Composite SAT I Score (US Avg 1026)	938	64 of 64
		districts
Average ACT Score (US Avg 20.8)	19	43 of 64
		districts,
		21 MFRs
Available Graduate/PhD Programs	34	
Available Colleges and/or Universities	55	
Available Vocational and/or Technical Schools	65	

Employment

Unemployment and job growth rates provide an indicator of job availability in the local community. National rates from the Bureau of Labor Statistics are also provided. For each entry, the basis of the data (either MSA or number of counties in the MHA or the county of the installation) is indicated.

The unemployment rates for the last five years:

	1999	2000	2001	2002	2003
Local Data	4.2%	3.9%	4.3%	5.5%	5.5%
National	4.2%	4.0%	4.7%	5.8%	6.0%
Basis:	MSA	MSA	MSA	MSA	MSA

The annual job growth rate for the last five-years:

This document may contain information protected from disclosure by public law, regulations or orders.

	1999	2000	2001	2002	2003
Local Data	1.3%	4%	1.3%	.6%	8%
National	1.5%	2.4%	.03%	31%	.86%
Basis:	MSA	MSA	MSA	MSA	MSA

Housing

This attribute provides an indication of availability of housing, both sales and rental, in the local community. Note: According to the 2000 Census, Vacant Sale and Vacant Rental Units do not equal total Vacant Housing Units. Vacant housing units may also include units that are vacant but not on the market for sale or rent. For each entry, the basis of the data (either MSA or number of counties in the MHA or the county of the installation) is indicated.

Total Vacant Housing Units	133,597	
Vacant Sale Units	23,424	Basis: MSA
Vacant Rental Units	39,843	1410/1

Medical Providers

This attribute provides an indicator of availability of medical care for military and DoD civilians in the local community. The table reflects the raw number of physicians/beds and ratio of physicians/beds to population. The basis of the data (either MSA or number of counties in the MHA or the county of the installation) is indicated.

	# Physicians	# Beds	Population	
Local Community	19,100	14,561	5,100,931	Basis:
Ratio	1:267	1:350		MSA
National Ratio (2003)	1:421.2	1:373.7		

Safety/Crime

The local community's Uniform Crime Reports (UCR) Index for 2002 per 100,000 people and the national UCR based on information from the Federal Bureau of Investigation (FBI) for 2002 is provided. The basis of the data (either MSA or state) is indicated.

Local UCR	3,389.7	Basis: MSA
National UCR	4,118.8	

Transportation

Distance to an airport shows convenience and availability of airline transportation. Public transportation shows potential for members and DoD civilians to use it to commute to/from work under normal circumstances and for leisure.

This document may contain information protected from disclosure by public law, regulations or orders.

Distance from Willow Grove ARS, NAS Willow Grove Joint Reserve to nearest commercial airport: 37.2 miles

Is Willow Grove ARS, NAS Willow Grove Joint Reserve served by regularly scheduled public transportation? Yes

Utilities

This attribute identifies a local community's water and sewer systems' ability to receive 1,000 additional people.

Does the local community's water system have the ability to meet an expanded need of an additional 1,000 people moving in the local community? Yes

Does the local community's sewer system have the ability to meet an expanded need of an additional 1,000 people moving in the local community? Yes

This document may contain information protected from disclosure by public law, regulations or orders.

WEST POINT MIL RESERVATION, NY (Proxy for USARC Carpenter)

Demographics

The following tables provide a short description of the area near the installation/activity. WEST POINT MIL RESERVATION is 56 miles from New York, NY, the nearest city with a population of 100,000 or more. The nearest metropolitan statistical area (MSA) is

MSA	Population
Newburgh MSA	387,669

The following entities comprise the military housing area (MHA):

County/City	Population
Orange	341367
Rockland	286753
Total	628,120

Child Care

This attribute captures the number of nationally accredited child-care centers within the local community: 8

Cost of Living

Cost of Living provides a relative measure of cost of living in the local community. General Schedule (GS) Locality pay provides a relative scale to compare local salaries with government salaries and Basic Allowance for Housing (BAH) is an indicator of the local rental market. In-state tuition is an indicator of the support provided by the state for active duty family members to participate in higher-level education opportunities. For median household income and house value, the basis of the data (either MSA or number of counties in the MHA or the county of the installation) is indicated.

Median Household Income	(US Avg \$41,994)	\$51,151	Basis:
Median House Value	(US Avg \$119,600)	\$140,400	MSA
GS Locality Pay ("Rest of US" 10.9%)		19.3%	
O-3 with Dependents BAH Rate		\$2,106	
In-state Tuition for Family Member		Yes	
In-state Tuition Continues if Member PCSs Out of State		No	

This document may contain information protected from disclosure by public law, regulations or orders.

Education

This attribute defines the population in local school districts and identifies capacity. The pupil/teacher ratio, graduation rate, and composite SAT I/ACT scores provide a relative quality indicator of education. This attribute also attempts to give communities credit for the potential intellectual capital they provide.

NOTE: "MFR"--means a Memorandum For Record is on file at the installation/activity/agency to document problems in obtaining the required information. Reasons for not being able to obtain information may be that the school district refused to provide the information or the school district does not use or track the information. For each entry, the number of school districts for which data are available of the total number of school districts reported, and the number of MFRs is indicated.

		Basis
School District(s) Capacity	4,004	2 of 2
(c) = (c) =	,	districts
Students Enrolled	4,892	2 of 2
	,	districts
Average Pupil/Teacher Ratio	15.6:1	2 of 2
<u> </u>		districts
High School Students Enrolled	1,582	2 of 2
	,	districts
Average High School Graduation Rate (US Avg 67.3%)	92.4%	2 of 2
		districts
Average Composite SAT I Score (US Avg 1026)	1101	2 of 2
		districts
Average ACT Score (US Avg 20.8)	22	1 of 2
		districts, 1
		MFR
Available Graduate/PhD Programs	2	
Available Colleges and/or Universities	4	
Available Vocational and/or Technical Schools	9	

Employment

Unemployment and job growth rates provide an indicator of job availability in the local community. National rates from the Bureau of Labor Statistics are also provided. For each entry, the basis of the data (either MSA or number of counties in the MHA or the county of the installation) is indicated.

The unemployment rates for the last five years:

	1999	2000	2001	2002	2003
Local Data	3.7%	3.4%	3.8%	4.4%	4.7%
National	4.2%	4.0%	4.7%	5.8%	6.0%
Basis:	MSA	MSA	MSA	MSA	MSA

The annual job growth rate for the last five-years:

This document may contain information protected from disclosure by public law, regulations or orders.

	1999	2000	2001	2002	2003
Local Data	1.3%	5%	1.0%	3.9%	1.4%
National	1.5%	2.4%	.03%	31%	.86%
Basis:	MSA	MSA	MSA	MSA	MSA

Housing

This attribute provides an indication of availability of housing, both sales and rental, in the local community. Note: According to the 2000 Census, Vacant Sale and Vacant Rental Units do not equal total Vacant Housing Units. Vacant housing units may also include units that are vacant but not on the market for sale or rent. For each entry, the basis of the data (either MSA or number of counties in the MHA or the county of the installation) is indicated.

Total Vacant Housing Units	25,214	
Vacant Sale Units	1,933	Basis: MSA
Vacant Rental Units	1,915	1415/1

Medical Providers

This attribute provides an indicator of availability of medical care for military and DoD civilians in the local community. The table reflects the raw number of physicians/beds and ratio of physicians/beds to population. The basis of the data (either MSA or number of counties in the MHA or the county of the installation) is indicated.

	# Physicians	# Beds	Population	
Local Community	714	817	387,669	Basis:
Ratio	1:543	1:475		MSA
National Ratio (2003)	1:421.2	1:373.7		

Safety/Crime

The local community's Uniform Crime Reports (UCR) Index for 2002 per 100,000 people and the national UCR based on information from the Federal Bureau of Investigation (FBI) for 2002 is provided. The basis of the data (either MSA or state) is indicated.

Local UCR	2,380.0	Basis: MSA
National UCR	4,118.8	

Transportation

Distance to an airport shows convenience and availability of airline transportation. Public transportation shows potential for members and DoD civilians to use it to commute to/from work under normal circumstances and for leisure.

This document may contain information protected from disclosure by public law, regulations or orders.

Distance from WEST POINT MIL RESERVATION to nearest commercial airport: 16.0 miles

Is WEST POINT MIL RESERVATION served by regularly scheduled public transportation? Yes

Utilities

This attribute identifies a local community's water and sewer systems' ability to receive 1,000 additional people.

Does the local community's water system have the ability to meet an expanded need of an additional 1,000 people moving in the local community? Yes

Does the local community's sewer system have the ability to meet an expanded need of an additional 1,000 people moving in the local community? Yes

This document may contain information protected from disclosure by public law, regulations or orders.

FORT DIX, NJ (Proxy for USARC Fort Tilden, USARC Kilmer, Fort Dix USAR, NNE RRC HQ's Fort Dix)

Demographics

The following tables provide a short description of the area near the installation/activity. FORT DIX is 36.9 miles from Philadelphia, PA, the nearest city with a population of 100,000 or more. The nearest metropolitan statistical area (MSA) is

MSA	Population
Philadelphia MSA	5,100,931

The following entities comprise the military housing area (MHA):

County/City	Population
Burlington	423394
Ocean	510916
Total	934,310

Child Care

This attribute captures the number of nationally accredited child-care centers within the local community: 9

Cost of Living

Cost of Living provides a relative measure of cost of living in the local community. General Schedule (GS) Locality pay provides a relative scale to compare local salaries with government salaries and Basic Allowance for Housing (BAH) is an indicator of the local rental market. In-state tuition is an indicator of the support provided by the state for active duty family members to participate in higher-level education opportunities. For median household income and house value, the basis of the data (either MSA or number of counties in the MHA or the county of the installation) is indicated.

Median Household Income	(US Avg \$41,994)	\$47,536	Basis:
Median House Value	(US Avg \$119,600)	\$121,200	MSA
GS Locality Pay	("Rest of US" 10.9%)	19.3%	
O-3 with Dependents BAH R	\$1,707		
In-state Tuition for Family M	Yes		
In-state Tuition Continues if	Yes		

This document may contain information protected from disclosure by public law, regulations or orders.

Education

This attribute defines the population in local school districts and identifies capacity. The pupil/teacher ratio, graduation rate, and composite SAT I/ACT scores provide a relative quality indicator of education. This attribute also attempts to give communities credit for the potential intellectual capital they provide.

NOTE: "MFR"--means a Memorandum For Record is on file at the installation/activity/agency to document problems in obtaining the required information. Reasons for not being able to obtain information may be that the school district refused to provide the information or the school district does not use or track the information. For each entry, the number of school districts for which data are available of the total number of school districts reported, and the number of MFRs is indicated.

		Basis
School District(s) Capacity	11,166	5 of 5
() 1	,	districts
Students Enrolled	14,140	5 of 5
	,	districts
Average Pupil/Teacher Ratio	54.2:1	5 of 5
C 1		districts
High School Students Enrolled	15,180	5 of 5
	<u> </u>	districts
Average High School Graduation Rate (US Avg 67.3%)	90.4%	4 of 5
		districts
Average Composite SAT I Score (US Avg 1026)	321	4 of 5
		districts, 1
		MFR
Average ACT Score (US Avg 20.8)	37	2 of 5
		districts, 4
		MFRs
Available Graduate/PhD Programs	9	
Available Colleges and/or Universities	5	
Available Vocational and/or Technical Schools	7	

Employment

Unemployment and job growth rates provide an indicator of job availability in the local community. National rates from the Bureau of Labor Statistics are also provided. For each entry, the basis of the data (either MSA or number of counties in the MHA or the county of the installation) is indicated.

The unemployment rates for the last five years:

	1999	2000	2001	2002	2003
Local Data	4.2%	3.9%	4.3%	5.5%	5.5%
National	4.2%	4.0%	4.7%	5.8%	6.0%
Basis:	MSA	MSA	MSA	MSA	MSA

This document may contain information protected from disclosure by public law, regulations or orders.

The annual job growth rate for the last five-years:

	1999	2000	2001	2002	2003
Local Data	1.3%	4%	1.3%	.6%	8%
National	1.5%	2.4%	.03%	31%	.86%
Basis:	MSA	MSA	MSA	MSA	MSA

Housing

This attribute provides an indication of availability of housing, both sales and rental, in the local community. Note: According to the 2000 Census, Vacant Sale and Vacant Rental Units do not equal total Vacant Housing Units. Vacant housing units may also include units that are vacant but not on the market for sale or rent. For each entry, the basis of the data (either MSA or number of counties in the MHA or the county of the installation) is indicated.

Total Vacant Housing Units	133,597	ъ.
Vacant Sale Units	23,424	Basis: MSA
Vacant Rental Units	39,843	1110/1

Medical Providers

This attribute provides an indicator of availability of medical care for military and DoD civilians in the local community. The table reflects the raw number of physicians/beds and ratio of physicians/beds to population. The basis of the data (either MSA or number of counties in the MHA or the county of the installation) is indicated.

	# Physicians	# Beds	Population	
Local Community	19,100	14,561	5,100,931	Basis:
Ratio	1:267	1:350		MSA
National Ratio (2003)	1:421.2	1:373.7		

Safety/Crime

The local community's Uniform Crime Reports (UCR) Index for 2002 per 100,000 people and the national UCR based on information from the Federal Bureau of Investigation (FBI) for 2002 is provided. The basis of the data (either MSA or state) is indicated.

Local UCR	3,390.0	Basis: MSA
National UCR	4,118.8	

Transportation

Distance to an airport shows convenience and availability of airline transportation. Public transportation shows potential for members and DoD civilians to use it to commute to/from work under normal circumstances and for leisure.

This document may contain information protected from disclosure by public law, regulations or orders.

Distance from FORT DIX to nearest commercial airport: 40.5 miles Is FORT DIX served by regularly scheduled public transportation? Yes

Utilities

This attribute identifies a local community's water and sewer systems' ability to receive 1,000 additional people.

Does the local community's water system have the ability to meet an expanded need of an additional 1,000 people moving in the local community? Yes

Does the local community's sewer system have the ability to meet an expanded need of an additional 1,000 people moving in the local community? Yes

This document may contain information protected from disclosure by public law, regulations or orders.

DCAA, Central Region, Chicago Branch, Oakbrook Terrace IL, IL (Proxy for Fort Sheridan USAR)

Demographics

The following tables provide a short description of the area near the installation/activity. Central Region, Chicago Branch, Oakbrook Terrace IL is 18.8 miles from Chicago, IL, the nearest city with a population of 100,000 or more. The nearest metropolitan statistical area (MSA) is

MSA	Population
Chicago-Naperville-Joliet, IL-IN-WI	9,157,540

The following entities comprise the military housing area (MHA):

County/City	Population
Dupage	904161
Total	904,161

Child Care

This attribute captures the number of nationally accredited child-care centers within the local community: 245

Cost of Living

Cost of Living provides a relative measure of cost of living in the local community. General Schedule (GS) Locality pay provides a relative scale to compare local salaries with government salaries and Basic Allowance for Housing (BAH) is an indicator of the local rental market. In-state tuition is an indicator of the support provided by the state for active duty family members to participate in higher-level education opportunities. For median household income and house value, the basis of the data (either MSA or number of counties in the MHA or the county of the installation) is indicated.

Median Household Income	(US Avg \$41,994)	\$51,046	Basis:
Median House Value	(US Avg \$119,600)	\$159,000	MSA
GS Locality Pay	("Rest of US" 10.9%)	18.3%	
O-3 with Dependents BAH Rate		\$1,872	
In-state Tuition for Family Member		Yes	
In-state Tuition Continues if Member PCSs Out of State		No	

This document may contain information protected from disclosure by public law, regulations or orders.

Education

This attribute defines the population in local school districts and identifies capacity. The pupil/teacher ratio, graduation rate, and composite SAT I/ACT scores provide a relative quality indicator of education. This attribute also attempts to give communities credit for the potential intellectual capital they provide.

NOTE: "MFR"--means a Memorandum For Record is on file at the installation/activity/agency to document problems in obtaining the required information. Reasons for not being able to obtain information may be that the school district refused to provide the information or the school district does not use or track the information. For each entry, the number of school districts for which data are available of the total number of school districts reported, and the number of MFRs is indicated.

		Basis
School District(s) Capacity	5,185	2 of 2 districts
Students Enrolled	4,532	2 of 2 districts
Average Pupil/Teacher Ratio	16.0:1	2 of 2 districts
High School Students Enrolled	3,909	1 of 2 districts, 1 MFR
Average High School Graduation Rate (US Avg 67.3%)	85.1%	1 of 2 districts, 1 MFR
Average Composite SAT I Score (US Avg 1026)		0 of 2 districts, 2 MFRs
Average ACT Score (US Avg 20.8)	21	1 of 2 districts, 1 MFR
Available Graduate/PhD Programs	4	
Available Colleges and/or Universities	11	
Available Vocational and/or Technical Schools	78	

Employment

Unemployment and job growth rates provide an indicator of job availability in the local community. National rates from the Bureau of Labor Statistics are also provided. For each entry, the basis of the data (either MSA or number of counties in the MHA or the county of the installation) is indicated.

The unemployment rates for the last five years:

	1999	2000	2001	2002	2003
Local Data	4.1%	4.1%	5.4%	6.7%	6.8%
National	4.2%	4.0%	4.7%	5.8%	6.0%
Basis:	MSA	MSA	MSA	MSA	MSA

This document may contain information protected from disclosure by public law, regulations or orders.

The annual job growth rate for the last five-years:

	1999	2000	2001	2002	2003
Local Data	2.4%	1.1%	-1.8%	-2.8%	9%
National	1.5%	2.4%	.03%	31%	.86%
Basis:	MSA	MSA	MSA	MSA	MSA

Housing

This attribute provides an indication of availability of housing, both sales and rental, in the local community. Note: According to the 2000 Census, Vacant Sale and Vacant Rental Units do not equal total Vacant Housing Units. Vacant housing units may also include units that are vacant but not on the market for sale or rent. For each entry, the basis of the data (either MSA or number of counties in the MHA or the county of the installation) is indicated.

Total Vacant Housing Units	183,634	.
Vacant Sale Units	35,027	Basis: MSA
Vacant Rental Units	71,432	141071

Medical Providers

This attribute provides an indicator of availability of medical care for military and DoD civilians in the local community. The table reflects the raw number of physicians/beds and ratio of physicians/beds to population. The basis of the data (either MSA or number of counties in the MHA or the county of the installation) is indicated.

	# Physicians	# Beds	Population	
Local Community	25,494	24,163	9,157,540	Basis:
Ratio	1:359	1:379		MSA
National Ratio (2003)	1:421.2	1:373.7		

Safety/Crime

The local community's Uniform Crime Reports (UCR) Index for 2002 per 100,000 people and the national UCR based on information from the Federal Bureau of Investigation (FBI) for 2002 is provided. The basis of the data (either MSA or state) is indicated.

Local UCR	4,016.4	Basis: special
National UCR	4,118.8	

Transportation

Distance to an airport shows convenience and availability of airline transportation. Public transportation shows potential for members and DoD civilians to use it to commute to/from work under normal circumstances and for leisure.

This document may contain information protected from disclosure by public law, regulations or orders.

Distance from Central Region, Chicago Branch, Oakbrook Terrace IL to nearest commercial airport: 17.1 miles

Is Central Region, Chicago Branch, Oakbrook Terrace IL served by regularly scheduled public transportation? Yes

Utilities

This attribute identifies a local community's water and sewer systems' ability to receive 1,000 additional people.

Does the local community's water system have the ability to meet an expanded need of an additional 1,000 people moving in the local community? Yes

Does the local community's sewer system have the ability to meet an expanded need of an additional 1,000 people moving in the local community? Yes

This document may contain information protected from disclosure by public law, regulations or orders.

FORT HAMILTON, NY (Proxy for USARC McDonald, USAR Muller, 47th Regt Marcy, Brooklyn NG, Brooklyn OMS, Fort Totten-Pyle, AFRC Fort Totten, and Hampton USAR)

Demographics

The following tables provide a short description of the area near the installation/activity. FORT HAMILTON is within New York, NY, the nearest city with a population of 100,000 or more. The nearest metropolitan statistical area (MSA) is

MSA	Population
New York MSA	9,314,235

The following entities comprise the military housing area (MHA):

County/City	Population
Kings	2465326
Total	2,465,326

Child Care

This attribute captures the number of nationally accredited child-care centers within the local community: 10

Cost of Living

Cost of Living provides a relative measure of cost of living in the local community. General Schedule (GS) Locality pay provides a relative scale to compare local salaries with government salaries and Basic Allowance for Housing (BAH) is an indicator of the local rental market. In-state tuition is an indicator of the support provided by the state for active duty family members to participate in higher-level education opportunities. For median household income and house value, the basis of the data (either MSA or number of counties in the MHA or the county of the installation) is indicated.

Median Household Income	(US Avg \$41,994)	\$41,053	Basis:
Median House Value	(US Avg \$119,600)	\$233,700	MSA
GS Locality Pay	("Rest of US" 10.9%)	19.3%	
O-3 with Dependents BAH Rate		\$2,240	
In-state Tuition for Family Member		Yes	
In-state Tuition Continues if Member PCSs Out of State		No	

This document may contain information protected from disclosure by public law, regulations or orders.

Education

This attribute defines the population in local school districts and identifies capacity. The pupil/teacher ratio, graduation rate, and composite SAT I/ACT scores provide a relative quality indicator of education. This attribute also attempts to give communities credit for the potential intellectual capital they provide.

NOTE: "MFR"--means a Memorandum For Record is on file at the installation/activity/agency to document problems in obtaining the required information. Reasons for not being able to obtain information may be that the school district refused to provide the information or the school district does not use or track the information. For each entry, the number of school districts for which data are available of the total number of school districts reported, and the number of MFRs is indicated.

		Basis
School District(s) Capacity	80,914	1 of 1
\ \ \ \ \ \ \ \ \ \ \ \ \ \ \ \ \ \ \		district
Students Enrolled	83,656	1 of 1
		district
Average Pupil/Teacher Ratio	20.1:1	1 of 1
		district
High School Students Enrolled	83,656	1 of 1
8 2	,	district
Average High School Graduation Rate (US Avg 67.3%)	40.0%	1 of 1
11, 11, 11, 11, 11, 11, 11, 11, 11, 11,	.0.070	district
Average Composite SAT I Score (US Avg 1026)	1006	1 of 1
(00 11/8 10 2 0)	1000	district
Average ACT Score (US Avg 20.8)	22	1 of 1
(======================================		district
Available Graduate/PhD Programs	110	
Available Colleges and/or Universities	85	
Available Vocational and/or Technical Schools	120	

Employment

Unemployment and job growth rates provide an indicator of job availability in the local community. National rates from the Bureau of Labor Statistics are also provided. For each entry, the basis of the data (either MSA or number of counties in the MHA or the county of the installation) is indicated.

The unemployment rates for the last five years:

	1999	2000	2001	2002	2003
Local Data	6.2%	5.3%	5.6%	7.3%	7.7%
National	4.2%	4.0%	4.7%	5.8%	6.0%
Basis:	MSA	MSA	MSA	MSA	MSA

The annual job growth rate for the last five-years:

This document may contain information protected from disclosure by public law, regulations or orders.

	1999	2000	2001	2002	2003
Local Data	1.5%	4.1%	-1.9%	.4%	-1.3%
National	1.5%	2.4%	.03%	31%	.86%
Basis:	MSA	MSA	MSA	MSA	MSA

Housing

This attribute provides an indication of availability of housing, both sales and rental, in the local community. Note: According to the 2000 Census, Vacant Sale and Vacant Rental Units do not equal total Vacant Housing Units. Vacant housing units may also include units that are vacant but not on the market for sale or rent. For each entry, the basis of the data (either MSA or number of counties in the MHA or the county of the installation) is indicated.

Total Vacant Housing Units	196,252	ъ.
Vacant Sale Units	22,877	Basis: MSA
Vacant Rental Units	81,040	1.1.5/11

Medical Providers

This attribute provides an indicator of availability of medical care for military and DoD civilians in the local community. The table reflects the raw number of physicians/beds and ratio of physicians/beds to population. The basis of the data (either MSA or number of counties in the MHA or the county of the installation) is indicated.

	# Physicians	# Beds	Population	
Local Community	39,000	31,670	9,314,235	Basis:
Ratio	1:239	1:294		MSA
National Ratio (2003)	1:421.2	1:373.7		

Safety/Crime

The local community's Uniform Crime Reports (UCR) Index for 2002 per 100,000 people and the national UCR based on information from the Federal Bureau of Investigation (FBI) for 2002 is provided. The basis of the data (either MSA or state) is indicated.

Local UCR	2,973.0	Basis: MSA
National UCR	4,118.8	

Transportation

Distance to an airport shows convenience and availability of airline transportation. Public transportation shows potential for members and DoD civilians to use it to commute to/from work under normal circumstances and for leisure.

Distance from FORT HAMILTON to nearest commercial airport: 17.6 miles Is FORT HAMILTON served by regularly scheduled public transportation? No

This document may contain information protected from disclosure by public law, regulations or orders.

Utilities

This attribute identifies a local community's water and sewer systems' ability to receive 1,000 additional people.

Does the local community's water system have the ability to meet an expanded need of an additional 1,000 people moving in the local community? Yes

Does the local community's sewer system have the ability to meet an expanded need of an additional 1,000 people moving in the local community? Yes

This document may contain information protected from disclosure by public law, regulations or orders.

NAVMARCORESCEN_PITTSBURGH_PA, PA

(Proxy for USARC Pitt, and Charles E. Kelley Support Center)

Demographics

The following tables provide a short description of the area near the installation/activity. NAVMARCORESCEN_PITTSBURGH_PA is 5 miles from Pittsburgh, PA, the nearest city with a population of 100,000 or more. The nearest metropolitan statistical area (MSA) is

MSA	Population
Pittsburgh, PA MSA	2,358,695

The following entities comprise the military housing area (MHA):

County/City	Population	
	*	
Allegheny	1281666	
Armstrong	72392	
Beaver	181412	
Butler	174083	
Indiana	89605	
Washington	202897	
Westmoreland	369993	
Total	2,372,048	

Child Care

This attribute captures the number of nationally accredited child-care centers within the local community: 78

Cost of Living

Cost of Living provides a relative measure of cost of living in the local community. General Schedule (GS) Locality pay provides a relative scale to compare local salaries with government salaries and Basic Allowance for Housing (BAH) is an indicator of the local rental market. In-state tuition is an indicator of the support provided by the state for active duty family members to participate in higher-level education opportunities. For median household income and house value, the basis of the data (either MSA or number of counties in the MHA or the county of the installation) is indicated.

Median Household Income	(US Avg \$41,994)	\$37,467	Basis:
Median House Value	(US Avg \$119,600)	\$86,100	MSA
GS Locality Pay	("Rest of US" 10.9%)	11.9%	

This document may contain information protected from disclosure by public law, regulations or orders.

O-3 with Dependents BAH Rate	\$1,134	
In-state Tuition for Family Member	Yes	
In-state Tuition Continues if Member PCSs Out of State	No	

Education

This attribute defines the population in local school districts and identifies capacity. The pupil/teacher ratio, graduation rate, and composite SAT I/ACT scores provide a relative quality indicator of education. This attribute also attempts to give communities credit for the potential intellectual capital they provide.

NOTE: "MFR"--means a Memorandum For Record is on file at the installation/activity/agency to document problems in obtaining the required information. Reasons for not being able to obtain information may be that the school district refused to provide the information or the school district does not use or track the information. For each entry, the number of school districts for which data are available of the total number of school districts reported, and the number of MFRs is indicated.

		Basis
School District(s) Capacity		1 of 19 districts, 20 MFRs
Students Enrolled	93,464	19 of 19 districts, 2 MFRs
Average Pupil/Teacher Ratio	14.7:1	19 of 19 districts, 2 MFRs
High School Students Enrolled	25,704	17 of 19 districts, 2 MFRs
Average High School Graduation Rate (US Avg 67.3%)	86.3%	16 of 19 districts, 3 MFRs
Average Composite SAT I Score (US Avg 1026)	993	15 of 19 districts, 3 MFRs
Average ACT Score (US Avg 20.8)	22	14 of 19 districts, 4 MFRs
Available Graduate/PhD Programs	4	
Available Colleges and/or Universities	10	
Available Vocational and/or Technical Schools	7	

Employment

Unemployment and job growth rates provide an indicator of job availability in the local community. National rates from the Bureau of Labor Statistics are also provided. For each entry, the basis of the data (either MSA or number of counties in the MHA or the county of the installation) is indicated.

This document may contain information protected from disclosure by public law, regulations or orders.

The unemployment rates for the last five years:

	1999	2000	2001	2002	2003
Local Data	4.3%	4.1%	4.3%	5.4%	5.6%
National	4.2%	4.0%	4.7%	5.8%	6.0%
Basis:	MSA	MSA	MSA	MSA	MSA

The annual job growth rate for the last five-years:

	1999	2000	2001	2002	2003
Local Data	1.1%	3%	2.0%	1%	-2.4%
National	1.5%	2.4%	.03%	31%	.86%
Basis:	MSA	MSA	MSA	MSA	MSA

Housing

This attribute provides an indication of availability of housing, both sales and rental, in the local community. Note: According to the 2000 Census, Vacant Sale and Vacant Rental Units do not equal total Vacant Housing Units. Vacant housing units may also include units that are vacant but not on the market for sale or rent. For each entry, the basis of the data (either MSA or number of counties in the MHA or the county of the installation) is indicated.

Total Vacant Housing Units	79,594	ъ.
Vacant Sale Units	13,807	Basis: MSA
Vacant Rental Units	27,025	141571

Medical Providers

This attribute provides an indicator of availability of medical care for military and DoD civilians in the local community. The table reflects the raw number of physicians/beds and ratio of physicians/beds to population. The basis of the data (either MSA or number of counties in the MHA or the county of the installation) is indicated.

	# Physicians	# Beds	Population	
Local Community	7,704	7,675	2,358,695	Basis:
Ratio	1:306	1:307		MSA
National Ratio (2003)	1:421.2	1:373.7		

Safety/Crime

The local community's Uniform Crime Reports (UCR) Index for 2002 per 100,000 people and the national UCR based on information from the Federal Bureau of Investigation (FBI) for 2002 is provided. The basis of the data (either MSA or state) is indicated.

This document may contain information protected from disclosure by public law, regulations or orders.

Local UCR	2,772.0	Basis: MSA
National UCR	4,118.8	

Transportation

Distance to an airport shows convenience and availability of airline transportation. Public transportation shows potential for members and DoD civilians to use it to commute to/from work under normal circumstances and for leisure.

Distance from NAVMARCORESCEN_PITTSBURGH_PA to nearest commercial airport: 32.7 miles

Is NAVMARCORESCEN_PITTSBURGH_PA served by regularly scheduled public transportation? Yes

Utilities

This attribute identifies a local community's water and sewer systems' ability to receive 1,000 additional people.

Does the local community's water system have the ability to meet an expanded need of an additional 1,000 people moving in the local community? Yes

Does the local community's sewer system have the ability to meet an expanded need of an additional 1,000

This document may contain information protected from disclosure by public law, regulations or orders.

NAVAIRENGSTA_LAKEHURST_NJ, NJ (Proxy for Lake Hurst NAS)

Demographics

The following tables provide a short description of the area near the installation/activity. NAVAIRENGSTA_LAKEHURST_NJ is 50 miles from Philadelphia, PA, the nearest city with a population of 100,000 or more. The nearest metropolitan statistical area (MSA) is

MSA	Population
Monmouth-Ocean, NJ PMSA	1,126,217

The following entities comprise the military housing area (MHA):

County/City	Population
Burlington	423394
Ocean	510916
Total	934,310

Child Care

This attribute captures the number of nationally accredited child-care centers within the local community: 27

Cost of Living

Cost of Living provides a relative measure of cost of living in the local community. General Schedule (GS) Locality pay provides a relative scale to compare local salaries with government salaries and Basic Allowance for Housing (BAH) is an indicator of the local rental market. In-state tuition is an indicator of the support provided by the state for active duty family members to participate in higher-level education opportunities. For median household income and house value, the basis of the data (either MSA or number of counties in the MHA or the county of the installation) is indicated.

Median Household Income	(US Avg \$41,994)	\$50,795	Basis:
Median House Value	(US Avg \$119,600)	\$203,100	MSA
GS Locality Pay	("Rest of US" 10.9%)	19.3%	
O-3 with Dependents BAH R	\$1,707		
In-state Tuition for Family M	Yes		
In-state Tuition Continues if	Yes		

This document may contain information protected from disclosure by public law, regulations or orders.

Education

This attribute defines the population in local school districts and identifies capacity. The pupil/teacher ratio, graduation rate, and composite SAT I/ACT scores provide a relative quality indicator of education. This attribute also attempts to give communities credit for the potential intellectual capital they provide.

NOTE: "MFR"--means a Memorandum For Record is on file at the installation/activity/agency to document problems in obtaining the required information. Reasons for not being able to obtain information may be that the school district refused to provide the information or the school district does not use or track the information. For each entry, the number of school districts for which data are available of the total number of school districts reported, and the number of MFRs is indicated.

		Basis
School District(s) Capacity	234,358	87 of 87
., -	·	districts
Students Enrolled	234,358	87 of 87
	,	districts, 1
		MFR
Average Pupil/Teacher Ratio	12.4:1	87 of 87
The two to the temperature	121	districts
High School Students Enrolled	69,068	31 of 31
Tilgii sonooi stadonts Emonod	05,000	districts
Average High School Graduation Rate (US Avg 67.3%)	91.3%	30 of 31
Triverage Tright Belloof Graduation Rate (OB 1148 07.570)	71.570	districts, 1
		MFR
Average Composite SAT I Score (US Avg 1026)	1016	30 of 31
Tivelage composite still i score (05 1175 1020)	1010	districts, 1
		MFR
Average ACT Score (US Avg 20.8)		0 of 31
(05717520.0)		districts,
		31 MFRs
Available Graduate/PhD Programs	19	
Available Colleges and/or Universities	42	
Available Vocational and/or Technical Schools	53	

Employment

Unemployment and job growth rates provide an indicator of job availability in the local community. National rates from the Bureau of Labor Statistics are also provided. For each entry, the basis of the data (either MSA or number of counties in the MHA or the county of the installation) is indicated.

The unemployment rates for the last five years:

	1999	2000	2001	2002	2003
Local Data	4.2%	3.5%	3.8%	5.3%	5.4%
National	4.2%	4.0%	4.7%	5.8%	6.0%
Basis:	MSA	MSA	MSA	MSA	MSA

This document may contain information protected from disclosure by public law, regulations or orders.

The annual job growth rate for the last five-years:

	1999	2000	2001	2002	2003
Local Data	2.1%	1.7%	1.4%	1.6%	1.9%
National	1.5%	2.4%	.03%	31%	.86%
Basis:	MSA	MSA	MSA	MSA	MSA

Housing

This attribute provides an indication of availability of housing, both sales and rental, in the local community. Note: According to the 2000 Census, Vacant Sale and Vacant Rental Units do not equal total Vacant Housing Units. Vacant housing units may also include units that are vacant but not on the market for sale or rent. For each entry, the basis of the data (either MSA or number of counties in the MHA or the county of the installation) is indicated.

Total Vacant Housing Units	64,957	ъ.
Vacant Sale Units	5,399	Basis: MSA
Vacant Rental Units	7,304	141071

Medical Providers

This attribute provides an indicator of availability of medical care for military and DoD civilians in the local community. The table reflects the raw number of physicians/beds and ratio of physicians/beds to population. The basis of the data (either MSA or number of counties in the MHA or the county of the installation) is indicated.

	# Physicians	# Beds	Population	
Local Community	2,723	2,770	1,126,217	Basis:
Ratio	1:414	1:407		MSA
National Ratio (2003)	1:421.2	1:373.7		

Safety/Crime

The local community's Uniform Crime Reports (UCR) Index for 2002 per 100,000 people and the national UCR based on information from the Federal Bureau of Investigation (FBI) for 2002 is provided. The basis of the data (either MSA or state) is indicated.

Local UCR	2,295.9	Basis: MSA
National UCR	4,118.8	

Transportation

Distance to an airport shows convenience and availability of airline transportation. Public transportation shows potential for members and DoD civilians to use it to commute to/from work under normal circumstances and for leisure.

This document may contain information protected from disclosure by public law, regulations or orders.

Distance from NAVAIRENGSTA_LAKEHURST_NJ to nearest commercial airport: 55.0 miles

Is NAVAIRENGSTA_LAKEHURST_NJ served by regularly scheduled public transportation? Yes

Utilities

This attribute identifies a local community's water and sewer systems' ability to receive 1,000 additional people.

Does the local community's water system have the ability to meet an expanded need of an additional 1,000 people moving in the local community? Yes

Does the local community's sewer system have the ability to meet an expanded need of an additional 1,000 people moving in the local community? Yes

Proposal #13 / USA-0167___ Title:_USAR C2 Northeast__

Analyst _____ **Last Update:** ____4/16/05____

Env Resource Area	#1 Gaining Installation Assessment Inst Name:_Fort Hamilton	Analyst Comments (& data source(s) that drive assessment)
Air Quality	Impact Expected. The receiving installation is in Nonattainment for Ozone, PM10 and for CO but in Attainment for all other NAAQS. Addition of operations at the receiving installation will require New Source Review permitting. A more detailed emission analysis will be required to determine regulatory impact.	#213 - Nonattainment for O3(1 hr), PM10, & CO, and projected status for O3(8Hr) & PM2.5 is uncertain. Emission credits may be available. #211 - No Permit exceedances expected #220 - No CAA permits #218/ISR - No mission impact indicated.
Cultural/Arche ological/Tribal Resources	No impact expected; however required demo and construction may affect historic properties.	#230,231,234 - No Arch/cult/Native peoples sites identified - no restr. #232 - High potential reported #233, 100% surveyed #236 - Prog agreement in place #235 - 6 historic properties ISR2 - No adverse impact to mission
Dre dg- ing	No Impact	No dredging impacts for this scenario.
Land Use Constraints/ Sensitive Resource Areas	Possible impact. Buildable acreage is constrained on Ft Hamilton, requiring demo of existing facilities to allow for required new construction.	#30-Buildable Acres = 0 acres available, with 293,000 SF of new construction required. #201, 254, 256 - no restr. CERL Study – High Encroachment Projected
Marine Mammals /Marine Resource s/ Marine Sanctuari es	No Impact	There are no impacts to marine resources from this proposal.
Noise	No Impact	#239 - No noise contours off-installation, but located in an area of significant encroachment.
Threa tened & Enda ngere d	No Impact.	#249, 259, 260, 261, 262, 263 – No TES, critical habitat, no restrictions.

Waste Manag ement	No impact.	#265 No RCRA TSD facility on site #269 No RCRA Subpart X Permit #272 No permitted solid waste disposal facility
Water Resources	Water quality is impaired by pollutant loadings, and current operations may contribute to impaired water quality. Significant mitigation measures to limit releases may be required to reduce impacts to water quality and achieve US EPA water quality standards.	#276 – Installation on top of aquifer #278 – MCarren Amendment does not apply 279 – Discharges to imp. Waterway (PCBs) IREM – substantial potable water capacity available #822 - Dom ww treatment plant (upgrade)
Wetl ands	No Impact	#251, 257 - No jurisdictional wetlands.

Env Resource Area	#2 Gaining Installation Assessment Inst Name: Fort Dix	Analyst Comments (& data source(s) that drive assessment)
Air Quality	Impact Expected. The receiving installation is in Non-attainment for Ozone but in Attainment for all other NAAQS. Addition of operations at the receiving installation will require Conformity Analysis and New Source Review analysis and permitting.	#213 – Severe Non-attainment for O3 (1 hour) and O3 (8 hour). Emission credits may be available. #211 - No permit/Major Source thresholds projected to be exceeded #220 - CAA Major operating permit #218/ISR2 - No mission impact indicated.
Cultural/Archeological/ Tribal Resources	81 archeological resources and 1 historic property with no restrictions. One Native American asserts interest in resources. Ft Dix has no Programmatic Agreement in place, so potential impacts may occur, as resources must be evaluated on a case-by-case basis, thereby causing increased delays and costs.	#229 No cemeteries imposing restrictions #230- 81 archeological resources not impacting mission #231 - No native people sites #233-234 - 70% surveyed; Delaware nation asserts interest, but contact rare #235- 1 historic property #236 - No Programmatic Agreement ISR2 - No Adverse impact to mission #201 - No constraints on operation
Dre dg- ing	No impact	·
Land Use Constraints/ Sensitive Resource Areas	No impact	Buildable Acres - 43 req'd, 554 acres available (based on 1.0 large Admin Org). #254, 256 - No SRAs that impact installation. CERL Study – moderate encroachment projected
Marin e Mamm als/Ma rine Resou rces/	No impacts	
Noise	No impacts.	#239 – 604 acres of Noise Zone 2 and 74 acres of Noise Zone 3 extend outside the installation, which is moderately encroached by development.
Threatened& Endangered Species/Critical Habitat	TES on installation includes Bald Eagle, with no operational restrictions. Additional operations may further impact threatened / endangered species leading to additional restrictions on training or operations.	#249 – None #259 – One TES species identified on main installation (Bald Eagle) – no restrictions. #260-262 – No Critical habitat in place; no biological opinions, and no restrictions. #263 – No candidate species ISR2 shows no impact. #264 – No proposed critical habitat

Wast e Mana geme nt	No impacts.	Q#269 – Installation does not have RCRA Subpart X permit
Water Resources	The installation or range is located over or in the recharge zone of a sole source aquifer, which may result in future regulatory limitations on training activities.	#276 – Over sole source aquifer #278, 279, 293 – No water restr IREM – drinking water infr. can support additional personnel. #282 No industrial WW plant #822 – dom ww treatment plant
Wetlands	No impacts.	#251, 257 – Wetlands restrict 13% of the main installation and 32% of range land – Tactical vehicle operations restricted.

Env Resource Area	Losing Installation Assessment Inst Name: Charles Kelly Support Center	Analyst Comments (& data source(s) that drive assessment)
Air Quality	No Impact	#213 – All NAAQS in attainment
Cultural/Archeolo gical/Tribal Resources	3 historic properties and Surveys and consultation with the SHPO will be required to determine existence, disposition, and to ensure protection of any archeological or historical resources.	#230 - 1 cultural resource reported (archeological site) – no restrictions identified #232 - High potential identified #231 - No Native People sites #234 - 100% surveyed #235 - 3 Historical properties in one district on main installation
Dredging	No Impact	
Land Use Constraints/ Sensitive Resource Areas	No Impacts	#240 - IRP CTC: \$10,500 spent \$5.27M through FY03 (already completed in FY04; no remaining CTC in 05) #273 - No MMRAs. No operational ranges
Marine Mammals/ Marine Resources / Marine Sanctuarie	No impacts	
Noise	Positive impacts.	
Threaten ed& Endanger ed Species/ Critical	No impacts.	#259 -264 - No TES/habitat/candidate species
Waste Managem ent	No impacts.	#265 - No RCRA TSDF #269 - No RCRA Subpart X #272 - No permitted solid waste disposal facility.

Water Resources	Groundwater water contamination includes VOCs found within installation boundaries and in drinking water sources. Restoration and/or monitoring, and access controls, of contaminated media may be required after closure in order to prevent significant long-term impact to the environment. Installation has an industrial wastewater treatment plant that may require closure.	#275 - Groundwater contamination includes TCE found within installation boundaries and in drinking water sources #281 – No Surface water contamination #822 Has industrial wastewater treatment plant.
Wetland s	No impacts.	

Impact of Costs / Impact Summary

	Gaining Installation Inst Name: Fort Dix Fort Hamilton Pitt USARC Lakehurst NAS Fort Totten/Pyle USARC	Losing Installation Inst Name: Charles Kelly Spt Ctr Kilmer USARC Carpenter USARC McDonald USARC Muller USARC Fort Tilden USARC Fort Sheridan Willow Grove USARC 47 th Regt. (Marcy) Armory Brooklyn (Bedford) Armory
Environmental Resource Areas Air Quality; Cultural/Archeological/Tribal Resources; Dredging; Land Use Constraints/Sensitive Resource Areas; Marine Mammals/Marine Resources/Marine Sanctuaries; Noise; Threatened & Endangered Species/Critical Habitat; Waste Management; Water Resources; Wetlands	See assessment above	See above for impacts from closing Charles Kelly Support Center No impacts from closing other installations.
Environmental Restoration* Waste Management		Charles Kelly Support Center = \$10,500 DERA CTC (already completed in FY04; no remaining CTC in 05)

Environmental PITT USARC 1 Complex EBSs needed: Kilmer Compliance - 1 NEPA Record of Environmental Consideration USARC (> 500 people leaving) (REC) 4 Basic EBS needed: Carpenter USARC, Fort Hamilton McDonald USARC, Muller USARC, - 1 NEPA Record of Environmental Consideration Fort Tilden USARC (REC) 1 EBS + NEPA disposal EA - \$550K - Conformity Analysis - \$25K \$75K - New Source Review (NSR) - \$100K - 550K required for Charles Kelly Support Center: - Mitigation of historic buildings/structure by HAB/HAER recordation IAW PA - \$5,000 - \$25,000 per - Install Best Management Practices to protect impaired waterways and reduce source runoff from training areas and ranges - \$100K - \$3M Fort Dix - 1 NEPA Environmental Assessment (EA) - Conformity Analysis - \$25K \$75K - New Source Review (NSR) - \$100K - 550K - Develop Programmatic Agreement - \$10,000 if not prepared in house - Endangered Species Management - \$20K - \$2M - 1 NEPA Record of Environmental Consideration (REC) - In Non-Attainment for Ozone (8-hour): - Conformity Analysis - \$25K \$75K - New Source Review (NSR) - \$100K - 550K - 5 Historic Properties and limited buildable acres available, but no issues with historic buildings is anticipated - Mitigation of historic buildings/structure by HAB/HAER recordation IAW PA - \$5,000 - \$25,000 per building: - Develop Programmatic Agreement - \$10,000 if not prepared in house Currently discharging into an impaired waterway, though installation discharges not contributing to impairment: - Install Best Management Practices to protect impaired waterways and reduce source runoff from training areas

Wetland survey completed in 2004 and 5% of installation

- Mitigation costs \$50K - \$4M due to insufficient

and ranges - \$100K - \$3M

has jurisdictional wetlands:

buildable acres.

COBRA Costs:	Pitt USARC 1 NEPA Record of Environmental Consideration (REC)	EBS + Disposal EA for Charles Kelly Support Facility = \$550,000
	= \$5,000	4 Basic EBS * \$8,000 = \$32,000
	Fort Hamilton	
	Air Conformity Analysis - \$50K New Source Review -\$100K	1 complex EBS *\$20,000 = \$20,000
	1 NEPA Record of Environmental Consideration (REC) = \$5,000	TOTAL = \$602,000
	Fort Dix	
	Air Conformity Analysis - \$50K	
	New Source Review -\$100K NEPA EA (>1,000 people) - \$100K	
	Fort Totten	
	Air Conformity Analysis - \$50K New Source Review -\$100K	
	NEPA EA (>1,000 people) - \$100K	
	TOTAL = \$660,000	

- Ft Dix, Ft Hamilton, and Charles Kelly Support Activity were targeted in the Army study list of 87 installations for BRAC 2005 data collection, so more detailed environmental data is provided on these sites, as evidenced above.
- 47th Regiment (Marcy), and Brooklyn (Bedford) Armories are state-owned installations so no EBS costs are captured.
- Willow Grove USARC, and FT Sheridan, IL, are realigning, but not closing, so no EBSs are required.
- Receiving location at Lakehurst NAS is currently leased by the New Jersey Army National Guard and therefore no NEPA costs are included, as the state is responsible for any study costs.



INSTALLATION ENVIRONMENTAL PROFILE FORT DIX

1. Air Quality (DoD Question #210-225):

- a. The Clean Air Act (CAA) establishes health-based standards for air quality and all areas of the country are monitored to determine if they meet the standards. A major limiting factor is whether the installation is in an area designated nonattainment or maintenance (air quality is not meeting the standard) and is therefore subject to more stringent requirements, including the CAA General Conformity Rule. Conformity requires that any new emissions from military sources brought into the area must be offset by credits or accounted for in the State Implementation Plan (SIP) emissions budget. The criteria pollutants of concern include: CO, O3 (1 hour & 8 Hour), and PM (PM10, and PM2.5) Installations in attainment areas are not restricted, while activities for installations in nonattainment areas may be restricted. Non-attainment areas are classified as to the degree of non-attainment: Marginal, Moderate, Serious, and in the case of O3, Severe and Extreme. SIP Growth Allowances and Emission Reduction Credits are tools that can be used to accommodate increased emissions in a manner that conforms to a state's SIP. All areas of the country require operating permits if emissions from stationary sources exceed certain threshold amounts. Major sources already exceed the amount and are subject to permit requirements. Synthetic minor means the base has accepted legal limits to its emissions to stay under the major source threshold. Natural or true minor means the actual and potential emissions are below the threshold.
- b. FORT DIX is in Severe Nonattainment for Ozone (1 hr). FORT DIX is proposed to be in Severe Nonattainment for Ozone (8 hour). It holds a CAA Major Operating Permit. Emission credit programs may be available. No SIP growth allowance has been allocated for this installation. FORT DIX is in an area projected or proposed to be designated nonattainment for the 8-hour Ozone or the PM2.5 NAAQS. Permit exceedances reported.

2. Cultural/Archeological/Tribal Resources (DoD Question #229-237):

- a. Many installations have historical, archeological, cultural and Tribal sites of interest. These sites and access to them often must be maintained, or consultation is typically required before changes can be made. The sites and any buffers surrounding them may reduce the quantity or quality of land or airspace available for training and maneuvers or even construction of new facilities. The presence of such sites needs to be recognized, but the fact that restrictions actually occur is the overriding factor the data call is trying to identify. A programmatic agreement with the State Historic Preservation Office (SHPO) facilitates management of these sites.
- b. Historic property has been identified on FORT DIX. There is no programmatic agreement for historic property in place with the SHPO. It has sites with high archeological potential identified, which do not restrict construction and do not restrict operations. Contact with Native Tribes has rarely occurred.

3. Dredging (DoD Question # 226-228):

a. Dredging allows for free navigation of vessels through ports, channels, and rivers. Identification of sites with remaining capacity for the proper disposal of dredge spoil is the

primary focus of the profile. However, the presence of unexploded ordnance or any other impediment that restricts the ability to dredge is also a consideration.

b. FORT DIX has no impediments to dredging.

4. Land Use Constraints/Sensitive Resource Areas (DoD Question #198-201, 238, 240-247, 254-256, 273):

- a. Land use can be encroached from both internal and external pressures. This resource area combines several different types of possible constraints. It captures the variety of constraints not otherwise covered by other areas that could restrict operations or development. The areas include electromagnetic radiation or emissions, environmental restoration sites (on and off installation), military munitions response areas, explosive safety quantity distance arcs, treaties, underground storage tanks, sensitive resource areas, as well as policies, rules, regulations, and activities of other federal, state, tribal and local agencies. This area also captures other constraining factors from animals and wildlife that are not endangered but cause operational restrictions. This resource area specifically includes information on known environmental restoration costs through FY03 and the projected cost-to-complete the restoration.
- b. FORT DIX reports that 5276 unconstrained acres are available for development out of 61396 total acres. FORT DIX has spent \$36.29999999999997M thru FY03 for environmental restoration, and has estimated the remaining Cost to Complete at \$26M. FORT DIX has Explosive Safety Quantity Distance Arcs, none of which require safety waivers, and none with the potential for expansion. It has Military Munitions Response Areas.

5. Marine Mammal/Marine Resources/Marine Sanctuaries (DoD Question #248-250, 252-253):

- a. This area captures the extent of any restrictions on near shore or open water testing, training or operations as a result of laws protecting Marine Mammals, Essential Fish Habitat, and other related marine resources.
- b. FORT DIX is not impacted by laws and regulations pertaining to Marine Mammal Protection Act, Essential Fish Habitats & Fisheries and Marine Sanctuaries, which may adversely restrict navigation and operations.

6. Noise (DoD Question # 202-209, 239):

a. Military operations, particularly aircraft operations and weapons firing, may generate noise that can impact property outside of the installation. Installations with significant noise will typically generate maps that predict noise levels. These maps are then used to identify whether the noise levels are compatible with land uses in these noise-impacted areas. Installations will often publish noise abatement procedures to mitigate these noise impacts.

b. FORT DIX has noise contours that extend off the installation's property. Of the 680 acres that extend to off-base property, 0 acres have incompatible land uses. It has published noise abatement procedures for the main installation. It has noise contours that extend off of the range property. Of the 1140 acres that extend to off-range property, 0 acres have incompatible land uses. It has published noise abatement procedures for the training and/or RDT&E range. It has published noise abatement procedures for the auxiliary airfield.

7. Threatened and Endangered Species/Critical Habitat (DoD Question #259-264)

- a. The presence of threatened and endangered species (TES) can result in restrictions on training, testing and operations. They serve to reduce buildable acres and maneuver space. The data in this section reflects listed TES as well as candidate species, designated critical habitat as well as proposed habitat, and restrictions from Biological Opinions. The legally binding conditions in Biological Opinions are designed to protect TES, and critical habitat. The data call seeks to identify the presence of the resource, TES, candidate or critical habitat, even if they don't result in restrictions, as well places where restrictions do exist.
- b. FORT DIX reported that federally-listed TES are present, candidate species are not present, critical habitat is not present, and the installation does not have a Biological Opinion.

8. Waste Management (DoD Question # 265-272):

- a. This resource area identifies whether the installation has existing waste treatment and/or disposal capabilities, whether there is additional capacity, and in some case whether the waste facility can accept off-site waste. This area includes Resource Conservation and Recovery Act (RCRA) Treatment, Storage and Disposal facilities, solid waste disposal facilities, RCRA Subpart X (open/burning/open detonation) and operations.
- b. FORT DIX has a permitted RCRA Treatment Storage and Disposal Facility (TSDF). FORT DIX does not have an interim or final RCRA Part X facility. FORT DIX does not have an on-base solid waste disposal facility.

9. Water Resources (DoD Question # 258, 274-299):

a. This resource area asks about the condition of ground and surface water, and the legal status of water rights. Water is essential for installation operations and plays a vital role in the proper functioning of the surrounding ecosystems. Contamination of ground or surface waters can result in restrictions on training and operations and require funding to study and

remediate. Federal clean water laws require states to identify impaired waters and to restrict the discharge of certain pollutants into those waters. Federal safe drinking water laws can require alternative sources of water and restrict activities above groundwater supplies particularly sole source aquifers. Water resources are also affected by the McCarran Amendment (1952), where Congress returned substantial power to the states with respect to the management of water. The amendment requires that the Federal government waive its sovereign immunity in cases involving the general adjudication of water rights. On the other hand existence of Federal Reserve Water Rights can provide more ability to the government to use water on federal lands.

b. FORT DIX does not discharge to an impaired waterway. Groundwater contamination is reported. Surface water contamination is reported. The state requires permits for the withdrawal of groundwater.

(The following water quantity data is from DoD Question # 282, 291, 297, 822, 825, 826):

FORT DIX has 3993.5 Acre-Feet of surplus water potentially available for expansion. On average, it uses 1.53 MGD of potable and non-potable water, with the capacity to produce 5 MGD. It processed on average 0.11 MGD of domestic wastewater in the peak month (past 3 years), with the capacity to process 4.599999999999996 MGD. It processed on average 0 MGD of industrial wastewater in the peak month (past 3 years), with the capacity to process (No Capacity Reported) MGD.

10. Wetlands (DoD Question # 251, 257):

- a. The existence of jurisdictional wetlands poses restraints on the use of land for training, testing or operations. In the data call the installations were asked to report the presence of jurisdictional wetlands and compare the percent of restricted acres to the total acres. The presence of jurisdictional wetlands may reduce the ability of an installation to assume new or different missions, even if they do not presently pose restrictions, by limiting the availability of land.
- b. FORT DIX reported 13% wetland restricted acres on the main installation, and 32% wetland restricted acres on ranges.

INSTALLATION ENVIRONMENTAL PROFILE FORT HAMILTON

1. Air Quality (DoD Question #210-225):

- a. The Clean Air Act (CAA) establishes health-based standards for air quality and all areas of the country are monitored to determine if they meet the standards. A major limiting factor is whether the installation is in an area designated nonattainment or maintenance (air quality is not meeting the standard) and is therefore subject to more stringent requirements, including the CAA General Conformity Rule. Conformity requires that any new emissions from military sources brought into the area must be offset by credits or accounted for in the State Implementation Plan (SIP) emissions budget. The criteria pollutants of concern include: CO, O3 (1 hour & 8 Hour), and PM (PM10, and PM2.5) Installations in attainment areas are not restricted, while activities for installations in nonattainment areas may be restricted. Non-attainment areas are classified as to the degree of non-attainment: Marginal, Moderate, Serious, and in the case of O3, Severe and Extreme. SIP Growth Allowances and Emission Reduction Credits are tools that can be used to accommodate increased emissions in a manner that conforms to a state's SIP. All areas of the country require operating permits if emissions from stationary sources exceed certain threshold amounts. Major sources already exceed the amount and are subject to permit requirements. Synthetic minor means the base has accepted legal limits to its emissions to stay under the major source threshold. Natural or true minor means the actual and potential emissions are below the threshold.
- b. FORT HAMILTON is in Severe Nonattainment for Ozone (1 hr). FORT HAMILTON is in Moderate Nonattainment for PM10. FORT HAMILTON is proposed to be in Nonattainment for Ozone (8 hour). FORT HAMILTON is proposed to be in Nonattainment for PM 2.5. . Emission credit programs may be available. No SIP growth allowance has been allocated for this installation. FORT HAMILTON is in an area projected or proposed to be designated nonattainment for the 8-hour Ozone or the PM2.5 NAAQS.

2. Cultural/Archeological/Tribal Resources (DoD Question #229-237):

- a. Many installations have historical, archeological, cultural and Tribal sites of interest. These sites and access to them often must be maintained, or consultation is typically required before changes can be made. The sites and any buffers surrounding them may reduce the quantity or quality of land or airspace available for training and maneuvers or even construction of new facilities. The presence of such sites needs to be recognized, but the fact that restrictions actually occur is the overriding factor the data call is trying to identify. A programmatic agreement with the State Historic Preservation Office (SHPO) facilitates management of these sites.
- b. Historic property has been identified on FORT HAMILTON. There is a programmatic agreement for historic property in place with the SHPO. It has sites with high archeological potential identified, which do not restrict construction and do not restrict operations.

3. Dredging (DoD Question # 226-228):

- a. Dredging allows for free navigation of vessels through ports, channels, and rivers. Identification of sites with remaining capacity for the proper disposal of dredge spoil is the primary focus of the profile. However, the presence of unexploded ordnance or any other impediment that restricts the ability to dredge is also a consideration.
- b. FORT HAMILTON has no impediments to dredging.

4. Land Use Constraints/Sensitive Resource Areas (DoD Question #198-201, 238, 240-247, 254-256, 273):

- a. Land use can be encroached from both internal and external pressures. This resource area combines several different types of possible constraints. It captures the variety of constraints not otherwise covered by other areas that could restrict operations or development. The areas include electromagnetic radiation or emissions, environmental restoration sites (on and off installation), military munitions response areas, explosive safety quantity distance arcs, treaties, underground storage tanks, sensitive resource areas, as well as policies, rules, regulations, and activities of other federal, state, tribal and local agencies. This area also captures other constraining factors from animals and wildlife that are not endangered but cause operational restrictions. This resource area specifically includes information on known environmental restoration costs through FY03 and the projected cost-to-complete the restoration.
- b. FORT HAMILTON reports that 0 unconstrained acres are available for development out of 168 total acres. FORT HAMILTON has spent \$0M thru FY03 for environmental restoration, and has estimated the remaining Cost to Complete at \$0M. FORT HAMILTON does not have Explosive Safety Quantity Distance Arcs. It has Military Munitions Response Areas.

5. Marine Mammal/Marine Resources/Marine Sanctuaries (DoD Question #248-250, 252-253):

- a. This area captures the extent of any restrictions on near shore or open water testing, training or operations as a result of laws protecting Marine Mammals, Essential Fish Habitat, and other related marine resources.
- b. FORT HAMILTON is not impacted by laws and regulations pertaining to Marine Mammal Protection Act, Essential Fish Habitats & Fisheries and Marine Sanctuaries, which may adversely restrict navigation and operations.

6. Noise (DoD Question # 202-209, 239):

a. Military operations, particularly aircraft operations and weapons firing, may generate noise that can impact property outside of the installation. Installations with significant noise will typically generate maps that predict noise levels. These maps are then used to identify whether the noise levels are compatible with land uses in these noise-impacted areas. Installations will often publish noise abatement procedures to mitigate these noise impacts.

b. FORT HAMILTON does not have noise contours that extend off the installation's property. It does not have published noise abatement procedures for the main installation.

7. Threatened and Endangered Species/Critical Habitat (DoD Question #259-264)

- a. The presence of threatened and endangered species (TES) can result in restrictions on training, testing and operations. They serve to reduce buildable acres and maneuver space. The data in this section reflects listed TES as well as candidate species, designated critical habitat as well as proposed habitat, and restrictions from Biological Opinions. The legally binding conditions in Biological Opinions are designed to protect TES, and critical habitat. The data call seeks to identify the presence of the resource, TES, candidate or critical habitat, even if they don't result in restrictions, as well places where restrictions do exist.
- b. FORT HAMILTON reported that federally-listed TES are not present, candidate species are not present, critical habitat is not present, and the installation does not have a Biological Opinion.

8. Waste Management (DoD Question # 265-272):

- a. This resource area identifies whether the installation has existing waste treatment and/or disposal capabilities, whether there is additional capacity, and in some case whether the waste facility can accept off-site waste. This area includes Resource Conservation and Recovery Act (RCRA) Treatment, Storage and Disposal facilities, solid waste disposal facilities, RCRA Subpart X (open/burning/open detonation) and operations.
- b. FORT HAMILTON does not have a permitted RCRA Treatment Storage and Disposal Facility (TSDF). FORT HAMILTON does not have an interim or final RCRA Part X facility. FORT HAMILTON does not have an on-base solid waste disposal facility.

9. Water Resources (DoD Question # 258, 274-299):

a. This resource area asks about the condition of ground and surface water, and the legal status of water rights. Water is essential for installation operations and plays a vital role in the proper functioning of the surrounding ecosystems. Contamination of ground or surface waters can result in restrictions on training and operations and require funding to study and remediate. Federal clean water laws require states to identify impaired waters and to restrict the discharge of certain pollutants into those waters. Federal safe drinking water laws can require alternative sources of water and restrict

activities above groundwater supplies particularly sole source aquifers. Water resources are also affected by the McCarran Amendment (1952), where Congress returned substantial power to the states with respect to the management of water. The amendment requires that the Federal government waive its sovereign immunity in cases involving the general adjudication of water rights. On the other hand existence of Federal Reserve Water Rights can provide more ability to the government to use water on federal lands.

b. FORT HAMILTON discharges to an impaired waterway. Groundwater contamination is reported. Surface water contamination is not reported. The state requires permits for the withdrawal of groundwater.

(The following water quantity data is from DoD Question # 282, 291, 297, 822, 825, 826):

10. Wetlands (DoD Question # 251, 257):

- a. The existence of jurisdictional wetlands poses restraints on the use of land for training, testing or operations. In the data call the installations were asked to report the presence of jurisdictional wetlands and compare the percent of restricted acres to the total acres. The presence of jurisdictional wetlands may reduce the ability of an installation to assume new or different missions, even if they do not presently pose restrictions, by limiting the availability of land.
- b. FORT HAMILTON reported no wetland restricted acres on the main installation, and no wetland restricted acres on ranges.

INSTALLATION ENVIRONMENTAL PROFILE CHARLES E KELLY SPT FAC

1. Air Quality (DoD Question #210-225):

- a. The Clean Air Act (CAA) establishes health-based standards for air quality and all areas of the country are monitored to determine if they meet the standards. A major limiting factor is whether the installation is in an area designated nonattainment or maintenance (air quality is not meeting the standard) and is therefore subject to more stringent requirements, including the CAA General Conformity Rule. Conformity requires that any new emissions from military sources brought into the area must be offset by credits or accounted for in the State Implementation Plan (SIP) emissions budget. The criteria pollutants of concern include: CO, O3 (1 hour & 8 Hour), and PM (PM10, and PM2.5) Installations in attainment areas are not restricted, while activities for installations in nonattainment areas may be restricted. Non-attainment areas are classified as to the degree of non-attainment: Marginal, Moderate, Serious, and in the case of O3, Severe and Extreme. SIP Growth Allowances and Emission Reduction Credits are tools that can be used to accommodate increased emissions in a manner that conforms to a state's SIP. All areas of the country require operating permits if emissions from stationary sources exceed certain threshold amounts. Major sources already exceed the amount and are subject to permit requirements. Synthetic minor means the base has accepted legal limits to its emissions to stay under the major source threshold. Natural or true minor means the actual and potential emissions are below the threshold.
- b. CHARLES E KELLY SPT FAC is in Attainment for all Criteria Pollutants. .

2. Cultural/Archeological/Tribal Resources (DoD Question #229-237):

- a. Many installations have historical, archeological, cultural and Tribal sites of interest. These sites and access to them often must be maintained, or consultation is typically required before changes can be made. The sites and any buffers surrounding them may reduce the quantity or quality of land or airspace available for training and maneuvers or even construction of new facilities. The presence of such sites needs to be recognized, but the fact that restrictions actually occur is the overriding factor the data call is trying to identify. A programmatic agreement with the State Historic Preservation Office (SHPO) facilitates management of these sites.
- b. Historic property has been identified on CHARLES E KELLY SPT FAC. There is no programmatic agreement for historic property in place with the SHPO. It has sites with high archeological potential identified, which do not restrict construction and do not restrict operations.

3. Dredging (DoD Question # 226-228):

- a. Dredging allows for free navigation of vessels through ports, channels, and rivers. Identification of sites with remaining capacity for the proper disposal of dredge spoil is the primary focus of the profile. However, the presence of unexploded ordnance or any other impediment that restricts the ability to dredge is also a consideration.
- b. CHARLES E KELLY SPT FAC has no impediments to dredging.

4. Land Use Constraints/Sensitive Resource Areas (DoD Question #198-201, 238, 240-247, 254-256, 273):

- a. Land use can be encroached from both internal and external pressures. This resource area combines several different types of possible constraints. It captures the variety of constraints not otherwise covered by other areas that could restrict operations or development. The areas include electromagnetic radiation or emissions, environmental restoration sites (on and off installation), military munitions response areas, explosive safety quantity distance arcs, treaties, underground storage tanks, sensitive resource areas, as well as policies, rules, regulations, and activities of other federal, state, tribal and local agencies. This area also captures other constraining factors from animals and wildlife that are not endangered but cause operational restrictions. This resource area specifically includes information on known environmental restoration costs through FY03 and the projected cost-to-complete the restoration.
- b. CHARLES E KELLY SPT FAC reports that 32 unconstrained acres are available for development out of 187 total acres. CHARLES E KELLY SPT FAC has spent \$5.20000000000000000M thru FY03 for environmental restoration, and has estimated the remaining Cost to Complete at \$0M. CHARLES E KELLY SPT FAC does not have Explosive Safety Quantity Distance Arcs.

5. Marine Mammal/Marine Resources/Marine Sanctuaries (DoD Question #248-250, 252-253):

- a. This area captures the extent of any restrictions on near shore or open water testing, training or operations as a result of laws protecting Marine Mammals, Essential Fish Habitat, and other related marine resources.
- b. CHARLES E KELLY SPT FAC is not impacted by laws and regulations pertaining to Marine Mammal Protection Act, Essential Fish Habitats & Fisheries and Marine Sanctuaries, which may adversely restrict navigation and operations.

6. Noise (DoD Question # 202-209, 239):

- a. Military operations, particularly aircraft operations and weapons firing, may generate noise that can impact property outside of the installation. Installations with significant noise will typically generate maps that predict noise levels. These maps are then used to identify whether the noise levels are compatible with land uses in these noise-impacted areas. Installations will often publish noise abatement procedures to mitigate these noise impacts.
- b. CHARLES E KELLY SPT FAC does not have noise contours that extend off the installation's property. It does not have published noise abatement procedures for the main installation.

7. Threatened and Endangered Species/Critical Habitat (DoD Question #259-264)

- a. The presence of threatened and endangered species (TES) can result in restrictions on training, testing and operations. They serve to reduce buildable acres and maneuver space. The data in this section reflects listed TES as well as candidate species, designated critical habitat as well as proposed habitat, and restrictions from Biological Opinions. The legally binding conditions in Biological Opinions are designed to protect TES, and critical habitat. The data call seeks to identify the presence of the resource, TES, candidate or critical habitat, even if they don't result in restrictions, as well places where restrictions do exist.
- b. CHARLES E KELLY SPT FAC reported that federally-listed TES are not present, candidate species are not present, critical habitat is not present, and the installation does not have a Biological Opinion.

8. Waste Management (DoD Question # 265-272):

- a. This resource area identifies whether the installation has existing waste treatment and/or disposal capabilities, whether there is additional capacity, and in some case whether the waste facility can accept off-site waste. This area includes Resource Conservation and Recovery Act (RCRA) Treatment, Storage and Disposal facilities, solid waste disposal facilities, RCRA Subpart X (open/burning/open detonation) and operations.
- b. CHARLES E KELLY SPT FAC does not have a permitted RCRA Treatment Storage and Disposal Facility (TSDF). CHARLES E KELLY SPT FAC does not have an interim or final RCRA Part X facility. CHARLES E KELLY SPT FAC does not have an on-base solid waste disposal facility.

9. Water Resources (DoD Question # 258, 274-299):

a. This resource area asks about the condition of ground and surface water, and the legal status of water rights. Water is essential for installation operations and plays a vital role in the proper functioning of the surrounding ecosystems. Contamination of ground or surface waters can result in restrictions on training and operations and require funding to study and remediate. Federal clean water laws require states to identify impaired waters and to restrict the discharge of certain pollutants into those waters. Federal safe drinking water laws can require alternative sources of water and restrict activities above groundwater supplies particularly sole source aquifers. Water resources are also affected by the McCarran Amendment (1952), where Congress returned substantial power to the states with respect to the management of water. The amendment requires that the Federal government waive its sovereign immunity in cases involving the general adjudication of

water rights. On the other hand existence of Federal Reserve Water Rights can provide more ability to the government to use water on federal lands.

 CHARLES E KELLY SPT FAC does not discharge to an impaired waterway. Groundwater contamination is reported. Surface water contamination is not reported.

(The following water quantity data is from DoD Question # 282, 291, 297, 822, 825, 826):

CHARLES E KELLY SPT FAC has 555.10000000000002 Acre-Feet of surplus water potentially available for expansion. On average, it uses 0.012 MGD of potable and non-potable water, with the capacity to produce 2.303999999999998 MGD. It processed on average 0.05 MGD of domestic wastewater in the peak month (past 3 years), with the capacity to process 4.7520000000000007 MGD. It processed on average 0 MGD of industrial wastewater in the peak month (past 3 years), with the capacity to process (No Capacity Reported) MGD.

10. Wetlands (DoD Question # 251, 257):

- a. The existence of jurisdictional wetlands poses restraints on the use of land for training, testing or operations. In the data call the installations were asked to report the presence of jurisdictional wetlands and compare the percent of restricted acres to the total acres. The presence of jurisdictional wetlands may reduce the ability of an installation to assume new or different missions, even if they do not presently pose restrictions, by limiting the availability of land.
- b. CHARLES E KELLY SPT FAC reported no wetland restricted acres on the main installation, and no wetland restricted acres on ranges.