Candidate Recommendation # DON-0085

Recommendation: Realign Naval Air Station Pensacola, FL by relocating Officer Training Command Pensacola, FL to Naval Station Newport, RI and consolidating with Officer Training Command Newport, RI.

Justification: Navy Officer Accession Training is currently conducted at three installations: (1) U.S. Naval Academy Annapolis, MD hosts Midshipman Training; (2) Naval Station Newport hosts Naval Academy Preparatory School and Officer Training Command Newport, which includes Officer Indoctrination School and Seaman to Admiral-21 Program courses; and (3) Naval Air Station Pensacola hosts Officer Training Command Pensacola which includes Navy Officer Candidate School, Limited Duty Officer Course, Chief Warrant Officer Course, and the Direct Commissioning Program. Consolidation of Officer Training Command Pensacola and Officer Training Command Newport will reduce inefficiencies inherent in maintaining two sites for similar training courses through reductions in facilities requirements, personnel requirements (including administrative and instructional staff), and excess capacity. This action also supports the Department of the Navy initiative to create a center for officer training at Naval Station Newport.

Payback: The total estimated one-time cost to the Department of Defense to implement this recommendation is \$3.57 million. The net of all costs and savings to the Department during the implementation period is a savings of \$1.38 million. Annual recurring savings to the Department after implementation are \$0.91 million with a payback expected in four years. The net present value of the costs and savings to the Department over 20 years is a savings of \$10.00 million.

Economic Impact on Communities: Assuming no economic recovery, this recommendation could result in a maximum potential reduction of 675 jobs (295 direct jobs and 380 indirect jobs) over the 2006-2011 period in the Pensacola-Ferry Pass-Brent, FL Metropolitan Statistical Area, which is 0.32 percent of economic area employment. The aggregate economic impact of all recommended actions on this economic region of influence was considered and is at Appendix B of Volume I.

Community Infrastructure: A review of community attributes indicates no issues regarding the ability of the infrastructure of the communities to support missions, forces, and personnel. There are no known community infrastructure impediments to implementation of all recommendations affecting the installations in this recommendation.

Environmental Impact: Naval Station Newport, RI is in Serious Non-attainment for Ozone (1-Hour) and in Moderate Non-attainment for Ozone (8-Hour) but no Air Conformity Determination will be required. No impacts are anticipated for air quality; cultural, archeological, or tribal resources; dredging; land use constraints or sensitive resource areas; marine mammals, resources, or sanctuaries; noise; threatened and endangered species or

critical habitat; waste management; water resources; or wetlands. This recommendation does not impact the costs of environmental restoration, waste management, or environmental compliance activities. The aggregate environmental impact of all recommended BRAC

actions affecting the installations in this recommendation has been reviewed. There are no known environmental impediments to implementation of this recommendation.

.

Attachments:

Supporting Information COBRA Report Economic Impact Report(s) Community Infrastructure Report(s) Summary of Scenario Environmental Impacts

Military Value Analysis:

Arrayed Military Value Results for Officer Accession Training

Ranking	DoN Installation	Military Value Score
1	USNA ANNAPOLIS MD	66.95
2	NAVSTA NEWPORT RI	53.35
3	MCB QUANTICO VA	52.19
4	NAS PENSACOLA FL	51.13

Capacity Analysis Results:

Command	Maximum Average- On-Board (AOB) Students	Current Classroom Capacity (NSF)	2004 Classroom Requirement (NSF)	20-Yr Force Structure Plan Classroom Requirement (NSF)
USNA ANNAPOLIS MD	Students			
U S Naval Academy	4,358	190,020	152,047	140,491
NAVSTA Newport RI				
OTC Newport	434	44,223	10,332	9,547
Naval Academy Prep School	332	26,880	5,165	4,772
MCB QUANTICO VA				
Officer Candidate School	880		18,480	19,108
The Basic School	1,283	*40,457	26,943	27,859
NAS PENSACOLA FL				
OTC Pensacola	524	18,439	15,111	13,963

^{*} OCS has total 24,060 SF, however it was not included since it is all "inadequate".

^{**} Based on the month (June) having the highest combined student AOB total for both OTCs

COBRA REALIGNMENT SUMMARY REPORT (COBRA v6.10) - Page 1/2 Data As Of 5/6/2005 4:10:19 PM, Report Created 5/6/2005 5:35:10 PM

Department : NAVY

Scenario File : \\server1\cobra-et\DON0085\DON-0085 6 may 05.CBR

Option Pkg Name: DON-0085

Std Fctrs File : C:\Documents and Settings\cobra-et\Desktop\COBRA 6.10\BRAC2005.SFF

Starting Year : 2006 Final Year : 2006 Payback Year : 2010 (4 Years)

-9,998 3 FC NPV in 2025(\$K): 1-Time Cost(\$K):

	2006	2007	2008	2009	2010	2011	Total	Beyond
MilCon	1,901	0		0	0	0	1,901	0
Person	-108	-980	-980	-980	-980	-980	-5,007	-980
Overhd	51	-278	-260	-262	-265	-267	-1,282	-267
Moving	1,017	0	0	0	0	0	1,017	0
Missio	0	0	0	0	0	0	0	0
Other	332	332	332	332	332	332	1,995	332
TOTAL	3,193	-926	-907	-910	-912	-914	-1,376	-914
	2006	2007	2008	2009	2010	2011	Total	
POSITIONS	ELIMINATED							
Off	5	0	0	0	0	0	5	
Enl	6	0	0	0	0	0	6	
Civ	7	0	0	0	0	0	7	
TOT	18	0	0	0	0	0	18	
POSITIONS	REALIGNED							
Off	28	0	0	0	0	0	28	
Enl	28	0	0	0	0	0	28	
Stu	207	0	0	0	0	0	207	
Civ	14	0	0	0	0	0	14	
TOT	277	0	0	0	0	0	277	

COBRA REALIGNMENT SUMMARY REPORT (COBRA v6.10) - Page 2/2 Data As Of 5/6/2005 4:10:19 PM, Report Created 5/6/2005 5:35:10 PM

Department : NAVY

Scenario File : \\server1\cobra-et\DON0085\DON-0085 6 may 05.CBR

Option Pkg Name: DON-0085

Costs in 2	005 Constant	Dollars (\$K)						
	2006	2007	2008	2009	2010	2011	Total	Beyond
MilCon	1,901	0	0	0	0	0	1,901	0
Person	1,037	957	957	957	957	957	5,822	957
Overhd	1,514	1,185	1,203	1,201	1,198	1,196	7,498	1,196
Moving	1,179	0	0	0	0	0	1,179	0
Missio	0	0	0	0	0	0	0	0
Other	332	332	332	332	332	332	1,995	332
TOTAL	5,963	2,474	2,493	2,490	2,488	2,486	18,394	2,486
Savings in	2005 Constan	t Dollars (\$K)					
	2006	2007	2008	2009	2010	2011	Total	Beyond
MilCon	0	0	0	0	0	0	0	0
Person	1,144	1,937	1,937	1,937	1,937	1,937	10,829	1,937
Overhd	1,463	1,463	1,463	1,463	1,463	1,463	8,780	1,463
Moving	162	. 0	. 0	. 0	. 0	. 0	162	. 0
Missio	0	0	0	0	0	0	0	0
Other	0	0	0	0	0	0	0	0
TOTAL	2,770	3,400	3,400	3,400	3,400	3,400	19,771	3,400

TOTAL COBRA ONE-TIME COST REPORT (COBRA v6.10) - Page 1/3 Data As Of 5/6/2005 4:10:19 PM, Report Created 5/6/2005 5:35:10 PM

Department : NAVY

Scenario File : \\server1\cobra-et\DON0085\DON-0085 6 may 05.CBR

Option Pkg Name: DON-0085

Std Fctrs File : C:\Documents and Settings\cobra-et\Desktop\COBRA 6.10\BRAC2005.SFF

(All values in 2005 Constant Dollars)

Category	Cost	Sub-Total
Construction Military Construction Total - Construction	1,900,713	1,900,713
Personnel Civilian RIF Civilian Early Retirement Eliminated Military PCS Unemployment Total - Personnel	57,398 23,978 76,379 4,451	162,206
Overhead Program Management Cost Support Contract Termination Mothball / Shutdown Total - Overhead	280,091 7,200 40,535	327,826
Moving Civilian Moving Civilian PPP Military Moving Freight Information Technologies One-Time Moving Costs Total - Moving	548,279 70,992 336,585 167,603 55,200	1,178,659
Other HAP / RSE Environmental Mitigation Costs Mission Contract Startup and Termination One-Time Unique Costs Total - Other	0 0 0 0	0
Total One-Time Costs		3,569,404
One-Time Savings Military Construction Cost Avoidances Military Moving One-Time Moving Savings Environmental Mitigation Savings One-Time Unique Savings	0 162,024 0 0	
Total One-Time Savings		162,024
Total Net One-Time Costs		3,407,379

COBRA ONE-TIME COST REPORT (COBRA v6.10) - Page 2/3 Data As Of 5/6/2005 4:10:19 PM, Report Created 5/6/2005 5:35:10 PM

Department : NAVY

Scenario File : \\server1\cobra-et\DON0085\DON-0085 6 may 05.CBR

Option Pkg Name: DON-0085

Std Fctrs File : C:\Documents and Settings\cobra-et\Desktop\COBRA 6.10\BRAC2005.SFF

Base: NAVSTA NEWPORT, RI (N32411)
(All values in 2005 Constant Dollars)

Category	Cost	Sub-Total
 Construction		
Military Construction	1,900,713	
Total - Construction	, ,	1,900,713
Personnel		
Civilian RIF	0	
Civilian Early Retirement	0	
Eliminated Military PCS	0	
Unemployment	0	
Total - Personnel		0
Overhead		
Program Management Cost	0	
Support Contract Termination	0	
Mothball / Shutdown	0	
Total - Overhead		0
Moving		
Civilian Moving	0	
Civilian PPP	0	
Military Moving	0	
Freight	0	
Information Technologies	0	
One-Time Moving Costs	0	
Total - Moving		0
Other		
HAP / RSE	0	
Environmental Mitigation Costs	0	
Mission Contract Startup and Termination	0	
One-Time Unique Costs	0	
Total - Other		0
Total One-Time Costs		1,900,713
One-Time Savings	0	
Military Construction Cost Avoidances	0	
Military Moving	0	
One-Time Moving Savings Environmental Mitigation Savings	0	
One-Time Unique Savings	0	
Total One-Time Savings		0
Total Net One-Time Costs		1,900,713

COBRA ONE-TIME COST REPORT (COBRA v6.10) - Page 3/3 Data As Of 5/6/2005 4:10:19 PM, Report Created 5/6/2005 5:35:10 PM

Department : NAVY

Scenario File : \\server1\cobra-et\DON0085\DON-0085 6 may 05.CBR

Option Pkg Name: DON-0085

Std Fctrs File : C:\Documents and Settings\cobra-et\Desktop\COBRA 6.10\BRAC2005.SFF

Base: NAS PENSACOLA, FL (N00204) (All values in 2005 Constant Dollars)

Category Construction	Cost 	Sub-Total
Military Construction Total - Construction	0	0
Personnel Civilian RIF Civilian Early Retirement Eliminated Military PCS Unemployment Total - Personnel	57,398 23,978 76,379 4,451	162,206
Overhead Program Management Cost Support Contract Termination Mothball / Shutdown Total - Overhead	280,091 7,200 40,535	327,826
Moving Civilian Moving Civilian PPP Military Moving Freight Information Technologies One-Time Moving Costs Total - Moving	548,279 70,992 336,585 167,603 55,200	1,178,659
Other HAP / RSE Environmental Mitigation Costs Mission Contract Startup and Termination One-Time Unique Costs Total - Other	0 0 0 0	0
Total One-Time Costs		1,668,691
One-Time Savings Military Construction Cost Avoidances Military Moving One-Time Moving Savings Environmental Mitigation Savings One-Time Unique Savings	0 162,024 0 0	
Total One-Time Savings		162,024
Total Net One-Time Costs		1,506,667

TOTAL COBRA MILITARY CONSTRUCTION ASSETS REPORT (COBRA v6.10) Data As Of 5/6/2005 4:10:19 PM, Report Created 5/6/2005 5:35:10 PM

Department : NAVY

Scenario File : \\server1\cobra-et\DON0085\DON-0085 6 may 05.CBR

Option Pkg Name: DON-0085

Std Fctrs File : C:\Documents and Settings\cobra-et\Desktop\COBRA 6.10\BRAC2005.SFF

All values in 2005 Constant Dollars

Base Name	Total MilCon*	Milcon Cost Avoidence	Total Net Costs
NAVSTA NEWPORT	1,900,713	0	1,900,713
NAS PENSACOLA	0	0	0
Totals:	1,900,713	0	1,900,713

^{*} All MilCon Costs include Design, Site Preparation, Contingency Planning, and SIOH Costs where applicable.

COBRA MILITARY CONSTRUCTION ASSETS REPORT (COBRA v6.10) - Page 2 Data As Of 5/6/2005 4:10:19 PM, Report Created 5/6/2005 5:35:10 PM

Department : NAVY

Scenario File : \\server1\cobra-et\DON0085\DON-0085 6 may 05.CBR

Option Pkg Name: DON-0085

Std Fctrs File : C:\Documents and Settings\cobra-et\Desktop\COBRA 6.10\BRAC2005.SFF

MilCon for Base: NAVSTA NEWPORT, RI (N32411)

All values in 2005 Constant Dollars (\$K)

FAC	Title	UM	New MilCon	New Cost*	Using Rehab	Rehab Type	Rehab Cost*	Total Cost*
1711	General Purpose Instruction Building	SF	0	0	31,800	Amber	1,803	1,803
1799	Confidence/Obstacle Course	EA	1	49	0	Default	0	49
1799	Confidence/Obstacle Course	EA	1	49	0	Default	0	49
				Total Construction				1,901
				-	Construct	ion Cost Av	oid:	0
				-	Total No	et Milcon C	Cost:	1,901

^{*} All MilCon Costs include Design, Site Preparation, Contingency Planning, and SIOH Costs where applicable.

TOTAL COBRA REALIGNMENT DETAIL REPORT (COBRA v6.10) - Page 1/9 Data As Of 5/6/2005 4:10:19 PM, Report Created 5/6/2005 5:35:10 PM

Department : NAVY

Scenario File : \\server1\cobra-et\DON0085\DON-0085 6 may 05.CBR

Option Pkg Name: DON-0085

ONE-TIME COSTS	2006	2007	2008	2009	2010	2011	Total
(\$K)							
CONSTRUCTION							
MILCON	1,901	0	0	0	0	0	1,901
M&O							
CIV SALARY							
Civ RIF	57	0	0	0	0	0	57
Civ Retire	24	0	0	0	0	0	24
CIV MOVING							
Per Diem	70	0	0	0	0	0	70
POV Miles	3	0	0	0	0	0	3
Home Purch	226	0	0	0	0	0	226
HHG	83	0	0	0	0	0	83
Misc	13	0	0	0	0	0	13
House Hunt	50	0	0	0	0	0	50
PPP	71	0	0	0	0	0	71
RITA	102	0	0	0	0	0	102
FREIGHT							
Packing	17	0	0	0	0	0	17
Freight	150	0	0	0	0	0	150
Vehicles	0	0	0	0	0	0	0
Unemployment OTHER	4	0	0	0	0	0	4
Info Tech	55	0	0	0	0	0	55
Prog Manage	280	0	0	0	0	0	280
Supt Contrac	7	0	0	0	0	0	7
Mothball	40	0	0	0	0	0	40
1-Time Move	0	0	0	0	0	0	0
MIL PERSONNEL	· ·	ŭ	ŭ	· ·	· ·	ŭ	· ·
MIL MOVING							
Per Diem	35	0	0	0	0	0	35
POV Miles	15	0	0	0	0	0	15
HHG	230	0	0	0	0	0	230
Misc	56	0	0	0	0	0	56
OTHER		-	•	-	•	-	
Elim PCS	76	0	0	0	0	0	76
OTHER	, 0	· ·	· ·	Ü	· ·	Ŭ	, 0
HAP / RSE	0	0	0	0	0	0	0
Environmental	0	0	0	0	0	0	0
Misn Contract	0	0	0	0	0	0	0
1-Time Other	0	0	0	0	0	0	0
TOTAL ONE-TIME	3,569	0	0	0	0	0	3,569
TOTAL ONE TIME	3,307	O	J	J	J	O	3,309

TOTAL COBRA REALIGNMENT DETAIL REPORT (COBRA v6.10) - Page 2/9 Data As Of 5/6/2005 4:10:19 PM, Report Created 5/6/2005 5:35:10 PM

Department : NAVY

Scenario File : \\server1\cobra-et\DON0085\DON-0085 6 may 05.CBR

Option Pkg Name: DON-0085

RECURRINGCOSTS	2006	2007	2008	2009	2010	2011	Total	Beyond
(\$K)								
O&M								
Sustainment	1	1	1	1	1	1	4	1
Recap	1	1	1	1	1	1	5	1
BOS	860	860	860	860	860	860	5,162	860
Civ Salary	51	51	51	51	51	51	307	51
TRICARE	332	332	332	332	332	332	1,995	332
MIL PERSONNEL								
Off Salary	0	0	0	0	0	0	0	0
Enl Salary	82	165	165	165	165	165	906	165
House Allow	741	741	741	741	741	741	4,447	741
OTHER								
Mission Activ	0	0	0	0	0	0	0	0
Misc Recur	325	323	341	339	336	334	1,999	334
TOTAL RECUR	2,394	2,474	2,493	2,490	2,488	2,486	14,825	2,486
TOTAL COST	5,963	2,474	2,493	2,490	2,488	2,486	18,394	2,486
ONE-TIME SAVES	2006	2007	2008	2009	2010	2011	Total	
(\$K)								
CONSTRUCTION								
MILCON	0	0	0	0	0	0	0	
M&O								
1-Time Move	0	0	0	0	0	0	0	
MIL PERSONNEL								
Mil Moving	162	0	0	0	0	0	162	
OTHER								
Environmental	0	0	0	0	0	0	0	
1-Time Other	0	0	0	0	0	0	0	
TOTAL ONE-TIME	162	0	0	0	0	0	162	
DEGUDD INGGALIEG	2006	0007	2000	2000	2010	2011	m - + - 1	D
RECURRINGSAVES	2006	2007	2008	2009	2010	2011	Total	Beyond
(\$K)								
FAM HOUSE OPS	0	0	0	0	0	0	0	0
O&M	210	210	210	210	210	210	1 000	210
Sustainment	318	318	318	318	318	318	1,908	318
Recap	182	182	182	182	182	182	1,094	182
BOS	963	963	963	963	963	963	5,779	963
Civ Salary	233	465	465	465	465	465	2,560	465
MIL PERSONNEL								
Off Salary	312	625	625	625	625	625	3,437	625
Enl Salary	247	494	494	494	494	494	2,719	494
House Allow	352	352	352	352	352	352	2,113	352
OTHER								
Procurement	0	0	0	0	0	0	0	0
Mission Activ	0	0	0	0	0	0	0	0
Misc Recur	0	0	0	0	0	0	0	0
TOTAL RECUR	2,608	3,400	3,400	3,400	3,400	3,400	19,609	3,400
TOTAL SAVINGS	2,770	3,400	3,400	3,400	3,400	3,400	19,771	3,400

TOTAL COBRA REALIGNMENT DETAIL REPORT (COBRA v6.10) - Page 3/9 Data As Of 5/6/2005 4:10:19 PM, Report Created 5/6/2005 5:35:10 PM

Department : NAVY

Scenario File : \\server1\cobra-et\DON0085\DON-0085 6 may 05.CBR

Option Pkg Name: DON-0085

ONE-TIME NET	2006	2007	2008	2009	2010	2011	Total	
(\$K)								
CONSTRUCTION								
MILCON	1,901	0	0	0	0	0	1,901	
M&O								
Civ Retir/RIF	81	0	0	0	0	0	81	
Civ Moving	787	0	0	0	0	0	787	
Info Tech	55	0	0	0	0	0	55	
Other	332	0	0	0	0	0	332	
MIL PERSONNEL								
Mil Moving	251	0	0	0	0	0	251	
OTHER								
HAP / RSE	0	0	0	0	0	0	0	
Environmental	0	0	0	0	0	0	0	
Misn Contract	0	0	0	0	0	0	0	
1-Time Other	0	0	0	0	0	0	0	
TOTAL ONE-TIME	3,407	0	0	0	0	0	3,407	
RECURRING NET	2006	2007	2008	2009	2010	2011	Total	Beyond
(\$K)								
FAM HOUSE OPS	0	0	0	0	0	0	0	0
M&O								
Sustainment	-317	-317	-317	-317	-317	-317	-1,904	-317
Recap	-181	-181	-181	-181	-181	-181	-1,089	-181
BOS	-103	-103	-103	-103	-103	-103	-616	-103
Civ Salary	-182	-414	-414	-414	-414	-414	-2,253	-414
TRICARE	332	332	332	332	332	332	1,995	332
MIL PERSONNEL								
Mil Salary	-477	-954	-954	-954	-954	-954	-5,249	-954
House Allow	389	389	389	389	389	389	2,334	389
OTHER								
Procurement	0	0	0	0	0	0	0	0
Mission Activ	0	0	0	0	0	0	0	0
Misc Recur	325	323	341	339	336	334	1,999	334
TOTAL RECUR	-214	-926	-907	-910	-912	-914	-4,784	-914
TOTAL NET COST	3,193	-926	-907	-910	-912	-914	-1,376	-914

COBRA REALIGNMENT DETAIL REPORT (COBRA v6.10) - Page 4/9 Data As Of 5/6/2005 4:10:19 PM, Report Created 5/6/2005 5:35:10 PM

Department : NAVY

1-Time Other

TOTAL ONE-TIME

1,901

Scenario File : \\server1\cobra-et\DON0085\DON-0085 6 may 05.CBR

Option Pkg Name: DON-0085

Std Fctrs File : C:\Documents and Settings\cobra-et\Desktop\COBRA 6.10\BRAC2005.SFF

Base: NAVSTA NEWPORT, RI (N32411) ONE-TIME COSTS Total ----(\$K)-----____ ____ ____ ____ ____ ____ ____ CONSTRUCTION 1,901 MILCON Ω Ω Ω Ω 1,901 M&O CIV SALARY Civ RIFs Civ Retire CIV MOVING Per Diem POV Miles Ω Ω Ω Ω Ω Ω Home Purch HHG Ω Ω Ω Ω Ω Ω Misc House Hunt PPP RITA FREIGHT Packing Freight Vehicles Unemployment OTHER Info Tech Prog Manage Ω Ω Ω Supt Contrac Mothball Ω Ω Ω Ω Ω Ω Ω 1-Time Move MIL PERSONNEL MIL MOVING Per Diem POV Miles HHG Misc OTHER Elim PCS OTHER HAP / RSE Ω Environmental Ω Ω Ω Ω Misn Contract

1,901

COBRA REALIGNMENT DETAIL REPORT (COBRA v6.10) - Page 5/9 Data As Of 5/6/2005 4:10:19 PM, Report Created 5/6/2005 5:35:10 PM

Department : NAVY

Scenario File : \\server1\cobra-et\DON0085\DON-0085 6 may 05.CBR

Option Pkg Name: DON-0085

Base: NAVSTA NEW	PORT, RI (N3:	2411)						
RECURRINGCOSTS	2006	2007	2008	2009	2010	2011	Total	Beyond
(\$K)								
O&M								
Sustainment	1	1	1	1	1	1	4	1
Recap	1	1	1	1	1	1	5	1
BOS	860	860	860	860	860	860	5,162	860
Civ Salary	51	51	51	51	51	51	307	51
TRICARE	332	332	332	332	332	332	1,995	332
MIL PERSONNEL							,	
Off Salary	0	0	0	0	0	0	0	0
Enl Salary	82	165	165	165	165	165	906	165
House Allow	741	741	741	741	741	741	4,447	741
OTHER	,	,	,	,	,	, 11	-,	, 11
Mission Activ	0	0	0	0	0	0	0	0
Misc Recur	249	249	249	249	249	249	1,493	249
TOTAL RECUR	2,318	2,400	2,400	2,400	2,400	2,400	14,319	2,400
TOTAL RECOR	2,510	2,100	2,100	2,100	2,100	2,100	11,317	2,100
TOTAL COSTS	4,218	2,400	2,400	2,400	2,400	2,400	16,220	2,400
ONE-TIME SAVES	2006	2007	2008	2009	2010	2011	Totol	
(\$K)	2006	2007	2006	2009	2010	2011	Total	
CONSTRUCTION								
MILCON	0	0	0	0	0	0	0	
	U	U	U	U	U	U	U	
O&M	0	0	0	0	0	0	0	
1-Time Move	U	U	U	U	U	U	U	
MIL PERSONNEL	0	0				0	0	
Mil Moving	0	0	0	0	0	0	0	
OTHER	•					•	•	
Environmental	0	0	0	0	0	0	0	
1-Time Other	0	0	0	0	0	0	0	
TOTAL ONE-TIME	0	0	0	0	0	0	0	
RECURRINGSAVES	2006	2007	2008	2009	2010	2011	Total	Beyond
(\$K)								
FAM HOUSE OPS	0	0	0	0	0	0	0	0
O&M	ŭ	· ·	· ·	· ·	· ·	ŭ	ŭ	· ·
Sustainment	0	0	0	0	0	0	0	0
Recap	0	0	0	0	0	0	0	0
BOS	0	0	0	0	0	0	0	0
Civ Salary	0	0	0	0	0	0	0	0
MIL PERSONNEL	· ·	ŭ	ŭ	ŭ	ŭ	ŭ	· ·	ŭ
Off Salary	0	0	0	0	0	0	0	0
Enl Salary	0	0	0	0	0	0	0	0
House Allow	0	0	0	0	0	0	0	0
OTHER	U	U	U	U	U	U	U	U
Procurement	0	0	0	0	0	0	0	0
Mission Activ	0	0	0	0	0	0	0	0
	0	0	0	0	0	0	0	0
Misc Recur	0	0	0	0	0	0	0	0
TOTAL RECUR	U	U	U	U	U	U	U	U
TOTAL SAVINGS	0	0	0	0	0	0	0	0

COBRA REALIGNMENT DETAIL REPORT (COBRA v6.10) - Page 6/9 Data As Of 5/6/2005 4:10:19 PM, Report Created 5/6/2005 5:35:10 PM

Department : NAVY

Scenario File : \\server1\cobra-et\DON0085\DON-0085 6 may 05.CBR

Option Pkg Name: DON-0085

Base: NAVSTA NEW	2006	2007	2008	2009	2010	2011	Total	
(\$K)								
CONSTRUCTION								
MILCON	1,901	0	0	0	0	0	1,901	
M&O								
Civ Retir/RIF	0	0	0	0	0	0	0	
Civ Moving	0	0	0	0	0	0	0	
Info Tech	0	0	0	0	0	0	0	
Other	0	0	0	0	0	0	0	
MIL PERSONNEL								
Mil Moving	0	0	0	0	0	0	0	
OTHER								
HAP / RSE	0	0	0	0	0	0	0	
Environmental	0	0	0	0	0	0	0	
Misn Contract	0	0	0	0	0	0	0	
1-Time Other	0	0	0	0	0	0	0	
TOTAL ONE-TIME	1,901	0	0	0	0	0	1,901	
RECURRING NET	2006	2007	2008	2009	2010	2011	Total	Beyond
	2000	2007	2000	2009	2010	2011	10041	DCyOna
(\$K)								
FAM HOUSE OPS		0				 0		 0
FAM HOUSE OPS O&M								
FAM HOUSE OPS		 0 1				0	0	
FAM HOUSE OPS O&M Sustainment Recap	0 1 1	 0 1 1	0 1 1	0 1 1	0 1	0 1 1	 0 4 5	 0 1 1
FAM HOUSE OPS O&M Sustainment Recap BOS	 0 1 1 860	 0 1 1 860	0 1 1 860	0 1 1 860	 0 1 1 860	 0 1 1 860	0 4 5 5,162	0 1 1 860
FAM HOUSE OPS O&M Sustainment Recap BOS Civ Salary	0 1 1 860 51	 0 1 1 860 51	0 1 1 860 51	0 1 1 860 51	0 1 1 860 51	 0 1 1 860 51	 0 4 5 5,162 307	1 1 860 51
FAM HOUSE OPS O&M Sustainment Recap BOS Civ Salary TRICARE	 0 1 1 860	 0 1 1 860	0 1 1 860	0 1 1 860	 0 1 1 860	 0 1 1 860	0 4 5 5,162	0 1 1 860
FAM HOUSE OPS O&M Sustainment Recap BOS Civ Salary TRICARE MIL PERSONNEL	0 1 1 860 51 332	 0 1 1 860 51 332	0 1 1 860 51 332	0 1 1 860 51 332	0 1 1 860 51 332	0 1 1 860 51 332	0 4 5 5,162 307 1,995	0 1 1 860 51 332
FAM HOUSE OPS O&M Sustainment Recap BOS Civ Salary TRICARE MIL PERSONNEL Mil Salary	0 1 1 860 51 332	 0 1 1 860 51 332	0 1 1 860 51 332	0 1 1 860 51 332	 0 1 1 860 51 332	 0 1 1 860 51 332	 0 4 5 5,162 307 1,995	0 1 1 860 51 332
FAM HOUSE OPS O&M Sustainment Recap BOS Civ Salary TRICARE MIL PERSONNEL Mil Salary House Allow	0 1 1 860 51 332	 0 1 1 860 51 332	0 1 1 860 51 332	0 1 1 860 51 332	0 1 1 860 51 332	0 1 1 860 51 332	0 4 5 5,162 307 1,995	0 1 1 860 51 332
FAM HOUSE OPS O&M Sustainment Recap BOS Civ Salary TRICARE MIL PERSONNEL Mil Salary House Allow OTHER	0 1 1 860 51 332 82 741	0 1 1 860 51 332 165 741	0 1 1 860 51 332 165 741	0 1 1 860 51 332 165 741	0 1 1 860 51 332 165 741	 0 1 1 860 51 332 165 741	0 4 5 5,162 307 1,995 906 4,447	0 1 1 860 51 332 165 741
FAM HOUSE OPS O&M Sustainment Recap BOS Civ Salary TRICARE MIL PERSONNEL Mil Salary House Allow OTHER Procurement	0 1 1 860 51 332 82 741	0 1 1 860 51 332 165 741	0 1 1 860 51 332 165 741	0 1 1 860 51 332 165 741	0 1 1 860 51 332 165 741	 0 1 1 860 51 332 165 741	0 4 5 5,162 307 1,995 906 4,447	0 1 1 860 51 332 165 741
FAM HOUSE OPS O&M Sustainment Recap BOS Civ Salary TRICARE MIL PERSONNEL Mil Salary House Allow OTHER Procurement Mission Activ	 0 1 1 860 51 332 82 741 0	0 1 1 860 51 332 165 741 0	0 1 1 860 51 332 165 741	0 1 1 860 51 332 165 741	0 1 1 860 51 332 165 741	 0 1 1 860 51 332 165 741 0	0 4 5 5,162 307 1,995 906 4,447	0 1 1 860 51 332 165 741
FAM HOUSE OPS O&M Sustainment Recap BOS Civ Salary TRICARE MIL PERSONNEL Mil Salary House Allow OTHER Procurement Mission Activ Misc Recur	 0 1 1 860 51 332 82 741 0 0	 0 1 1 860 51 332 165 741 0 0	0 1 1 860 51 332 165 741 0 0	0 1 1 860 51 332 165 741 0 0	1 1 860 51 332 165 741 0 0	 0 1 1 860 51 332 165 741 0 0	0 4 5 5,162 307 1,995 906 4,447 0 0	0 1 1 860 51 332 165 741 0 0
FAM HOUSE OPS O&M Sustainment Recap BOS Civ Salary TRICARE MIL PERSONNEL Mil Salary House Allow OTHER Procurement Mission Activ	 0 1 1 860 51 332 82 741 0	0 1 1 860 51 332 165 741 0	0 1 1 860 51 332 165 741	0 1 1 860 51 332 165 741	0 1 1 860 51 332 165 741	 0 1 1 860 51 332 165 741 0	0 4 5 5,162 307 1,995 906 4,447	0 1 1 860 51 332 165 741

COBRA REALIGNMENT DETAIL REPORT (COBRA v6.10) - Page 7/9 Data As Of 5/6/2005 4:10:19 PM, Report Created 5/6/2005 5:35:10 PM

Department : NAVY

Scenario File : \\server1\cobra-et\DON0085\DON-0085 6 may 05.CBR

Option Pkg Name: DON-0085

Base: NAS PENSACOLA,	. FL (NOO2	204)					
ONE-TIME COSTS	2006	2007	2008	2009	2010	2011	Total
(\$K)							
CONSTRUCTION							
MILCON	0	0	0	0	0	0	0
O&M							
CIV SALARY							
Civ RIFs	57	0	0	0	0	0	57
Civ Retire	24	0	0	0	0	0	24
CIV MOVING							
Per Diem	70	0	0	0	0	0	70
POV Miles	3	0	0	0	0	0	3
Home Purch	226	0	0	0	0	0	226
HHG	83	0	0	0	0	0	83
Misc	13	0	0	0	0	0	13
House Hunt	50	0	0	0	0	0	50
PPP	71	0	0	0	0	0	71
RITA	102	0	0	0	0	0	102
FREIGHT							
Packing	17	0	0	0	0	0	17
Freight	150	0	0	0	0	0	150
Vehicles	0	0	0	0	0	0	0
Unemployment	4	0	0	0	0	0	4
OTHER							
Info Tech	55	0	0	0	0	0	55
Prog Manage	280	0	0	0	0	0	280
Supt Contrac	7	0	0	0	0	0	7
Mothball	40	0	0	0	0	0	40
1-Time Move	0	0	0	0	0	0	0
MIL PERSONNEL							
MIL MOVING							
Per Diem	35	0	0	0	0	0	35
POV Miles	15	0	0	0	0	0	15
ннG	230	0	0	0	0	0	230
Misc	56	0	0	0	0	0	56
OTHER							
Elim PCS	76	0	0	0	0	0	76
OTHER							
HAP / RSE	0	0	0	0	0	0	0
Environmental	0	0	0	0	0	0	0
Misn Contract	0	0	0	0	0	0	0
1-Time Other	0	0	0	0	0	0	0
TOTAL ONE-TIME	1,669	0	0	0	0	0	1,669
	_,	ŭ	ŭ	·	·	ŭ	1,000

COBRA REALIGNMENT DETAIL REPORT (COBRA v6.10) - Page 8/9 Data As Of 5/6/2005 4:10:19 PM, Report Created 5/6/2005 5:35:10 PM

Department : NAVY

Scenario File : \\server1\cobra-et\DON0085\DON-0085 6 may 05.CBR

Option Pkg Name: DON-0085

Base: NAS PENSACOLA	. FL (NOO:	204)						
RECURRINGCOSTS	2006	2007	2008	2009	2010	2011	Total	Beyond
(\$K)								
O&M								
Sustainment	0	0	0	0	0	0	0	0
Recap	0	0	0	0	0	0	0	0
BOS	0	0	0	0	0	0	0	0
Civ Salary	0	0	0	0	0	0	0	0
TRICARE	0	0	0	0	0	0	0	0
MIL PERSONNEL								
Off Salary	0	0	0	0	0	0	0	0
Enl Salary	0	0	0	0	0	0	0	0
House Allow	0	0	0	0	0	0	0	0
OTHER								
Mission Activ	0	0	0	0	0	0	0	0
Misc Recur	76	74	92	90	88	86	506	86
TOTAL RECUR	76	74	92	90	88	86	506	86
TOTAL COSTS	1,745	74	92	90	88	86	2,175	86
							_	
ONE-TIME SAVES	2006	2007	2008	2009	2010	2011	Total	
(\$K)								
CONSTRUCTION				•	•			
MILCON	0	0	0	0	0	0	0	
O&M	_	_	_	_	_		_	
1-Time Move	0	0	0	0	0	0	0	
MIL PERSONNEL		_	_	_	_			
Mil Moving	162	0	0	0	0	0	162	
OTHER								
Environmental	0	0	0	0	0	0	0	
1-Time Other	0	0	0	0	0	0	0	
TOTAL ONE-TIME	162	0	0	0	0	0	162	
RECURRINGSAVES	2006	2007	2008	2009	2010	2011	Total	Beyond
(\$K)								
FAM HOUSE OPS	0	0	0	0	0	0	0	0
O&M	-	-	-	-	•	-	-	-
Sustainment	318	318	318	318	318	318	1,908	318
Recap	182	182	182	182	182	182	1,094	182
BOS	963	963	963	963	963	963	5,779	963
Civ Salary	233	465	465	465	465	465	2,560	465
MIL PERSONNEL							•	
Off Salary	312	625	625	625	625	625	3,437	625
Enl Salary	247	494	494	494	494	494	2,719	494
House Allow	352	352	352	352	352	352	2,113	352
OTHER							•	
Procurement	0	0	0	0	0	0	0	0
Mission Activ	0	0	0	0	0	0	0	0
Misc Recur	0	0	0	0	0	0	0	0
TOTAL RECUR	2,608	3,400	3,400	3,400	3,400	3,400	19,609	3,400
TOTAL SAVINGS	2,770	3,400	3,400	3,400	3,400	3,400	19,771	3,400

COBRA REALIGNMENT DETAIL REPORT (COBRA v6.10) - Page 9/9 Data As Of 5/6/2005 4:10:19 PM, Report Created 5/6/2005 5:35:11 PM

Department : NAVY

Scenario File : \\server1\cobra-et\DON0085\DON-0085 6 may 05.CBR

Option Pkg Name: DON-0085

Base: NAS PENSACOLA ONE-TIME NET	2006	2007	2008	2009	2010	2011	Total	
(\$K)				====				
CONSTRUCTION								
MILCON	0	0	0	0	0	0	0	
O&M								
Civ Retir/RIF	81	0	0	0	0	0	81	
Civ Moving	787	0	0	0	0	0	787	
Info Tech	55	0	0	0	0	0	55	
Other	332	0	0	0	0	0	332	
MIL PERSONNEL								
Mil Moving	251	0	0	0	0	0	251	
OTHER								
HAP / RSE	0	0	0	0	0	0	0	
Environmental	0	0	0	0	0	0	0	
Misn Contract	0	0	0	0	0	0	0	
1-Time Other	0	0	0	0	0	0	0	
TOTAL ONE-TIME	1,507	0	0	0	0	0	1,507	
RECURRING NET	2006	2007	2008	2009	2010	2011	Total	Beyond
(\$K)								
FAM HOUSE OPS O&M	0	0	0	0	0	0	0	0
Sustainment	-318	-318	-318	-318	-318	-318	-1,908	-318
	-310	-316 -182	-316 -182	-316 -182	-316 -182	-316 -182	-1,908	-182
Recap BOS	-162 -963	-162 -963	-162 -963	-162 -963	-162 -963	-162 -963	-1,094 -5,779	-162 -963
Civ Salary	-233	-465	-465	-465	-465	-465	-2,560	-465
TRICARE	0	-403	-403	0	-403	- 403	0	0
MIL PERSONNEL	O	O	O	O	O	O	O	O
Mil Salary	-560	-1,119	-1,119	-1,119	-1,119	-1,119	-6,156	-1,119
House Allow	-352	-352	-352	-352	-352	-352	-2,113	-352
OTHER	332	332	332	332	332	332	2,113	332
	0	0	0	0	0	0	0	0
	0							-
Procurement	0	0	0	0	0	0	0	0
	-			0 90	0 88	0 86	0 506	0 86
Procurement Mission Activ	0	0	0	-	~			-

COBRA TOTAL PERSONNEL SUMMARY REPORT (COBRA v6.10) Data As Of 5/6/2005 4:10:19 PM, Report Created 5/6/2005 5:35:10 PM

Department : NAVY
Scenario File : \\serverl\cobra-et\DON0085\DON-0085 6 may 05.CBR

Option Pkg Name: DON-0085

Std Fctrs File	: C:\Documer	ıts and Se	ttings\co	bbra-et\De	esktop/COI	5KA 6.10\	BRAC2005.	
TOTAL SCENARIO I	Enl	POPULATION (FY 2005): Enlisted			5	Civilians		
1,364		3,764			779		9,950	
TOTAL PROGRAMMEI		ON (NON-B				RIO: 2011	Total	
Officers	6	0	-1	0	0	0	5	
Enlisted	-20	0	0	-7	0	0		
Students	119	38	8	23	0	0		
Civilians	4	0	0	0	0	0	4	
TOTAL	109	38	7	16	0	0	170	
TOTAL SCENARIO I	Enl	FY 2005, isted		BRAC Act:	3	Civ	ilians	
1,369		3,737			967		9,954	
,	REALTGNMENT			6,9			9,954	
1,369 TOTAL PERSONNEL	2006	S, ENTIRE	SCENARIO 2008	6,9 0): 2009	2010		Total	
,	2006	S, ENTIRE	SCENARIO 2008	6,9 0): 2009 	967		·	
TOTAL PERSONNEL	2006	S, ENTIRE 2007 0	SCENARIO 2008	6,9 0): 2009 	2010 0	0 0	Total 28 28	
TOTAL PERSONNEL Officers	2006 28	2007 2007 0 0	SCENARIO 2008 0	6,9 2009 0	2010 0	0 0	Total 	
TOTAL PERSONNEL Officers Enlisted	2006 28 28	CS, ENTIRE 2007 0 0 0	SCENARIO 2008 0 0	6,9 0): 2009 0 0	2010 0 0	0 0 0 0	Total 28 28 207 14	
TOTAL PERSONNEL Officers Enlisted Students	2006 28 28 207	2S, ENTIRE 2007 0 0 0	SCENARIO 2008 0 0	6,9 2009 0 0	2010 0 0	0 0 0 0	Total 28 28 207	
TOTAL PERSONNEL Officers Enlisted Students Civilians	2006 28 28 207 14 277	2007 0 0 0 0 0	SCENARIO 2008 0 0 0 0	6,9 2009 0 0 0	2010 0 0 0	0 0 0 0	Total 28 28 207 14	
TOTAL PERSONNEL Officers Enlisted Students Civilians TOTAL	2006 28 28 207 14 277 POSITION CHA 2006	CS, ENTIRE 2007 0 0 0 0 0 0 0 0 0 0 0 0 0 0 0 0	SCENARIO 2008 0 0 0 0 0 0 0 0 0 0 0 0 0 0 0 0	6,9 2009 0 0 0 0 0	2010 0 0 0 0	0 0 0 0 0 0	Total 28 28 207 14 277	
TOTAL PERSONNEL Officers Enlisted Students Civilians TOTAL	2006 28 28 207 14 277 POSITION CHA 2006	CS, ENTIRE 2007 0 0 0 0 0 0 0 0 0 .NGES, ENT	SCENARIO 2008 0 0 0 0 0 0 0 0 0 0 0 0 0 0 0 0	6,9 2009 0 0 0 0 0 0 ARIO: 2009	2010 0 0 0 0	0 0 0 0 0 0	Total 28 28 207 14 277	
TOTAL PERSONNEL Officers Enlisted Students Civilians TOTAL TOTAL SCENARIO I	2006 28 28 207 14 277 POSITION CHA 2006	CS, ENTIRE 2007 0 0 0 0 0 0 .NGES, ENT 2007 0	SCENARIO 2008 0 0 0 0 0 0 0 0 0 0 0 0 0 0 0 0	6,9 2009 0 0 0 0 0 0 ARIO: 2009	2010 0 0 0 0	0 0 0 0 0 0	Total 28 28 207 14 277 Total5	
TOTAL PERSONNEL Officers Enlisted Students Civilians TOTAL TOTAL SCENARIO I	2006 28 28 207 14 277 POSITION CHA 2006 	CS, ENTIRE 2007 0 0 0 0 0 0 .NGES, ENT 2007 0 0	SCENARIO 2008 0 0 0 0 0 0 0 0 0 0 0 0 0 0 0 0	6,9 2009 0 0 0 0 0 0 ARIO: 2009 0	2010 0 0 0 0 0	0 0 0 0 0 0	Total 28 28 207 14 277 Total5 -4	

TOTAL	SCENARIO	POPULATION	(After	BRAC	Action)	:
-------	----------	------------	--------	------	---------	---

Officers	Enlisted	Students	Civilians
1,364	3,733	6,967	9,947

COBRA PERSONNEL SUMMARY REPORT (COBRA v6.10) - Page 2 Data As Of 5/6/2005 4:10:19 PM, Report Created 5/6/2005 5:35:10 PM

Department : NAVY

Scenario File : \\server1\cobra-et\DON0085\DON-0085 6 may 05.CBR

Option Pkg Name: DON-0085

Std Fctrs File : C:\Documents and Settings\cobra-et\Desktop\COBRA 6.10\BRAC2005.SFF

PERSONNEL SUMMARY FOR: NAVSTA NEWPORT, RI (N32411)

PERSONNEL SUMMAI	RY FOR: NAV	STA NEWPO	DRT, RI (N	132411)			
BASE POPULATION	(FY 2005):						
	Enl	isted		Students			ilians
478		798		2,1			3,821
PROGRAMMED INSTA	ALLATION (NO	N-BRAC) (CHANGES FO	R: NAVST	A NEWPORT	. RI (N3	2411)
	2006	2007		2009	2010	2011	Total
Officers	7	0	-1	0	0	0	6
Enlisted	-20	0	0	-7	0	0	-27
Students	119	38	8	23	0	0	
Civilians	4	0	0	0	0	0	4
TOTAL	110			16		0	
BASE POPULATION Officers	Enl:	RAC Action		NAVSTA NE		Civ) ilians
484		771		2,3			3,825
DEDCOMMET DEATT	CATALEIATE C.						
PERSONNEL REALIC		יב (אזר) די	241				
From Base: NAS	2006		2008	2000	2010	2011	m-+-1
	2006	2007	2008	2009	2010	2011	Total
Officers		0	0	0	0	0	
	28 28						28 28
Enlisted		0	0	0	0	0	28
Students	207	0	0	0	0	0	207
Civilians	14	0	0	0	0	0	14
TOTAL	277	0	0	0	0	0	277
TOTAL PERSONNEL	REALIGNMENTS	G (Into 1	NAVSTA NEW	PORT, RI	(N32411))	:	
	2006	2007	2008			2011	Total
Officers	28	0	0	0	0	0	28
Enlisted	28	0	0	0	0	0	28
		0	0				207
Students	207			0	0	0	
Civilians	14	0	0	0	0	0	14
TOTAL	277	0	0	0	0	0	277
SCENARIO POSITIO	ON CHANGES FO	OR: NAVS	STA NEWPOR	T, RI (N3	2411)		
	2006	2007			2010	2011	Total
Officers	0	0	0	0	0	0	0
Enlisted	2	0	0	0	0	0	2
Civilians	0	0	0	0	0	0	0
TOTAL	2	0	0	0	0	0	2
TOTAL	2	O	O	Ü	O	O	2
BASE POPULATION Officers	Enl	isted	FOR: NAV	Students		Civ	ilians
512		801		2,5			3,839
PERSONNEL SUMMAI	RY FOR: NAS	PENSACOI	LA, FL (NO	00204)			
BASE POPULATION	(EV 2005):						
Officers		isted		Students		Civ	ilians
886		2,966		4,6	33		6,129
PROGRAMMED INSTA	2006	2007	2008	2009	2010	2011	Total
- 6 6 1							
Officers	-1	0	0	0	0	0	-1
Enlisted	0	0	0	0	0	0	0
Students	0	0	0	0	0	0	0
Civilians	0	0	0	0	0	0	0
TOTAL	-1	0	0	0	0	0	-1

COBRA PERSONNEL SUMMARY REPORT (COBRA v6.10) - Page 3 Data As Of 5/6/2005 4:10:19 PM, Report Created 5/6/2005 5:35:10 PM

Department : NAVY

Scenario File : \\server1\cobra-et\DON0085\DON-0085 6 may 05.CBR

Option Pkg Name: DON-0085

BASE POPULATION Officers	•	RAC Action	n) FOR:	NAS PENSA Students		. ,	ilians
885		2,966		4,6	533		6,129
PERSONNEL REALIG	NMENTS:						
To Base: NAVSTA	NEWPORT, RI	(N32411)				
	2006	2007	2008	2009	2010	2011	Total
Officers	 28	0					28
Enlisted	28	0	0	0	0	0	28
Students	207	0	0	0	0	0	207
Civilians	14	0	0	0	0	0	14
TOTAL	277	0	0	0	0	0	277
TOTAL PERSONNEL I	REALT COMENTS	S (Out of	NAS DENS	SACOLA FI	. (N00204)):	
TOTAL TERBONNEL I	2006	2007	2008	2009	2010	2011	Total
Officers	28	0	0	0	0	0	28
Enlisted	28	0	0	0	0	0	28
Students	207	0	0	0	0	0	207
Civilians	14	0	0	0	0	0	14
TOTAL	277	0	0	0	0	0	277
SCENARIO POSITION	N CHANGES FO	R: NAS	PENSACOLA	A, FL (NO	0204)		
	2006	2007	2008	2009	2010	2011	Total
Officers	 -5	0	0	0	0	0	
Enlisted	-6	0	0	0	0	0	-6
Civilians	-7	0	0	0	0	0	-7
TOTAL	-18	0	0	0	0	0	-18
BASE POPULATION Officers	•	Action)	FOR: NAS	PENSACOI Students			ilians
852		2,932		4,4			6,108

COBRA PERSONNEL/SF/SUSTAINMENT/RECAP/BOS DELTAS REPORT (COBRA v6.10) Data As Of 5/6/2005 4:10:19 PM, Report Created 5/6/2005 5:35:10 PM

Department : NAVY

Scenario File : \\server1\cobra-et\DON0085\DON-0085 6 may 05.CBR

Option Pkg Name: DON-0085

	,	J., (1111 I	Personnel		,
Base		Finish*	Change		
NAVSTA NEWPORT NAS PENSACOLA	7,414 14,613	7,693 14,318	279 -295	4% -2%	
TOTAL		22,011			
Base	Start	Finish	are Footage Change		
NAVSTA NEWPORT NAS PENSACOLA		12,047,596	-90,077	-1%	305
TOTAL	20,159,557	20,069,480	-90,077		
Base	Start*	Finish*	ons Support (: Change	%Change	Chg/Per
NAVSTA NEWPORT NAS PENSACOLA	50,246,155 76,696,547		-963,114	-1%	3,265
TOTAL		126,839,999			
			nment (2005\$)		
Base	Start	Finish		%Change	
NAVSTA NEWPORT NAS PENSACOLA	27,653,193 42,842,852	42,524,903	638 -317,948	0% -1%	2 1,078
TOTAL		70,178,734	-317,311		
		Recapita	alization (200	5\$)	
Base	Start	Finish	Change	%Change	Chg/Per
NAVSTA NEWPORT NAS PENSACOLA	16,383,987 24,564,584	24,382,284	783 -182,300	-1%	
TOTAL		40,767,054			11,345
Base	Start		Recap + BOS (2) Change		Chg/Per
NAVSTA NEWPORT NAS PENSACOLA	94,283,335 144,103,984	142,640,620	-1,463,363	-1%	3,089 4,960
TOTAL	238,387,318	237,785,787	-601,531		37,596
Base	Start		cement Value Change		Chg/Per
NAVSTA NEWPORT NAS PENSACOLA		1,867,863,834 2,779,580,375		-1%	70,448
TOTAL	4,668,137,159	4,647,444,209	-20,692,950	0%1	,293,309

COBRA PERSONNEL/SF/SUSTAINMENT/RECAP/BOS DELTAS REPORT (COBRA v6.10) - Page 2 Data As Of 5/6/2005 4:10:19 PM, Report Created 5/6/2005 5:35:10 PM

Department : NAVY

Scenario File : \\server1\cobra-et\DON0085\DON-0085 6 may 05.CBR

Option Pkg Name: DON-0085

Std Fctrs File : C:\Documents and Settings\cobra-et\Desktop\COBRA 6.10\BRAC2005.SFF

* "Start" and "Finish" values for Personnel and BOS both include the Programmed Installation Population (non-BRAC) Changes, so that only changes attributable to the BRAC action are reflected in the "Change" columns of this report.

TOTAL COBRA PERSONNEL IMPACT REPORT (COBRA v6.10) - Page 1/3 Data As Of 5/6/2005 4:10:19 PM, Report Created 5/6/2005 5:35:10 PM

Department : NAVY

Scenario File : \\server1\cobra-et\DON0085\DON-0085 6 may 05.CBR

Option Pkg Name: DON-0085

	Rate	2006	2007	2008	2009	2010	2011	Total
CIVILIAN POSITIONS REALIGNIN	G OUT	14	0	0	0	0	0	14
	8.10%		0	0	0	0	0	1
Regular Retirement*		_	0	0	0	0	0	0
3	9.16%		0	0	0	0	0	1
Civs Not Moving (RIFs)*			0	0	0	0	0	1
Civilians Moving (the rema			0	0	0	0	0	11
Civilian Positions Availab		3	0	0	0	0	0	3
CIVILIAN POSITIONS ELIMINATE	D	7	0	0	0	0	0	7
Early Retirement	8.10%	1	0	0	0	0	0	1
Regular Retirement	1.67%	0	0	0	0	0	0	0
Civilian Turnover	9.16%	1	0	0	0	0	0	1
Civs Not Moving (RIFs)*	6.00%		0	0	0	0	0	0
Priority Placement#		3	0	0	0	0	0	3
Civilians Available to Mov	e	2	0	0	0	0	0	2
Civilians Moving		2	0	0	0	0	0	2
Civilian RIFs (the remaind	er)	0	0	0	0	0	0	0
CIVILIAN POSITIONS REALIGNIN	G IN	14	0	0	0	0	0	14
Civilians Moving		13	0	0	0	0	0	13
New Civilians Hired		1	0	0	0	0	0	1
Other Civilian Additions		0	0	0	0	0	0	0
TOTAL CIVILIAN EARLY RETIREM	ENTS	2	0	0	0	0	0	2
TOTAL CIVILIAN RIFS		1	0	0	0	0	0	1
TOTAL CIVILIAN PRIORITY PLAC	EMENTS#	3	0	0	0	0	0	3
TOTAL CIVILIAN NEW HIRES		1	0	0	0	0	0	1

^{*} Early Retirements, Regular Retirements, Civilian Turnover, and Civilians Not Willing to Move are not applicable for moves under fifty miles.

[#] Not all Priority Placements involve a Permanent Change of Station. The rate of PPP placements involving a PCS is 50.70%

COBRA PERSONNEL IMPACT REPORT (COBRA v6.10) - Page 2/3 Data As Of 5/6/2005 4:10:19 PM, Report Created 5/6/2005 5:35:10 PM

Department : NAVY

Scenario File : \\server1\cobra-et\DON0085\DON-0085 6 may 05.CBR

Option Pkg Name: DON-0085

Base: NAVSTA NEWPORT, RI (N32411)Rate			2007	2008	2009	2010	2011	Total
CIVILIAN POSITIONS REALIGNIN	IG OUT	0	0	0	0	0	0	0
Early Retirement*	8.10%	0	0	0	0	0	0	0
Regular Retirement*	1.67%	0	0	0	0	0	0	0
Civilian Turnover*	9.16%	0	0	0	0	0	0	0
Civs Not Moving (RIFs)*	6.00%	0	0	0	0	0	0	0
Civilians Moving (the rema	inder)	0	0	0	0	0	0	0
Civilian Positions Availab	ole	0	0	0	0	0	0	0
CIVILIAN POSITIONS ELIMINATED		0	0	0	0	0	0	0
Early Retirement	8.10%	0	0	0	0	0	0	0
Regular Retirement	1.67%	0	0	0	0	0	0	0
Civilian Turnover	9.16%	0	0	0	0	0	0	0
Civs Not Moving (RIFs)*	6.00%	0	0	0	0	0	0	0
Priority Placement#		0	0	0	0	0	0	0
Civilians Available to Mov	re .	0	0	0	0	0	0	0
Civilians Moving		0	0	0	0	0	0	0
Civilian RIFs (the remaind	ler)	0	0	0	0	0	0	0
CIVILIAN POSITIONS REALIGNIN	IG IN	14	0	0	0	0	0	14
Civilians Moving		13	0	0	0	0	0	13
New Civilians Hired		1	0	0	0	0	0	1
Other Civilian Additions		0	0	0	0	0	0	0
TOTAL CIVILIAN EARLY RETIRMS	INTS	0	0	0	0	0	0	0
TOTAL CIVILIAN RIFS		0	0	0	0	0	0	0
TOTAL CIVILIAN PRIORITY PLAC	EMENTS#	0	0	0	0	0	0	0
TOTAL CIVILIAN NEW HIRES		1	0	0	0	0	0	1

^{*} Early Retirements, Regular Retirements, Civilian Turnover, and Civilians Not Willing to Move are not applicable for moves under fifty miles.

[#] Not all Priority Placements involve a Permanent Change of Station. The rate of PPP placements involving a PCS is 50.70%

COBRA PERSONNEL IMPACT REPORT (COBRA v6.10) - Page 3/3 Data As Of 5/6/2005 4:10:19 PM, Report Created 5/6/2005 5:35:10 PM

Department : NAVY

Scenario File : \\server1\cobra-et\DON0085\DON-0085 6 may 05.CBR

Option Pkg Name: DON-0085

Base: NAS PENSACOLA, FL (NOC)204)Rate	2006	2007	2008	2009	2010	2011	Total
CIVILIAN POSITIONS REALIGNIN	IG OUT	14	0	0	0	0	0	14
	8.10%		0	0	0	0	0	1
Regular Retirement*			0	0	0	0	0	0
Civilian Turnover*	9.16%	1	0	0	0	0	0	1
Civs Not Moving (RIFs)*	6.00%	1	0	0	0	0	0	1
Civilians Moving (the rema		11	0	0	0	0	0	11
Civilian Positions Availab		3	0	0	0	0	0	3
CIVILIAN POSITIONS ELIMINATED		7	0	0	0	0	0	7
Early Retirement	8.10%	1	0	0	0	0	0	1
Regular Retirement	1.67%	0	0	0	0	0	0	0
Civilian Turnover	9.16%	1	0	0	0	0	0	1
Civs Not Moving (RIFs)*	6.00%	0	0	0	0	0	0	0
Priority Placement#	39.97%	3	0	0	0	0	0	3
Civilians Available to Mov	re	2	0	0	0	0	0	2
Civilians Moving		2	0	0	0	0	0	2
Civilian RIFs (the remaind	ler)	0	0	0	0	0	0	0
CIVILIAN POSITIONS REALIGNIN	IG IN	0	0	0	0	0	0	0
Civilians Moving		0	0	0	0	0	0	0
New Civilians Hired		0	0	0	0	0	0	0
Other Civilian Additions		0	0	0	0	0	0	0
TOTAL CIVILIAN EARLY RETIRMS	INTS	2	0	0	0	0	0	2
TOTAL CIVILIAN RIFS		1	0	0	0	0	0	1
TOTAL CIVILIAN PRIORITY PLAC	CEMENTS#	3	0	0	0	0	0	3
TOTAL CIVILIAN NEW HIRES		0	0	0	0	0	0	0

^{*} Early Retirements, Regular Retirements, Civilian Turnover, and Civilians Not Willing to Move are not applicable for moves under fifty miles.

[#] Not all Priority Placements involve a Permanent Change of Station. The rate of PPP placements involving a PCS is 50.70%

COBRA PERSONNEL YEARLY PERCENTAGES REPORT (COBRA v6.10) Data As Of 5/6/2005 4:10:19 PM, Report Created 5/6/2005 5:35:10 PM

Department : NAVY

Scenario File : \\server1\cobra-et\DON0085\DON-0085 6 may 05.CBR

Option Pkg Name: DON-0085

Std Fctrs File : C:\Documents and Settings\cobra-et\Desktop\COBRA 6.10\BRAC2005.SFF

Base: NAVSTA NEWPORT, RI (N32411)

	Pers Moved	In/Added	MilCon	Pers Moved	Out/Eliminated	ShutDn
Year	Total	Percent	TimePhase	Total	Percent	TimePhase
2006	279	100.00%	100.00%	0	0.00%	16.67%
2007	0	0.00%	0.00%	0	0.00%	16.67%
2008	0	0.00%	0.00%	0	0.00%	16.67%
2009	0	0.00%	0.00%	0	0.00%	16.67%
2010	0	0.00%	0.00%	0	0.00%	16.67%
2011	0	0.00%	0.00%	0	0.00%	16.67%
TOTALS	279	100.00%	100.00%	0	0.00%	100.00%

Base: NAS PENSACOLA, FL (N00204)

	Pers Moved	In/Added	MilCon	Pers Moved	Out/Eliminated	ShutDn
Year	Total	Percent	TimePhase	Total	Percent	TimePhase
2006	0	0.00%	33.33%	295	100.00%	100.00%
2007	0	0.00%	16.67%	0	0.00%	0.00%
2008	0	0.00%	16.67%	0	0.00%	0.00%
2009	0	0.00%	16.67%	0	0.00%	0.00%
2010	0	0.00%	16.67%	0	0.00%	0.00%
2011	0	0.00%	0.00%	0	0.00%	0.00%
TOTALS	0	0.00%	100.00%	295	100.00%	100.00%

COBRA NET PRESENT VALUES REPORT (COBRA v6.10) Data As Of 5/6/2005 4:10:19 PM, Report Created 5/6/2005 5:35:10 PM

Department : NAVY

Scenario File : \\server1\cobra-et\DON0085\DON-0085 6 may 05.CBR

Option Pkg Name: DON-0085

Year	Cost(\$)	Adjusted Cost(\$)	NPV(\$)
2006	3,193,383	3,149,593	3,149,593
2007	-925,856	-888,288	2,261,304
2008	-907,456	-846,921	1,414,383
2009	-909,756	-825,941	588,442
2010	-912,356	-805,741	-217,299
2011	-914,356	-785,513	-1,002,812
2012	-914,356	-764,118	-1,766,929
2013	-914,356	-743,305	-2,510,234
2014	-914,356	-723,059	-3,233,294
2015	-914,356	-703,365	-3,936,659
2016	-914,356	-684,207	-4,620,866
2017	-914,356	-665,571	-5,286,438
2018	-914,356	-647,443	-5,933,881
2019	-914,356	-629,808	-6,563,689
2020	-914,356	-612,654	-7,176,343
2021	-914,356	-595,967	-7,772,310
2022	-914,356	-579,734	-8,352,044
2023	-914,356	-563,944	-8,915,988
2024	-914,356	-548,584	-9,464,572
2025	-914,356	-533,642	-9,998,214

COBRA SUSTAINMENT/RECAP/BOS/HOUSING CHANGE REPORT (COBRA v6.10) Data As Of 5/6/2005 4:10:19 PM, Report Created 5/6/2005 5:35:10 PM

Department : NAVY

Scenario File : \\server1\cobra-et\DON0085\DON-0085 6 may 05.CBR

Option Pkg Name: DON-0085

Net Change(\$K)	2006	2007	2008	2009	2010	2011	Total	Beyond
Sustain Change	-317	-317	-317	-317	-317	-317		-317
Recap Change	-181	-181	-181	-181	-181	-181	-1,089	-181
BOS Change	-103	-103	-103	-103	-103	-103	-616	-103
Housing Change	0	0	0	0	0	0	0	0
TOTAL CHANGES	-601	-601	-601	-601	-601	-601	-3,609	-601
NAVSTA NEWPORT, R	I (N32411)							
Net Change(\$K)	2006	2007	2008	2009	2010	2011	Total	Beyond
Sustain Change	1	1	1	1	1	1	4	1
Recap Change	1	1	1	1	1	1	5	1
BOS Change	860	860	860	860	860	860	5,162	860
Housing Change	0	0	0	0	0	0	0	0
TOTAL CHANGES	862	862	862	862	862	862	5,171	862
NAS PENSACOLA, FL	(N00204)							
Net Change(\$K)	2006	2007	2008	2009	2010	2011	Total	Beyond
Sustain Change	-318	-318	-318	-318	-318	-318	-1,908	-318
Recap Change	-182	-182	-182	-182	-182	-182	-1,094	-182
BOS Change	-963	-963	-963	-963	-963	-963	-5,779	-963
Housing Change	0	0	0	0	0	0	0	0
TOTAL CHANGES	-1,463	-1,463	-1,463	-1,463	-1,463	-1,463	-8,780	-1,463

COBRA ECONOMIC IMPACT REPORT (COBRA v6.10)

Data As Of 5/6/2005 4:10:19 PM, Report Created 5/6/2005 5:35:10 PM

Department : NAVY

Scenario File : \\server1\cobra-et\DON0085\DON-0085 6 may 05.CBR

Option Pkg Name: DON-0085

NAVSTA NEWPORT, R	,	2007	2008	2009	2010	2011	Total
Jobs Gained-Mil	58	0	0	0	0	0	58
Jobs Lost-Mil	0	0	0	0	0	0	0
NET CHANGE-Mil	58	0	0	0	0	0	58
Jobs Gained-Civ	14	0	0	0	0	0	14
Jobs Lost-Civ	0	0	0	0	0	0	0
NET CHANGE-Civ	14	0	0	0	0	0	14
Jobs Gained-Stu	207	0	0	0	0	0	207
Jobs Lost-Stu	0	0	0	0	0	0	0
NET CHANGE-Stu	207	0	0	0	0	0	207
NAS PENSACOLA, FL	(370,000,41)						
NAD TENDACOLA, TE	(NUU2U4) 2006	2007	2008	2009	2010	2011	Total
		2007	2008	2009	2010	2011	Total
Jobs Gained-Mil		2007	2008	2009 0	2010	2011	Total
, 	2006						
Jobs Gained-Mil	2006					0	
Jobs Gained-Mil Jobs Lost-Mil	2006 0 67			0 0		0	0 67
Jobs Gained-Mil Jobs Lost-Mil NET CHANGE-Mil	2006 0 67 -67			0 0		0 0 0	0 67 -67
Jobs Gained-Mil Jobs Lost-Mil NET CHANGE-Mil Jobs Gained-Civ	2006 0 67 -67			0 0		0 0 0	 0 67 -67
Jobs Gained-Mil Jobs Lost-Mil NET CHANGE-Mil Jobs Gained-Civ Jobs Lost-Civ	2006 0 67 -67 0 21	0 0 0 0 0 0	0 0 0 0 0	0 0		0 0 0 0	0 67 -67 0 21
Jobs Gained-Mil Jobs Lost-Mil NET CHANGE-Mil Jobs Gained-Civ Jobs Lost-Civ NET CHANGE-Civ	2006 0 67 -67 0 21 -21	0 0 0 0 0 0	0 0 0 0 0	0 0		0 0 0 0	0 67 -67 0 21 -21

COBRA INPUT DATA REPORT (COBRA v6.10)

Data As Of 5/6/2005 4:10:19 PM, Report Created 5/6/2005 5:35:10 PM

Department : NAVY

Scenario File : \\server1\cobra-et\DON0085\DON-0085 6 may 05.CBR

Option Pkg Name: DON-0085

Std Fctrs File : C:\Documents and Settings\cobra-et\Desktop\COBRA 6.10\BRAC2005.SFF

INPUT SCREEN ONE - GENERAL SCENARIO INFORMATION

Model Year One : FY 2006

Model does Time-Phasing of Construction/Shutdown: Yes

Base Name, ST (Code) Strategy:
----NAVSTA NEWPORT, RI (N32411) Realignment
NAS PENSACOLA, FL (N00204) Realignment

INPUT SCREEN TWO - DISTANCE TABLE

(Only shows distances where personnel or equipment are moving)

Point A:	Point B:	Distance:
NAVSTA NEWPORT, RI (N32411) NAS PENSACOLA, FL (N00204)	1,380 mi

INPUT SCREEN THREE - MOVEMENT TABLE

Transfers from NAS PENSACOLA, FL (N00204) to NAVSTA NEWPORT, RI (N32411)

	2006	2007	2008	2009	2010	2011
Officer Positions:	28	0	0	0	0	0
Enlisted Positions:	28	0	0	0	0	0
Civilian Positions:	14	0	0	0	0	0
Student Positions:	207	0	0	0	0	0
NonVeh Missn Eqpt(tons):	50	0	0	0	0	0
Suppt Eqpt (tons):	50	0	0	0	0	0
Military Light Vehicles:	0	0	0	0	0	0
Heavy/Special Vehicles:	0	0	0	0	0	0

INPUT SCREEN FOUR - STATIC BASE INFORMATION

Name: NAVSTA NEWPORT, RI (N32411)

Total Officer Employees:	478	Base Service (Navy
Total Enlisted Employees:	798	Total Sustainme			33,975
Total Student Employees:	2,146	Sustain Payrol		,	6,322
Total Civilian Employees:	3,821	BOS Non-Payrol:	l (\$K/	Year):	49,719
Accomp Mil not Receiving BAH:	0.0%	BOS Payroll (\$1	K/Year):	47,406
Officer Housing Units Avail:	0	Family Housing	(\$K/Y	ear):	0
Enlisted Housing Units Avail:	0	Installation PI	RV(\$K)	: 1	L,867,774
Starting Facilities(KSF):	8,022	Svc/Agcy Recap	Rate	(Years):	114
Officer BAH (\$/Month):	1,952	Homeowner Assis	stance	Program:	No
Enlisted BAH (\$/Month):	1,420				
Civ Locality Pay Factor:	1.170	TRICARE I1	n-Pat	Out-Pat	
Area Cost Factor:	1.04	Ac	dmits	Visits	Prescrip
Per Diem Rate (\$/Day):	158	CostFactor 4,0	59.00	118.00	10.17
Freight Cost (\$/Ton/Mile):	0.39	Actv MTF	430	71,552	60,547
Vehicle Cost (\$/Lift/Mile):	4.84	Actv Purch	601	15,768	
Latitude: 41	1.511040	Retiree	130	28,109	55,943
Longitude: -71	1.247310	Retiree65+	100	16,837	94,478

COBRA INPUT DATA REPORT (COBRA v6.10) - Page 2 Data As Of 5/6/2005 4:10:19 PM, Report Created 5/6/2005 5:35:10 PM

Department : NAVY

Scenario File : \\server1\cobra-et\DON0085\DON-0085 6 may 05.CBR

Option Pkg Name: DON-0085

Std Fctrs File : C:\Documents and Settings\cobra-et\Desktop\COBRA 6.10\BRAC2005.SFF

INPUT SCREEN FOUR - STATIC BASE INFORMATION

Name: NAS PENSACOLA, FL (N00204)

Total Officer Employees:	886	Base Service (for BOS	/Sust): Navy
Total Enlisted Employees:	2,966	Total Sustainment(\$K/	Year): 43,273
Total Student Employees:	4,633	Sustain Payroll (\$K/Y	ear): 430
Total Civilian Employees:	6,129	BOS Non-Payroll (\$K/Y	ear): 76,700
Accomp Mil not Receiving B	AH: 19.6%	BOS Payroll (\$K/Year)	: 62,054
Officer Housing Units Avail	1: 29	Family Housing (\$K/Ye	ar): 9,736
Enlisted Housing Units Ava:	il: 101	Installation PRV(\$K):	2,800,363
Starting Facilities(KSF):	12,138	Svc/Agcy Recap Rate (Years): 114
Officer BAH (\$/Month):	946	Homeowner Assistance	Program: No
Enlisted BAH (\$/Month):	758		
Civ Locality Pay Factor:	1.109	TRICARE In-Pat	Out-Pat
Area Cost Factor:	0.87	Admits	Visits Prescrip
Per Diem Rate (\$/Day):	120	CostFactor 4,765.00	99.00 32.38
Freight Cost (\$/Ton/Mile):	0.29	Actv MTF 1,945	126,360 141,617
Vehicle Cost (\$/Lift/Mile)	: 4.84	Actv Purch 104	7,378
Latitude:	30.351100	Retiree 850	76,030 292,442
Longitude:	-87.274900	Retiree65+ 652	33,910 344,578

INPUT SCREEN FIVE - DYNAMIC BASE INFORMATION

Name: NAVST	A NEWPORT,	RI	(N32411)	
-------------	------------	----	----------	--

	2006	2007	2008	2009	2010	2011
1-Time Unique Cost (\$K):	0	0	0	0	0	0
1-Time Unique Save (\$K):	0	0	0	0	0	0
1-Time Moving Cost (\$K):	0	0	0	0	0	0
1-Time Moving Save (\$K):	0	0	0	0	0	0
Env Non-MilCon Reqd(\$K):	0	0	0	0	0	0
Activ Mission Cost (\$K):	0	0	0	0	0	0
Activ Mission Save (\$K):	0	0	0	0	0	0
Misn Contract Start(\$K):	0	0	0	0	0	0
Misn Contract Term (\$K):	0	0	0	0	0	0
Supt Contract Term (\$K):	0	0	0	0	0	0
Misc Recurring Cost(\$K):	249	249	249	249	249	249
Misc Recurring Save(\$K):	0	0	0	0	0	0
One-Time IT Costs (\$K):	0	0	0	0	0	0
Construction Schedule(%):	0%	0%	0%	0%	0%	0%
Shutdown Schedule (%):	0%	0%	0%	0%	0%	0%
Misn Milcon Avoidnc(\$K):	0	0	0	0	0	0
Procurement Avoidnc(\$K):	0	0	0	0	0	0
MTF Closure Action:	None Fac	ShDn(KS	F):	0 F	'H ShDn:	0.000%

COBRA INPUT DATA REPORT (COBRA v6.10) - Page 3 Data As Of 5/6/2005 4:10:19 PM, Report Created 5/6/2005 5:35:10 PM

: NAVY Department

Scenario File : \\server1\cobra-et\DON0085\DON-0085 6 may 05.CBR

Option Pkg Name: DON-0085

Std Fctrs File : C:\Documents and Settings\cobra-et\Desktop\COBRA 6.10\BRAC2005.SFF

INPUT SCREEN FIVE - DYNAMIC BASE INFORMATION

Name: NAS PENSACOLA, FL (NO	2006	2007	2008	2009	2010	2011
1-Time Unique Cost (\$K):	0	0	0	0	0	0
1-Time Unique Save (\$K):	0	0	0	0	0	0
1-Time Moving Cost (\$K):	0	0	0	0	0	0
1-Time Moving Save (\$K):	0	0	0	0	0	0
Env Non-MilCon Reqd(\$K):	0	0	0	0	0	0
Activ Mission Cost (\$K):	0	0	0	0	0	0
Activ Mission Save (\$K):	0	0	0	0	0	0
Misn Contract Start(\$K):	0	0	0	0	0	0
Misn Contract Term (\$K):	0	0	0	0	0	0
Supt Contract Term (\$K):	7	0	0	0	0	0
Misc Recurring Cost(\$K):	76	74	92	90	88	86
Misc Recurring Save(\$K):	0	0	0	0	0	0 0
One-Time IT Costs (\$K): Construction Schedule(%):	0 0%	0 0%	0%	0 0%	0%	0%
Shutdown Schedule (%):	0%	0%	0%	0%	0%	0%
Misn Milcon Avoidnc(\$K):	0	0	0	0	0	0
Procurement Avoidnc(\$K):	0	0	0	0	0	0
MTF Closure Action:		c ShDn(KS			TH ShDn:	0.000%
Name: NAVSTA NEWPORT, RI (1						
	2006	2007	2008	2009	2010	2011
Off Scenario Change:	0					
Enl Scenario Change:	0 2	0 0	0 0	0 0	0 0	0 0
Enl Scenario Change: Civ Scenario Change:	0 2	0 0 0	 0 0 0	0 0 0	0 0 0	0 0 0
Enl Scenario Change: Civ Scenario Change: Off Prog nonBRAC Change:	0 2 0 7	0 0 0 0	0 0 0 0 -1	0 0 0 0	0 0 0 0	0 0 0 0
Enl Scenario Change: Civ Scenario Change: Off Prog nonBRAC Change: Enl Prog nonBRAC Change:	0 2 0 7 -20	0 0 0 0 0	0 0 0 0 -1 0	0 0 0 0 0 -7	0 0 0 0 0	0 0 0 0
Enl Scenario Change: Civ Scenario Change: Off Prog nonBRAC Change: Enl Prog nonBRAC Change: Civ Prog nonBRAC Change:	0 2 0 7 -20 4	0 0 0 0 0	0 0 0 0 -1 0	0 0 0 0 0 -7	0 0 0 0 0	0 0 0 0 0
Enl Scenario Change: Civ Scenario Change: Off Prog nonBRAC Change: Enl Prog nonBRAC Change: Civ Prog nonBRAC Change: Stu Prog nonBRAC Change:	0 2 0 7 -20 4	0 0 0 0 0 0 0	0 0 0 0 -1 0 0 8	0 0 0 0 0 -7 0 23	0 0 0 0 0 0	0 0 0 0 0 0
Enl Scenario Change: Civ Scenario Change: Off Prog nonBRAC Change: Enl Prog nonBRAC Change: Civ Prog nonBRAC Change:	0 2 0 7 -20 4	0 0 0 0 0	0 0 0 0 -1 0	0 0 0 0 0 -7	0 0 0 0 0	0 0 0 0 0
Enl Scenario Change: Civ Scenario Change: Off Prog nonBRAC Change: Enl Prog nonBRAC Change: Civ Prog nonBRAC Change: Stu Prog nonBRAC Change:	0 2 0 7 7 -20 4 119 0%	0 0 0 0 0 0 0 0 38 0%	0 0 0 0 -1 0 0 8 0%	 0 0 0 0 -7 0 23 0%	 0 0 0 0 0 0 0 0 0 0 %	0 0 0 0 0 0 0 0 0 0 0 0 0 0 0
Enl Scenario Change: Civ Scenario Change: Off Prog nonBRAC Change: Enl Prog nonBRAC Change: Civ Prog nonBRAC Change: Stu Prog nonBRAC Change: Prog FH Privatization: Name: NAS PENSACOLA, FL (NO	0 2 0 7 -20 4 119 0%	0 0 0 0 0 0 0 0 38	0 0 0 0 -1 0 0 8 0%	 0 0 0 0 0 -7 0 23 0%	0 0 0 0 0 0 0 0	0 0 0 0 0 0 0 0 0 0 0 0 0 0 0
Enl Scenario Change: Civ Scenario Change: Off Prog nonBRAC Change: Enl Prog nonBRAC Change: Civ Prog nonBRAC Change: Stu Prog nonBRAC Change: Prog FH Privatization: Name: NAS PENSACOLA, FL (NC	0 2 0 7 7 -20 4 119 0% 00204) 2006	0 0 0 0 0 0 0 38 0%	0 0 0 0 -1 0 0 8 0%	0 0 0 0 0 -7 0 23 0%	0 0 0 0 0 0 0 0 0 0 0 8	0 0 0 0 0 0 0 0 0 0 0 0 0 0 0
Enl Scenario Change: Civ Scenario Change: Off Prog nonBRAC Change: Enl Prog nonBRAC Change: Civ Prog nonBRAC Change: Stu Prog nonBRAC Change: Prog FH Privatization: Name: NAS PENSACOLA, FL (NO	0 2 0 7 7 -20 4 119 0% 00204) 20065	0 0 0 0 0 0 0 38 0%	0 0 0 0 -1 0 0 8 0%	 0 0 0 0 -7 0 23 0%	0 0 0 0 0 0 0 0 0 0 0 8	0 0 0 0 0 0 0 0 0 0 0 0 0 0 0
Enl Scenario Change: Civ Scenario Change: Off Prog nonBRAC Change: Enl Prog nonBRAC Change: Civ Prog nonBRAC Change: Stu Prog nonBRAC Change: Prog FH Privatization: Name: NAS PENSACOLA, FL (NO	0 2 0 7 -20 4 119 0%	 0 0 0 0 0 0 0 38 0%	0 0 0 0 -1 0 0 8 0%	0 0 0 0 -7 0 23 0%	0 0 0 0 0 0 0 0 0 0 0 8	0 0 0 0 0 0 0 0 0 0 0 0 0 0 0 0
Enl Scenario Change: Civ Scenario Change: Off Prog nonBRAC Change: Enl Prog nonBRAC Change: Civ Prog nonBRAC Change: Stu Prog nonBRAC Change: Prog FH Privatization: Name: NAS PENSACOLA, FL (NO Off Scenario Change: Enl Scenario Change: Civ Scenario Change:	0 2 0 7 -20 4 119 0% 00204) 20065 -6 -7	0 0 0 0 0 0 0 38 0%	0 0 0 0 -1 0 0 8 0%	0 0 0 0 -7 0 23 0%	0 0 0 0 0 0 0 0 0 0 0 8	0 0 0 0 0 0 0 0 0 0 0 0 0 0 0 0
Enl Scenario Change: Civ Scenario Change: Off Prog nonBRAC Change: Enl Prog nonBRAC Change: Civ Prog nonBRAC Change: Stu Prog nonBRAC Change: Prog FH Privatization: Name: NAS PENSACOLA, FL (NO Off Scenario Change: Enl Scenario Change: Civ Scenario Change: Off Prog nonBRAC Change:	0 2 0 7 -20 4 119 0% 00204) 20065 -6 -7 -1	 0 0 0 0 0 0 38 0%	0 0 0 0 -1 0 0 8 0%	 0 0 0 0 -7 0 23 0%	 0 0 0 0 0 0 0 0 0 0 0 0 0 0 0	0 0 0 0 0 0 0 0 0 0 0 0 0 0 0 0
Enl Scenario Change: Civ Scenario Change: Off Prog nonBRAC Change: Enl Prog nonBRAC Change: Civ Prog nonBRAC Change: Stu Prog nonBRAC Change: Prog FH Privatization: Name: NAS PENSACOLA, FL (NO Off Scenario Change: Enl Scenario Change: Civ Scenario Change: Off Prog nonBRAC Change: Enl Prog nonBRAC Change:	0 2 0 7 7 -20 4 119 0% 00204) 2006 5 -6 -7 -1 0	 0 0 0 0 0 0 38 0%	 0 0 0 -1 0 0 8 0%	 0 0 0 0 -7 0 23 0%	 0 0 0 0 0 0 0 0 0 0 0 0 0 0 0 0 0	0 0 0 0 0 0 0 0 0 0 0 0 0 0 0 0 0 0 0
Enl Scenario Change: Civ Scenario Change: Off Prog nonBRAC Change: Enl Prog nonBRAC Change: Civ Prog nonBRAC Change: Stu Prog nonBRAC Change: Prog FH Privatization: Name: NAS PENSACOLA, FL (NO Off Scenario Change: Enl Scenario Change: Civ Scenario Change: Civ Scenario Change: Civ Prog nonBRAC Change: Enl Prog nonBRAC Change: Civ Prog nonBRAC Change:	0 2 0 7 7 -20 4 119 0% 00204) 20065 -6 -7 -1 0 0	 0 0 0 0 0 0 38 0%	 0 0 0 -1 0 0 8 0%	 0 0 0 0 -7 0 23 0%	 0 0 0 0 0 0 0 0 0 0 0 0 0 0 0 0 0	 0 0 0 0 0 0 0 0 0 0 0 0 0 0 0 0 0

COBRA INPUT DATA REPORT (COBRA v6.10) - Page 4 Data As Of 5/6/2005 4:10:19 PM, Report Created 5/6/2005 5:35:10 PM

Department : NAVY

Scenario File : \\server1\cobra-et\DON0085\DON-0085 6 may 05.CBR

Option Pkg Name: DON-0085

Std Fctrs File : C:\Documents and Settings\cobra-et\Desktop\COBRA 6.10\BRAC2005.SFF

INPUT SCREEN SEVEN - BASE MILITARY CONSTRUCTION INFORMATION

Name: NAVSTA NEWPORT, RI (N32411)

FAC	UM	New MilCon	Rehab M	ilCon	TotCost(\$K)	FPG Con CF	FPG Sust CF
1711	SF	0	31,800	Amber	0	154.99	3.65
1799	EΑ	1	0	Default	0	38,577.79	405.07
1799	EΑ	1	0	Default	0	38,577.79	405.07

STANDARD FACTORS SCREEN ONE - PERSONNEL

SF File Descrip:

<u>-</u>			
Perc Officers Accompanied:	72.00%	Priority Placement Program: 39.97	왕
Perc Enlisted Accompanied:	55.00%	PPP Actions Involving PCS: 50.70	왕
Officer Salary(\$/Year): 124,	971.93	Civilian PCS Costs (\$): 35,496.00	
<pre>Enlisted Salary(\$/Year): 82,</pre>	399.09	Home Sale Reimburse Rate: 10.00	왕
Civilian Salary(\$/Year): 59,	959.18	Max Home Sale Reimburs(\$): 50,000.00	
Avg Unemploy Cost(\$/Week):	272.90	Home Purch Reimburse Rate: 5.00	%
Unemployment Eligibility(Weeks)	: 16	Max Home Purch Reimburs(\$): 25,000.00	
Civilians Not Willing To Move:	6.00%	Civilian Homeowning Rate: 68.40	왕
Civilian Turnover Rate:	9.16%	HAP Home Value Reimburse Rate: 13.46	왕
Civilian Early Retire Rate:	8.10%	HAP Homeowner Receiving Rate: 18.44	왕
Civilian Regular Retire Rate:	1.67%	RSE Home Value Reimburse Rate: 0.00	왕
Civilian RIF Pay Factor:	86.32%	RSE Homeowner Receiving Rate: 0.00	용
Civ Early Retire Pay Factor:	18.03%		

STANDARD FACTORS SCREEN TWO - FACILITIES

	Ar	my Nav	y Air Force	Marines
Service Sustainment Rate	87.	00% 93.0	92.00%	97.00%
Unit Cost Adjustment (BOS)	10332.	00 8879.0	3032.00	3904.00
Program Management Factor:	10.00	MilCon Site	Prep Cost (\$/SF):	0.74
Mothball (Close) (\$/SF):	0.18	MilCon Conti	ngency Plan Rate:	5.00%
Mothball (Deac/Realn) (\$/SF):	0.45	MilCon Desig	n Rate (Medical):	13.00%
Rehab vs. MilCon (Default):	47.00%	MilCon Desig	n Rate (Other):	9.00%
Rehab vs. MilCon (Red):	64.00%	MilCon SIOH	Rate:	6.00%
Rehab vs. MilCon (Amber):	29.00%	Discount Rat	e for NPV/Payback	2.80%

STANDARD FACTORS SCREEN THREE - TRANSPORTATION

Material/Assigned Mil (Lb):	710	Storage-In-Transit (\$/Pers): 373.76
HHG Per Off Accomp (Lb):	15,290.00	POV Reimburse(\$/Mile): 0.20
HHG Per Enl Accomp (Lb):	9,204.00	Air Transport (\$/Pass Mile): 0.20
HHG Per Off Unaccomp (Lb):	13,712.00	IT Connect (\$/Person): 200.00
HHG Per Enl Unaccomp (Lb):	6,960.00	Misc Exp(\$/Direct Employee): 1,000.00
HHG Per Civilian (Lb):	18,000.00	Avg Mil Tour Length (Months): 30.02
Total HHG Cost (\$/100Lb):	8.78	One-Time Off PCS Cost(\$): 10,477.58
Equip Pack & Crate(\$/Ton):	180.67	One-Time Enl PCS Cost(\$): 3.998.52

COBRA INPUT DATA REPORT (COBRA v6.10) - Page 5 Data As Of 5/6/2005 4:10:19 PM, Report Created 5/6/2005 5:35:10 PM

Department : NAVY

Scenario File : \\server1\cobra-et\DON0085\DON-0085 6 may 05.CBR

Option Pkg Name: DON-0085

Std Fctrs File : C:\Documents and Settings\cobra-et\Desktop\COBRA 6.10\BRAC2005.SFF

FOOTNOTES FOR SCREEN THREE

Civilian personnel moved (14) includes 3 OTC Pensacola personnel and 11 BOS personnel. Added 11 BOS civilian personnel moves from NAS Pensacola to NAVSTA Newport based on Navy BOS Calculator output.

FOOTNOTES FOR SCREEN SIX

Added 2 enlisted medical personnel for NAVSTA Newport based on Medical JCSG Support Model.

7 Civilian personnel eliminated at NAS Pensacola (4 OTC Pensacola personnel and 3 BOS personnel). Deleted of 3 BOS civilian personnel at NAS Pensacola based on NAVY BOS Calculator.

Economic Impact Report

This report depicts the economic impact of the following Scenarios:

DON-0085: Move OTC to Newport

The data in this report is rolled up by Region of Influence

ECONOMIC IMPACT DATA

Scenario: All Selected (see title page)

Economic Region of Influence(ROI): Pensacola-Ferry Pass-Brent, FL Metropolitan Statistical Area

Base: All Bases Action: All Actions

Overall Economic Impact of Proposed BRAC-05 Action:

 ROI Population (2002):
 423,727

 ROI Employment (2002):
 210,512

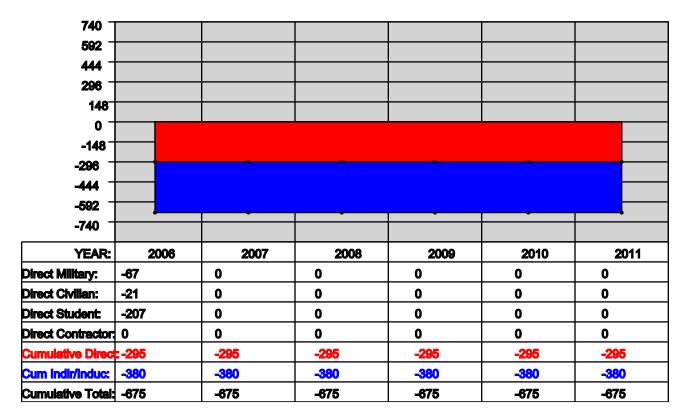
 Authorized Manpower (2005):
 14,614

 Authorized Manpower(2005) / ROI Employment(2002):
 6.94%

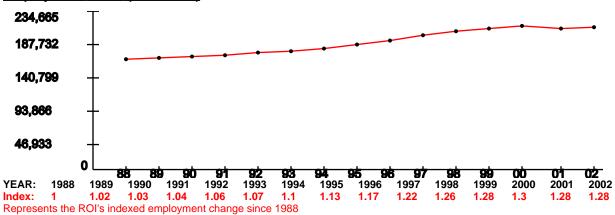
 Total Estimated Job Change:
 -675

 Total Estimated Job Change / ROI Employment(2002):
 -0.32%

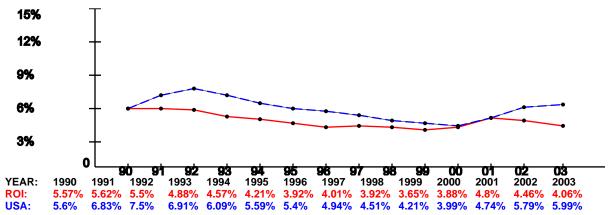
Cumulative Job Change (Gain/Loss) Over Time:



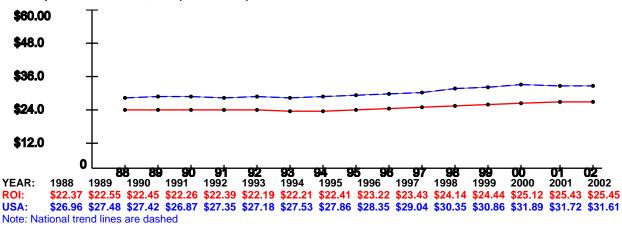
Employment Trend (1988-2002)



Unemployment Percentage Trend (1990-2003)



Per Capita Income x \$1,000 (1988-2002)



Deliberative Document - For Discussion Purposes Only - Do Not Release Under FOIA Page 3

ECONOMIC IMPACT DATA

Scenario: All Selected (see title page)

Economic Region of Influence(ROI): Providence-New Bedford-Fall River, RI-MA Metropolitan Statistical Area

Base: All Bases Action: All Actions

Overall Economic Impact of Proposed BRAC-05 Action:

 ROI Population (2002):
 1,612,048

 ROI Employment (2002):
 864,734

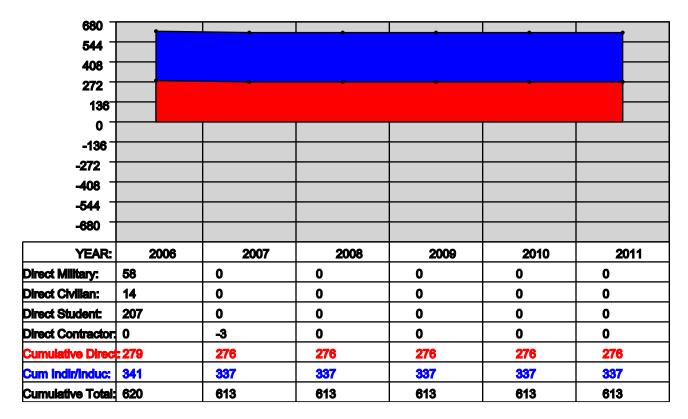
 Authorized Manpower (2005):
 24,266

 Authorized Manpower(2005) / ROI Employment(2002):
 2.81%

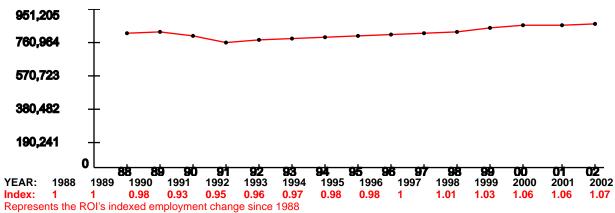
 Total Estimated Job Change:
 613

 Total Estimated Job Change / ROI Employment(2002):
 0.07%

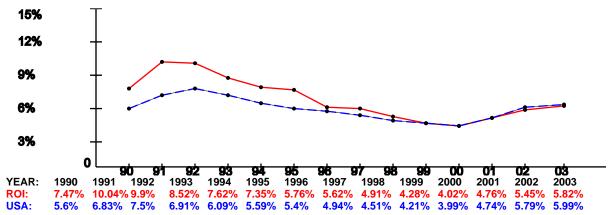
Cumulative Job Change (Gain/Loss) Over Time:



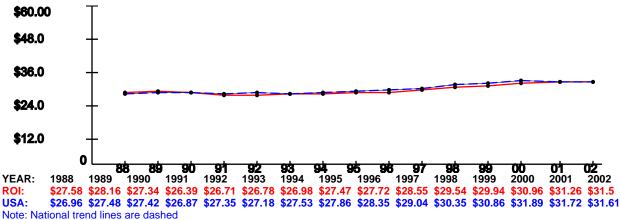
Employment Trend (1988-2002)



Unemployment Percentage Trend (1990-2003)



Per Capita Income x \$1,000 (1988-2002)



Deliberative Document - For Discussion Purposes Only - Do Not Release Under FOIA Page 5

This document may contain information protected from disclosure by public law, regulations or orders.

NAS_PENSACOLA_FL, FL

Demographics

The following tables provide a short description of the area near the installation/activity. NAS_PENSACOLA_FL is 58 miles from Mobile, AL, the nearest city with a population of 100,000 or more. The nearest metropolitan statistical area (MSA) is

MSA	Population
Pensacola, FL MSA	412,153

The following entities comprise the military housing area (MHA):

County/City	Population
Escambia	294410
Santa Rosa	117743
Total	412,153

Child Care

This attribute captures the number of nationally accredited child-care centers within the local community: 13

Cost of Living

Cost of Living provides a relative measure of cost of living in the local community. General Schedule (GS) Locality pay provides a relative scale to compare local salaries with government salaries and Basic Allowance for Housing (BAH) is an indicator of the local rental market. In-state tuition is an indicator of the support provided by the state for active duty family members to participate in higher-level education opportunities. For median household income and house value, the basis of the data (either MSA or number of counties in the MHA or the county of the installation) is indicated.

Median Household Income	(US Avg \$41,994)	\$36,975	Basis:
Median House Value	(US Avg \$119,600)	\$91,500	MSA
GS Locality Pay	("Rest of US" 10.9%)	10.9%	
O-3 with Dependents BAH Rate		\$ 946	
In-state Tuition for Family Member		Yes	
In-state Tuition Continues if Member PCSs Out of State		Yes	

Education

This attribute defines the population in local school districts and identifies capacity. The pupil/teacher ratio, graduation rate, and composite SAT I/ACT scores provide a relative quality indicator of education. This attribute also attempts to give communities credit for the potential intellectual capital they provide.

NOTE: "MFR"--means a Memorandum For Record is on file at the installation/activity/agency to document problems in obtaining the required information. Reasons for not being able to obtain information may be that the school district refused to provide the information or the school district does not use or track the information. For

This document may contain information protected from disclosure by public law, regulations or orders. each entry, the number of school districts for which data are available of the total number of school districts reported, and the number of MFRs is indicated.

		Basis
School District(s) Capacity	48,362	1 of 1 district
Students Enrolled	43,273	1 of 1 district
Average Pupil/Teacher Ratio	26.0:1	1 of 1 district
High School Students Enrolled	11,372	1 of 1 district
Average High School Graduation Rate (US Avg 67.3%)	79.0%	1 of 1 district
Average Composite SAT I Score (US Avg 1026)	1029	1 of 1 district
Average ACT Score (US Avg 20.8)	21	1 of 1 district
Available Graduate/PhD Programs	2	
Available Colleges and/or Universities	3	
Available Vocational and/or Technical Schools	2	

Employment

Unemployment and job growth rates provide an indicator of job availability in the local community. National rates from the Bureau of Labor Statistics are also provided. For each entry, the basis of the data (either MSA or number of counties in the MHA or the county of the installation) is indicated.

The unemployment rates for the last five years:

	1999	2000	2001	2002	2003
Local Data	3.6%	3.9%	4.8%	4.5%	4.1%
National	4.2%	4.0%	4.7%	5.8%	6.0%
Basis:	MSA	MSA	MSA	MSA	MSA

The annual job growth rate for the last five-years:

	1999	2000	2001	2002	2003
Local Data	1.5%	5%	-1.2%	3%	1.8%
National	1.5%	2.4%	.03%	31%	.86%
Basis:	MSA	MSA	MSA	MSA	MSA

Housing

This attribute provides an indication of availability of housing, both sales and rental, in the local community. Note: According to the 2000 Census, Vacant Sale and Vacant Rental Units do not equal total Vacant Housing Units. Vacant housing units may also include units that are vacant but not on the market for sale or rent. For each entry, the basis of the data (either MSA or number of counties in the MHA or the county of the installation) is indicated.

Total Vacant Housing Units	18,924	- ·
Vacant Sale Units	2,935	Basis: MSA
Vacant Rental Units	6,654	1415/1

This document may contain information protected from disclosure by public law, regulations or orders.

Medical Providers

This attribute provides an indicator of availability of medical care for military and DoD civilians in the local community. The table reflects the raw number of physicians/beds and ratio of physicians/beds to population. The basis of the data (either MSA or number of counties in the MHA or the county of the installation) is indicated.

	# Physicians	# Beds	Population	
Local Community	901	1,634	412,153	Basis:
Ratio	1:457	1:252		MSA
National Ratio (2003)	1:421.2	1:373.7		

Safety/Crime

The local community's Uniform Crime Reports (UCR) Index for 2002 per 100,000 people and the national UCR based on information from the Federal Bureau of Investigation (FBI) for 2002 is provided. The basis of the data (either MSA or state) is indicated.

Local UCR	4,230.9	Basis: MSA
National UCR	4,118.8	

Transportation

Distance to an airport shows convenience and availability of airline transportation. Public transportation shows potential for members and DoD civilians to use it to commute to/from work under normal circumstances and for leisure.

Distance from NAS_PENSACOLA_FL to nearest commercial airport: 13.5 miles Is NAS_PENSACOLA_FL served by regularly scheduled public transportation? Yes

Utilities

This attribute identifies a local community's water and sewer systems' ability to receive 1,000 additional people.

Does the local community's water system have the ability to meet an expanded need of an additional 1,000 people moving in the local community? Yes

Does the local community's sewer system have the ability to meet an expanded need of an additional 1,000 people moving in the local community? Yes

This document may contain information protected from disclosure by public law, regulations or orders.

NAVSTA_NEWPORT_RI, RI

Demographics

The following tables provide a short description of the area near the installation/activity. NAVSTA_NEWPORT_RI is 32 miles from Providence, RI, the nearest city with a population of 100,000 or more. The nearest metropolitan statistical area (MSA) is

MSA	Population
Providence-Fall River-Warwick, RI-MA	1,188,613

The following entities comprise the military housing area (MHA):

County/City	Population
Bristol	534678
Bristol	50648
Newport	85433
Total	670,759

Child Care

This attribute captures the number of nationally accredited child-care centers within the local community: 3

Cost of Living

Cost of Living provides a relative measure of cost of living in the local community. General Schedule (GS) Locality pay provides a relative scale to compare local salaries with government salaries and Basic Allowance for Housing (BAH) is an indicator of the local rental market. In-state tuition is an indicator of the support provided by the state for active duty family members to participate in higher-level education opportunities. For median household income and house value, the basis of the data (either MSA or number of counties in the MHA or the county of the installation) is indicated.

Median Household Income	(US Avg \$41,994)	\$44,928	Basis:
Median House Value	(US Avg \$119,600)	\$154,081	3 of 3 counties
GS Locality Pay	("Rest of US" 10.9%)	17.0%	
O-3 with Dependents BAH Rate		\$1,952	
In-state Tuition for Family Member		Yes	
In-state Tuition Continues if Member PCSs Out of State		No	

Education

This attribute defines the population in local school districts and identifies capacity. The pupil/teacher ratio, graduation rate, and composite SAT I/ACT scores provide a relative quality indicator of education. This attribute also attempts to give communities credit for the potential intellectual capital they provide.

NOTE: "MFR"--means a Memorandum For Record is on file at the installation/activity/agency to document problems in obtaining the required information. Reasons for not being able to obtain information may be that the

This document may contain information protected from disclosure by public law, regulations or orders. school district refused to provide the information or the school district does not use or track the information. For each entry, the number of school districts for which data are available of the total number of school districts reported, and the number of MFRs is indicated.

		Basis
School District(s) Capacity	105,485	27 of 27
	00.00	districts
Students Enrolled	99,263	27 of 27
		districts
Average Pupil/Teacher Ratio	16.8:1	27 of 27
		districts
High School Students Enrolled	29,721	21 of 27
6	- 9.	districts
Average High School Graduation Rate (US Avg 67.3%)	89.4%	21 of 27
(0011/6/00)	03.1,0	districts
Average Composite SAT I Score (US Avg 1026)	1013	21 of 27
(0511/81020)	1015	districts
Average ACT Score (US Avg 20.8)		0 of 27
(0511,520.0)		districts, 6
		MFRs
Available Graduate/PhD Programs	5	
Available Colleges and/or Universities	6	
Available Vocational and/or Technical Schools	3	

Employment

Unemployment and job growth rates provide an indicator of job availability in the local community. National rates from the Bureau of Labor Statistics are also provided. For each entry, the basis of the data (either MSA or number of counties in the MHA or the county of the installation) is indicated.

The unemployment rates for the last five years:

	1999	2000	2001	2002	2003
Local Data	4.4%	3.8%	4.6%	5.8%	6.5%
National	4.2%	4.0%	4.7%	5.8%	6.0%
Basis:	3 of 3 counties				

The annual job growth rate for the last five-years:

	1999	2000	2001	2002	2003
Local Data	1.5%	-71.0%	245.8%	.8%	.6%
National	1.5%	2.4%	.03%	31%	.86%
Basis:	3 of 3 counties				

Housing

This attribute provides an indication of availability of housing, both sales and rental, in the local community. Note: According to the 2000 Census, Vacant Sale and Vacant Rental Units do not equal total Vacant Housing Units. Vacant housing units may also include units that are vacant but not on the market for sale or rent. For each entry, the basis of the data (either MSA or number of counties in the MHA or the county of the installation) is indicated.

Total Vacant Housing Units	16,688	Basis:
----------------------------	--------	--------

This document may contain information protected from disclosure by public law, regulations or orders.

Vacant Sale Units	1,851	3 of 3 counties
Vacant Rental Units	5,693	

Medical Providers

This attribute provides an indicator of availability of medical care for military and DoD civilians in the local community. The table reflects the raw number of physicians/beds and ratio of physicians/beds to population. The basis of the data (either MSA or number of counties in the MHA or the county of the installation) is indicated.

	# Physicians	# Beds	Population	
Local Community	1,057	1,312	1,154,789	Basis:
Ratio	1:1,093	1:880		3 of 3 counties
National Ratio (2003)	1:421.2	1:373.7		

Safety/Crime

The local community's Uniform Crime Reports (UCR) Index for 2002 per 100,000 people and the national UCR based on information from the Federal Bureau of Investigation (FBI) for 2002 is provided. The basis of the data (either MSA or state) is indicated.

Local UCR	3,589.1	Basis: state
National UCR	4,118.8	

Transportation

Distance to an airport shows convenience and availability of airline transportation. Public transportation shows potential for members and DoD civilians to use it to commute to/from work under normal circumstances and for leisure.

Distance from NAVSTA_NEWPORT_RI to nearest commercial airport: 27.0 miles Is NAVSTA_NEWPORT_RI served by regularly scheduled public transportation? Yes

Utilities

This attribute identifies a local community's water and sewer systems' ability to receive 1,000 additional people.

Does the local community's water system have the ability to meet an expanded need of an additional 1,000 people moving in the local community? Yes

Does the local community's sewer system have the ability to meet an expanded need of an additional 1,000 people moving in the local community? Yes

Summary of Scenario Environmental Impacts

DON scenario DON-0085/0038

Action 1: Consolidate USN Officer Accession Training from OTC Pensacola, FL to OTC Newport, RI

General Environmental Impacts

Environmental Resource Area	Naval Air Station Pensacola, FL (Realigned Installation)	Naval Station Newport, RI (Gaining Installation)
Air Quality	No impact.	No impact.
Cultural/Archeological/Tri bal Resources	No impact.	Historic Sites identified but no impact.
Dredging	No impact.	No impact.
Land Use Constraints/Sensitive Resource Areas	No impact.	No impact. New MILCON is all rehab of existing structures.
Marine Mammals/Marine Resources/ Marine Sanctuaries	No impact.	No impact.
Noise	No impact.	No impact.
Threatened& Endangered Species/Critical Habitat	No impact.	No impact.
Waste Management	No impact.	Solid Waste will increase but infrastructure can support.
Water Resources	No impact.	No impact.
Wetlands	No impact.	No impact.

1/4/2005

Impacts of Costs

Selection Criterion 8	Naval Air Station	Naval Station Newport,
Environmental	Pensacola, FL	RI
Points	(Realigned Installation)	(Gaining Installation)
Environmental	DERA Costs \$56.1 M thru FY 03	DERA Costs \$77.1 M thru
Restoration	with \$59.2 M CTC	FY 03 with \$41 M CTC
Waste Management	None	None
Environmental	None	None
Compliance		

1/4/2005