RECOMMENDATION FOR CLOSURE NAVY AND MARINE CORPS RESERVE CENTERS

Recommendation:

Close Navy Marine Corps Reserve Center Encino, CA and relocate the Marine Corps units to Marine Corps Reserve Center Pasadena, CA.

Close Navy Marine Corps Reserve Center Moundsville, WV and relocate the Marine Corps units to Navy Marine Corps Reserve Center Pittsburgh, PA.

Close Navy Marine Corps Reserve Center Reading, PA and relocate the Navy and Marine Corps units to Navy Marine Corps Reserve Centers Lehigh Valley, PA.

Close Navy Marine Corps Reserve Center Los Angeles, CA and relocate the Navy and Marine Corps units to Armed Forces Reserve Center Bell, CA.

Close Navy Marine Corps Reserve Center Akron, OH and Navy Reserve Center Cleveland, OH and relocate the Navy and Marine Corps units to Armed Forces Reserve Center Akron, OH.

Close Navy Marine Corps Reserve Center Madison, WI, Navy Reserve Center Lacrosse, WI and Navy Reserve Center Dubuque, IA and relocate the Navy and Marine Corps units to Armed Forces Reserve Center Madison, WI.

Close Navy Marine Corps Reserve Center Baton Rouge, LA and relocate the Marine Corps units to Armed Forces Reserve Center Baton Rouge, LA.

Close Navy Marine Corps Reserve Center Tulsa, Ok and relocate the Navy and Marine Corps units to Armed Forces Reserve Center Broken Arrow, OK.

Close Navy Marine Corps Reserve Center Mobile, AL and relocate the Marine Corps units to Armed Forces Reserve Center Mobile, AL.

Close Inspector-Instructor West Trenton, NJ and relocate Marine Corps reserve units and support staff to Navy Reserve Center Ft. Dix, NJ.

Close Inspector-Instructor Rome, GA, and relocate Marine Corps reserve units and support staff to Navy Marine Corps Reserve Center Atlanta, GA.

Justification: This recommendation will reduce excess capacity through the consolidation of 12 Navy Reserve Centers and Navy Marine Corps Reserve Centers with other reserve centers in the effected areas or into Armed Forces

Reserve Centers. Nine of 12 of the reserve center closures are joint actions with the Department of the Army that support relocation into Armed Forces Reserve Centers. This recommendation will also relocate two Inspector-Instructor activities to existing reserve facilities aboard active duty bases. Sufficient capacity for drilling reserves is maintained throughout the United States, and all states will continue to have at least one Navy/Navy Marine Corps Reserve Center. This recommendation reduces excess capacity in the Department of the Navy reserve center functional area, but existing capacity in support of the Department of the Navy Reserve component continues to be in excess of force structure requirements. This recommendation is part of the closure of 37 Department of the Navy reserve centers, which includes 35 Navy centers (Navy Reserve Centers, Navy Reserve Facilities and Navy Marine Corps Reserve Centers) and two Marine Corps centers (Inspector-Instructor activities). The closure of 35 Navy centers will result in a capacity reduction of 12.7 percent of total current square footage. The closure of two Marine Corps centers will result in a capacity reduction of 5.5 percent of total current square footage.

Payback: The total estimated one time cost to the Department of Defense to implement the closure of Navy Marine Corps Reserve Center Encino, CA is \$0.1 million. The net of all costs and savings during the implementation period is a savings of \$4.56 million. Annual recurring savings to the Department after implementation are \$0.83 million with an immediate payback. The net present value of the costs and savings to the Department over 20 years is a savings of \$12.31 million.

The total estimated one time cost to the Department of Defense to implement the closure of Navy Marine Corps Reserve Center Moundsville, WV is \$0.24 million. The net of all costs and savings to the Department during the implementation period is a savings of \$4.67 million. Annual recurring savings to the Department after implementation are \$0.89 million with an immediate payback. The net present value of the costs and savings to the Department over 20 years is a savings of \$13.01 million.

The total estimated one time cost to the Department of Defense to implement the closure of Navy Marine Corps Reserve Center Reading, PA is \$9.10 million. The net of all costs and savings to the Department during the implementation period is a cost of \$5.03 million. Annual recurring savings to the Department after implementation are \$0.96 million with a payback expected in 12 years. The net present value of the costs and savings to the Department over 20 years is a savings of \$4.14 million.

The total estimated one time cost to the Department of Defense to implement the closure of Navy Marine Corps Reserve Center Los Angeles, CA is \$12.20 million.

The net of all costs and savings to the Department during the implementation period is a cost of \$8.02 million. Annual recurring savings to the Department after implementation are \$0.85 million with a payback expected in 18 years. The net present value of the costs and savings to the Department over 20 years is a savings of \$0.470 million.

The total estimated one time cost to the Department of Defense to implement the closure of Navy Marine Corps Reserve Center Akron, OH and Navy Reserve Center Cleveland, OH is \$11.77 million. The net of all costs and savings to the Department during the implementation period is a cost of \$4.21 million. Annual recurring savings to the Department after implementation are \$1.66 million with a payback expected in 7 years. The net present value of the costs and savings to the Department over 20 years is a savings of \$11.84 million.

The total estimated one time cost to the Department of Defense to implement the closure of Navy Marine Corps Reserve Center Madison, WI and Navy Reserve Center Lacrosse, WI and Navy Reserve Center Dubuque, IA is \$10.21 million. The net of all costs and savings during the implementation period is a cost of \$3.69 million. Annual recurring savings to the Department after implementation are \$1.78 million with a payback expected in 6 years. The net present value of the costs and savings to the Department over 20 years is a savings of \$13.56 million.

The total estimated one time cost to the Department of Defense to implement the closure of Navy Marine Corps Reserve Center Baton Rouge, LA is \$3.89 million. The net of all costs and savings to the Department during the implementation period is a savings of \$0.93 million. Annual recurring savings to the Department after implementation are \$0.97 million with a payback expected in 3 years. The net present value of the costs and savings to the Department over 20 years is a savings of \$10.23 million.

The total estimated one time cost to the Department of Defense to implement the closure of Navy Marine Corps Reserve Center Tulsa, OK is \$5.53 million. The net of all costs and savings to the Department during the implementation period is a cost of \$3.70 million. Annual recurring savings to the Department after implementation are \$0.49 million with a payback expected in 14 years. The net present value of the costs and savings to the Department over 20 years is a savings of \$1.13 million.

The total estimated one time cost to the Department of Defense to implement the closure of Navy Marine Corps Reserve Center Mobile, AL is \$7.97 million. The net of all costs and savings to the Department during the implementation period is a cost of \$4.60 million. Annual recurring savings to the Department after implementation are \$0.71 million with a payback expected in 12 years. The net

present value of the costs and savings to the Department over 20 years is a savings of \$2.37 million.

The total estimated one time cost to the Department of Defense to implement the closure of Inspector-Instructor West Trenton, NJ is \$1.33 million. The net of all costs and savings to the Department during the implementation period is a savings of \$1.36 million. Annual recurring savings to the Department after the implementation period are \$0.48 million with a payback expected in 3 years. The net present value of the costs and savings to the Department over 20 years is a savings of \$5.89 million.

The total estimated one time cost to the Department of Defense to implement the closure of Inspector-Instructor Rome, GA is \$0.05 million. The net of all costs and savings to the Department during the implementation period is a savings of \$0.64 million. Annual recurring savings to the Department after implementation are \$0.14 million with an immediate payback. The net present value of the costs and savings to the Department over 20 years is a savings of \$1.92 million.

Economic Impact on Communities: Assuming no economic recovery, the closure of Navy Marine Corps Reserve Center Encino, CA will result in a maximum potential reduction of 12 jobs (8 direct jobs and 4 indirect jobs) over the 2006-2011 period in the Los Angeles-Long Beach-Glendale, CA Metropolitan Statistical Area, which is less than 0.1 percent of economic area employment.

Assuming no economic recovery, the closure of Navy Marine Corps Reserve Center Moundsville, WV will result in a maximum potential reduction of 21 jobs (16 direct jobs and 5 indirect jobs) over the 2006-2011 period in the Wheeling, WV-OH Metropolitan Statistical Area, which is less than 0.1 percent of economic area employment.

Assuming no economic recovery, the closure of Navy Marine Corps Reserve Center Reading, PA could result in a maximum potential reduction of 25 jobs (18 direct jobs and 7 indirect jobs) over the 2006-2011 period in the Reading, PA Metropolitan Statistical Area, which is less than 0.1 percent of economic area employment.

The closure of Navy Marine Corps Reserve Center Los Angeles, CA will not result in any job reductions (direct or indirect) over the 2006-2011 period in the Los Angeles-Long Beach-Glendale, CA, Metropolitan Division. Navy Marine Corps Reserve Center Los Angeles and Armed Forces Reserve Center Bell are in the same Metropolitan Division.

Assuming no economic recovery, the closure of Navy Marine Corps Reserve Center Akron, OH and Navy Reserve Center Cleveland, OH will result in a maximum potential reduction of 34 jobs (25 direct jobs and 9 indirect jobs) over the 2006-2011 period in Cleveland-Elyria-Mentor, OH, Metropolitan Statistical Area, which is less than 0.1 percent of economic area employment. Navy Marine Corps Reserve Center Akron and Armed Forces Reserve Center Akron are in the same Metropolitan Statistical Area.

Assuming no economic recovery, the closure of Navy Marine Corps Reserve Center Madison, WI, and Navy Reserve Center Lacrosse, WI and Navy Reserve Center Dubuque, IA will result in a maximum potential reduction of 9 jobs (7 direct jobs and 2 indirect jobs) over the 2006-2011 period in the LaCrosse, WI-MN, Metropolitan Statistical Area, which less than 0.1 percent of economic area employment.

Assuming no economic recovery, the closure of Navy Marine Corps Reserve Center Madison, WI, and Navy Reserve Center Lacrosse, WI and Navy Reserve Center Dubuque, IA will result in a maximum potential reduction of 32 jobs (24 direct jobs and 8 indirect jobs) over the 2006-2011 period in the Dubuque, IA, Metropolitan Statistical Area, which is less than 0.1 percent of economic area employment. Navy Marine Corps Reserve Center Madison and Armed Forces Reserve Center Madison are in the same Metropolitan Statistical Area.

Assuming no economic recovery, the closure of Navy Marine Corps Reserve Center Baton Rouge, LA will result in a maximum potential reduction of 10 jobs (7 direct jobs and 3 indirect jobs) over the 2006-2011 period in the Baton Rouge, LA Metropolitan Statistical Area, which is less than 0.1 percent of economic area employment.

The closure of Navy Marine Corps Reserve Center Tulsa, OK will not result in any job reductions (direct or indirect) over the 2006-2011 period in the Tulsa, OK, Metropolitan Statistical Area. Navy Marine Corps Reserve Center Tulsa and Armed Forces Reserve Center Broken Arrow are in the same Metropolitan Statistical Area.

Assuming no economic recovery, the closure of Navy Marine Corps Reserve Center Mobile, AL will result in a maximum potential reduction of 7 jobs (5 direct jobs and 2 indirect jobs) over the 2006-2011 period in the Mobile, AL Metropolitan Statistical Area, which is less than 0.1 percent of economic area employment. Navy Marine Corps Reserve Centers Mobile and Armed Forces Reserve Center Mobile are in the same Metropolitan Statistical Area.

Assuming no economic recovery, the closure of Inspector-Instructor West Trenton, NJ could result in a maximum potential reduction of 16 jobs (12 direct jobs and 4 indirect jobs) over the 2006-2011 period in the Trenton-Ewing, NJ Metropolitan Statistical Area, which is less than 0.1 percent of economic area employment.

Assuming no economic recovery, the closure of Inspector-Instructor Rome, GA could result in a maximum potential reduction of 12 jobs (9 direct jobs and 3 indirect jobs) over the 2006-2011 period in the Rome, GA Metropolitan Statistical Area, which is less than 0.1 percent of economic area employment.

The aggregate economic impact of all recommended actions on these economic regions of influence was considered and is at Appendix B of Volume I.

Community Infrastructure: A review of community attributes indicates no issues regarding the ability of the infrastructure of the communities to support missions, forces, and personnel. There are no known community infrastructure impediments to implementation of all recommendations affecting the installations in this recommendation.

Environmental Impact: This recommendation has no impact on air quality; cultural, archeological, or tribal resources; dredging; land use constraints or sensitive resource areas; marine mammals, resources, or sanctuaries; noise; threatened or endangered species or critical habitat; waste management; water resources; or wetlands. This recommendation indicates impacts of costs at the installations involved, which reported \$135 thousand in costs for environmental compliance activities. These costs were included in the payback calculation. This recommendation does not otherwise impact the costs of environmental restoration, waste management, or environmental compliance activities. The aggregate environmental impact of all recommended BRAC actions affecting the installations in this recommendation has been reviewed. There are no known environmental impediments to implementation of this recommendation.

Attachments:

Supporting Information COBRA Report Economic Impact Report(s) Installation Criterion 7 Profile(s) Summary of Scenario Environmental Impacts Report

Supporting Information:

Military Value Analysis:

RESERV	E CENTER MILVAL - NRC & NMCRC	
		Military
		Value
Ranking	DoN Installation	Score
1	NAVMARCORESCEN_DENVER_CO	79.2
2	NAVMARCORESCEN_LAS_VEGAS_NV	77.1
3	NAVMARCORESCEN_COLUMBUS_OH	77.1
4	NAVMARCORESCEN_ATLANTA_GA	75.6
5	NAVMARCORESCEN_SAN_ANTONIO_TX	75.3
6	NAVMARCORESCEN_JACKSONVILLE_FL	75.0
7	NAVMARCORESCEN_ROCK_ISLAND_IL	75.0
8	NAVRESCEN_OKLAHOMA_CITY_OK	74.8
9	NAVMARCORESCEN_GREENVILLE_SC	74.5
10	NAVMARCORESCEN_WASHINGTON_DC	73.8
11	NAVRESCEN_FT_CARSON_CO	73.6
12	NAVMARCORESCEN_NORFOLK_VA	73.6
13	NAVMARCORESCEN_LITTLE_ROCK_AR	73.5
14	NAVRESCEN_FT_DIX_NJ	73.1
15	NAVRESCEN_EVERETT_WA	72.9
16	NAVRESCEN_FORT_WORTH_TX	72.6
17	NAVRESCEN_LEMOORE_CA	72.2
18	NAVMARCORESCEN_ALBUQUERQUE_NM	71.8
19	NAVMARCORESCEN_SACRAMENTO_CA	71.1
20	NAVRESCEN_ST_LOUIS_MO	71.0
21	NAVRESCEN_CORPUS_CHRISTI_TX	70.8
22	NAVRESCEN_PENSACOLA_FL	70.1
23	NAVRESCEN_FARGO_ND	69.7
24	NAVMARCORESCEN_SALT_LAKE_CITY_UT	69.0
25	NAVMARCORESCEN_TUCSON_AZ	69.0
26	NAVMARCORESCEN_GREENSBORO_NC	69.0
27	NAVMARCORESCEN_PHOENIX_AZ	68.9
28	NAVRESCEN_EARLE_NJ	68.8
29	NAVMARCORESCEN_MINNEAPOLIS_MN	68.8
30	NAVRESCEN_WICHITA_KS	68.7
31	NAVMARCORESCEN TACOMA WA	68.3

32	NAVRESCEN_TAMPA_FL	67.6
33	NAVRESCEN_CHICAGO_IL	67.5
34	NAVMARCORESCEN_CHARLOTTE_NC	67.3
35	NAVMARCORESCEN_ALAMEDA_CA	67.0
36	NAVRESCEN_SYRACUSE_NY	66.8
37	NAVMARCORESCEN_MIAMI_FL	66.4
38	NAVRESCEN_QUINCY_MA	66.3
39	NAVMARCORESCEN_BATTLE_CREEK_MI	66.2
40	NAVRESCEN_MEMPHIS_TN	66.1
41	NAVMARCORESCEN_PORTLAND_OR	66.0
42	NAVRESCEN_MERIDIAN_MS	66.0
43	NAVMARCORESCEN_GULFPORT_MS	65.6
44	NAVRESCEN_DETROIT_MI	65.4
45	NAVRESCEN_BALTIMORE_MD	65.0
46	NAVMARCORESCEN_YOUNGSTOWN_OH	65.0
47	NAVMARCORESCEN_RICHMOND_VA	64.8
48	NAVMARCORESCEN_SAN_DIEGO_CA	64.7
49	NAVMARCORESCEN_AMARILLO_TX	64.6
50	NAVRESCEN_COLUMBIA_SC	64.5
51	NAVMARCORESCEN_MORENO_VALLEY_CA	64.3
52	NAVMARCORESCEN_HOUSTON_TX	63.8
53	NAVMARCORESCEN_HARRISBURG_PA	63.7
54	NAVRESCEN_ST_PETERBURG_FL	63.6
55	NAVRESCEN_CLEVELAND_OH	62.9
56	NAVMARCORESCEN_TULSA_OK	62.9
57	NAVRESCEN_FOREST_PARK_IL	62.9
58	NAVMARCORESCEN_ENCINO_CA	62.0
59	NAVMARCORESCEN_BOISE_ID	61.9
60	NAVMARCORESCEN_MANCHESTER_NH	61.8
61	NAVMARCORESCEN_GREEN_BAY_WI	61.7
62	NAVMARCORESCEN_LOS_ANGELES_CA	61.7
63	NAVMARCORESCEN_BATON_ROUGE_LA	61.3
64	NAVMARCORESCEN_BESSEMER_AL	61.2
65	NAVMARCORESCEN_CHATTANOOGA_TN	61.0
66	NAVRESCEN_SIOUX_CITY_IA	61.0
67	NAVMARCORESCEN_OMAHA_NE	60.8
68	NAVRESCEN_FT_RICHARDSON_AK	60.5
69	NAVMARCORESCEN_ALBANY_NY	60.5
70	NAVRESCEN_SILVERDALE_WA	60.5
71	NAVMARCORESCEN_ORLANDO_FL	60.3
72	NAVMARCORESCEN_KNOXVILLE_TN	60.1

73	NAVMARCORESCEN_AMITYVILLE_NY	59.9
74	NAVMARCORESCEN_LEHIGH_VALLEY_PA	59.8
75	NAVMARCORESCEN_WACO_TX	59.8
76	NAVRESCEN_LOUISVILLE_KY	59.4
77	NAVRESCEN_BRONX_NY	59.2
78	NAVMARCORESCEN_TOLEDO_OH	59.0
79	NAVMARCORESCEN_DES_MOINES_IA	59.0
80	NAVMARCORESCEN_PROVIDENCE_RI	58.9
81	NAVMARCORESCEN_SPOKANE_WA	58.8
82	NAVMARCORESCEN_RENO_NV	58.7
83	NAVRESCEN_AVOCA_PA	58.6
84	NAVRESCEN_ORANGE_TX	58.6
85	NAVMARCORESCEN_INDIANAPOLIS_IN	58.5
86	NAVMARCORESCEN_GRAND_RAPIDS_MI	58.4
87	NAVMARCORESCEN_CINCINNATI_OH	58.3
88	NAVMARCORESCEN_AKRON_OH	58.3
89	NAVMARCORESCEN_SHREVEPORT_LA	58.3
90	NAVMARCORESCEN_EL_PASO_TX	58.0
91	NAVMARCORESCEN_AUSTIN_TX	58.0
92	NAVRESCEN_DECATUR_IL	57.9
93	NAVRESFAC_MARQUETTE_MI	57.9
94	NAVMARCORESCEN_ROANOKE_VA	57.8
95	NAVRESCEN_LINCOLN_NE	57.6
96	NAVRESCEN_CHARLESTON_SC	57.3
97	NAVMARCORESCEN_WORCHESTER_MA	57.2
98	NAVMARCORESCEN_EBENSBURG_PA	57.1
99	NAVRESCEN_SAGINAW_MI	56.5
100	NAVRESCEN_WATERTOWN_NY	56.3
101	NAVMARCORESCEN_RALEIGH_NC	56.3
102	NAVRESCEN_HONOLULU_HI	56.2
103	NAVMARCORESCEN_BUFFALO_NY	56.1
104	NAVMARCORESCEN_WEST_PALM_BEACH_FL	56.0
105	NAVMARCORESCEN_ROCHESTER_NY	55.9
106	NAVMARCORESCEN_MADISON_WI	55.7
107	NAVRESCEN_NEW_ORLEANS_LA	55.4
108	NAVRESCEN_LUBBOCK_TX	55.4
109	NAVRESCEN_DUBUQUE_IA	55.2
110	NAVMARCORESCEN_LANSING_MI	55.2
111	NAVMARCORESCEN_MOBILE_AL	55.1
112	NAVRESCEN_SIOUX_FALLS_SD	55.0
113	NAVMARCORESCEN_NEW_HAVEN_CT	54.6

114	NAVRESCEN_BANGOR_ME	54.3
115	NAVRESCEN_EVANSVILLE_IN	53.7
116	NAVMARCORESCEN_SPRINGFIELD_MO	53.7
117	NAVMARCORESCEN_WILMINGTON_DE	53.7
118	NAVRESCEN_PORT_HUENEME_CA	53.4
119	NAVRESCEN_LEXINGTON_KY	53.3
120	NAVRESCEN_NASHVILLE_TN	52.9
121	NAVMARCORESCEN_GRISSOM_ARB_IN	52.9
122	NAVRESCEN_DULUTH_MN	52.7
123	NAVMARCORESCEN_MOUNDSVILLE_WV	52.5
124	NAVRESCEN_ADELPHI_MD	52.3
125	NAVMARCORESCEN_EUGENE_OR	52.0
126	NAVRESCEN_KANSAS_CITY_KS	51.9
127	NAVMARCORESCEN_TALLAHASSEE_FL	51.8
128	NAVRESCEN_WILMINGTON_NC	51.7
129	NAVMARCORESCEN_PLAINVILLE_CT	51.4
130	NAVMARCORESCEN_PEORIA_IL	51.2
131	NAVMARCORESCEN_ERIE_PA	51.1
132	NAVRESCEN_SAN_JOSE_CA	50.8
133	NAVRESCEN_HELENA_MT	50.0
134	NAVRESCEN_CHEYENNE_WY	49.5
135	NAVRESCEN_CENTRAL_POINT_OR	48.9
136	NAVMARCORESCEN_MILWAUKEE_WI	48.9
137	NAVRESCEN_WHITE_RIVER_JCT_VT	48.7
138	NAVMARCORESCEN_AUGUSTA_GA	48.3
139	NAVRESCEN_CAPE_GIRARDEAU_MO	48.0
140	NAVRESCEN_HUNTINGTON_WV	47.8
141	NAVMARCORESCEN_PITTSBURGH_PA	47.5
142	NAVRESCEN_GLENS_FALLS_NY	47.2
143	NAVMARCORESCEN_READING_PA	46.8
144	NAVRESCEN_LA_CROSSE_WI	46.2
145	NAVRESCEN_HARLINGEN_TX	44.9
146	NAVRESCEN_CEDAR_RAPIDS_IA	44.6
147	NAVRESCEN_POCATELLO_ID	44.4
148	NAVRESCEN_HORSEHEADS_NY	43.0
149	NAVRESCEN_COLUMBUS_GA	42.5
150	NAVRESCEN_TUSCALOOSA_AL	41.9
151	NAVRESCEN_BILLINGS_MT	35.3
152	NAVRESCEN_ASHEVILLE_NC	31.3

Capacity Analysis Results:

	Available	Required	Excess
Reserve Centers		•	Capacity
NMCRC_AKRON_OH	40,187	37,144	3,043
NMCRC_ALAMEDA_CA	58,750	47,380	11,370
NMCRC_ALBANY_NY	34,250	42,769	-8,519
NMCRC_ALBUQUERQUE_NM	12,346	39,665	-27,319
NMCRC_AMARILLO_TX	29,718	27,219	2,499
NMCRC_AMITYVILLE_NY_	7,246	42,769	-35,523
NMCRC_ATLANTA_GA	95,696	52,049	43,647
NMCRC_AUGUSTA_GA	30,924	34,975	-4,051
NMCRC_AUSTIN_TX	6,448	6,448	0
NMCRC_BATON_ROUGE_LA	34,514	34,975	-461
NMCRC_BATTLE_CREEK_M	45,427	40,600	4,827
NMCRC_BESSEMER_AL	64,315	48,466	15,849
NMCRC_BOISE_ID	30,599	30,599	0
NMCRC_BUFFALO_NY	62,296	45,897	16,399
NMCRC_CHARLOTTE_NC	59,000	37,144	21,856
NMCRC_CHATTANOOGA_TN	37,362	37,144	218
NMCRC_CINCINNATI_OH_	45,959	37,144	8,815
NMCRC_COLUMBUS_OH	58,157	48,466	9,691
NMCRC_DENVER_CO	119,235	56,900	62,335
NMCRC_DES_MOINES_IA_	37,273	40,600	-3,327
NMCRC_EBENSBURG_PA	33,305	42,769	-9,464
NMCRC_EL_PASO_TX	37,162	37,162	0
NMCRC_ENCINO_CA	62,516	42,769	19,747
NMCRC_ERIE_PA	53,717	34,975	18,742
NMCRC_EUGENE_OR	23,629	37,144	-13,515
NMCRC_GRAND_RAPIDS_M	42,543	42,769	-226
NMCRC_GREEN_BAY_WI	41,861	37,144	4,717
NMCRC_GREENSBORO_NC_	55,687	42,769	12,918
NMCRC_GREENVILLE_SC_	43,398	42,769	629
NMCRC_GRISSOM_ARB_IN	4,872	4,872	0
NMCRC_GULFPORT_MS	9,452	9,452	0
NMCRC_HARRISBURG_PA_	40,327	15,218	25,109

NMCRC_HOUSTON_TX	96,199	62,488	33,711
NMCRC_INDIANAPOLIS_I	55,519	45,897	9,622
NMCRC_JACKSONVILLE_F	55,765	37,144	18,621
NMCRC_KNOXVILLE_TN	41,484	40,600	884
NMCRC_LANSING_MI	29,596	40,600	-11,004
NMCRC_LAS_VEGAS_NV	9,425	9,425	0
NMCRC_LEHIGH_VALLEY_	25,808	42,769	-16,961
NMCRC_LITTLE_ROCK_AR	9,153	9,153	0
NMCRC_LOS_ANGELES_CA	64,732	59,705	5,027
NMCRC_MADISON_WI	44,838	40,600	4,238
NMCRC_MANCHESTER_NH_	30,300	32,844	-2,544
NMCRC_MIAMI_FL	56,058	37,144	18,914
NMCRC_MILWAUKEE_WI	58,895	39,665	19,230
NMCRC_MINNEAPOLIS_MN	50,335	60,954	-10,619
NMCRC_MOBILE_AL	34,433	42,769	-8,336
NMCRC_MORENO_VALLEY_	66,543	25,397	41,146
NMCRC_MOUNDSVILLE_WV	25,350	34,975	-9,625
NMCRC_NEW_HAVEN_CT	21,000	21,000	0
NMCRC_NORFOLK_VA	37,000	34,975	2,025
NMCRC_OMAHA_NE	34,755	42,769	-8,014
NMCRC_ORLANDO_FL	29,567	51,130	-21,563
NMCRC_PEORIA_IL	26,974	40,600	-13,626
NMCRC_PHOENIX_AZ	26,386	55,036	-28,650
NMCRC_PITTSBURGH_PA_	72,436	42,147	30,289
NMCRC_PLAINVILLE_CT_	32,654	40,600	-7,946
NMCRC_PORTLAND_OR	52,234	48,466	3,768
NMCRC_PROVIDENCE_RI_	65,270	47,380	17,890
NMCRC_RALEIGH_NC	38,623	39,665	-1,042
NMCRC_READING_PA	34,726	34,975	-249
NMCRC_RENO_NV	34,000	34,975	-975
NMCRC_RICHMOND_VA	36,520	37,144	-624
NMCRC_ROANOKE_VA	29,033	34,975	-5,942
NMCRC_ROCHESTER_NY	27,407	42,769	-15,362
NMCRC_ROCK_ISLAND_IL	47,332	34,975	12,357
NMCRC_SACRAMENTO_CA_	37,921	44,716	-6,795
NMCRC_SALT_LAKE_CITY	42,748	42,147	601
NMCRC_SAN_ANTONIO_TX	59,116	51,130	7,986
NMCRC_SAN_DIEGO_CA	21,555	21,555	0
NMCRC_SHREVEPORT_LA_	36,239	37,144	005

NMCRC_SPOKANE_WA	35,426	39,665 -4,239
NMCRC_SPRINGFIELD_MO	39,773	37,144 2,629
NMCRC_TACOMA_WA	50,584	27,966 22,618
NMCRC_TALLAHASSEE_FL	20,560	34,975 -14,415
NMCRC_TOLEDO_OH	34,327	32,844 1,483
NMCRC_TUCSON_AZ	23,000	23,0000
NMCRC_TULSA_OK	33,988	42,769 -8,781
NMCRC_WACO_TX	28,831	34,975 -6,144
NMCRC_WASHINGTON_DC_	26,776	26,7760
NMCRC_WEST_PALM_BEAC	42,865	40,600 2,265
NMCRC_WILMINGTON_DE_	35,175	40,600 -5,425
NMCRC_WORCHESTER_MA_	38,670	38,6700
NMCRC_YOUNGSTOWN_OH_	38,780	37,144 1,636
NRC_ADELPHI_MD	21,038	27,966-6,928
NRC_ASHEVILLE_NC	27,884	15,218 12,666
NRC_AVOCA_PA	30,430	18,905 11,525
NRC_BALTIMORE_MD	55,488	25,397 30,091
NRC_BANGOR_ME	9,505	9,505 0
NRC_BILLINGS_MT	20,590	15,218 5,372
NRC_BRONX_NY	57,472	34,050 23,422
NRC_CAPE_GIRARDEAU_M	22,626	15,218 7,408
NRC_CEDAR_RAPIDS_IA_	9,998	15,218 -5,220
NRC_CENTRAL_POINT_OR	19,495	15,218 4,277
NRC_CHARLESTON_SC	19,800	19,8000
NRC_CHEYENNE_WY	11,858	11,8580
NRC_CHICAGO_IL	48,112	38,534 9,578
NRC_CLEVELAND_OH	45,814	25,397 20,417
NRC_COLUMBIA_SC	16,165	16,165 0
NRC_COLUMBUS_GA	21,631	18,905 2,726
NRC_CORPUS_CHRISTI_T	43,900	39,665 4,235
NRC_DECATUR_IL	22,800	18,905 3,895
NRC_DETROIT_MI	67,985	32,494 35,491
NRC_DUBUQUE_IA	34,504	15,218 19,286
NRC_DULUTH_MN	14,323	15,218-895
NRC_EARLE_NJ	20,918	20,9180
NRC_EVANSVILLE_IN	8,298	15,218-6,920
NRC_EVERETT_WA	16,825	15,218 1,607
NRC_FARGO_ND	22,816	15,218 7,598
NRC_FOREST_PARK_IL	78,047	25,397 52,650

NRC_FORT_WORTH_TX	69,761	25,397 44,364
NRC_FT_CARSON_CO	13,069	
NRC_FT_DIX_NJ	100,449	32,494 67,955
NRC_FT_RICHARDSON_AK	17,421	15,218 2,203
NRC_GLENS_FALLS_NY	19,180	15,218 3,962
NRC_HARLINGEN_TX	50,518	34,975 15,543
NRC_HELENA_MT	16,999	15,218 1,781
NRC_HONOLULU_HI	24,000	15,218 8,782
NRC_HORSEHEADS_NY	17,313	15,218 2,095
NRC_HUNTINGTON_WV	31,125	15,218 15,907
NRC_KANSAS_CITY_KS	47,900	25,397 22,503
NRC_LA_CROSSE_WI	29,274	15,218 14,056
NRC_LEMOORE_CA	9,269	9,2690
NRC_LEXINGTON_KY	4,655	18,905-14,250
NRC_LINCOLN_NE	17,774	15,218 2,556
NRC_LOUISVILLE_KY	34,217	22,915 11,302
NRC_LUBBOCK_TX	10,358	
NRC_MEMPHIS_TN	54,083	
NRC_MERIDIAN_MS	30,776	18,905 11,871
NRC_NASHVILLE_TN	28,805	
NRC_NEW_ORLEANS_LA	10,320	10,3200
NRC_OKLAHOMA_CITY_OK	39,357	39,3570
NRC_ORANGE_TX	55,673	15,218 40,455
NRC_PENSACOLA_FL	35,538	
NRC_POCATELLO_ID	8,992	15,218-6,226
NRC_PORT_HUENEME_CA_	15,595	15,5950
NRC_QUINCY_MA	32,820	15,218 17,602
NRC_SAGINAW_MI	42,952	40,600 2,352
NRC_SAN_JOSE_CA	20,304	47,380 -27,076
NRC_SILVERDALE_WA	19,610	
NRC_SIOUX_CITY_IA	7,200	15,218-8,018
NRC_SIOUX_FALLS_SD	17,112	15,2181,894
NRC_ST_LOUIS_MO	74,669	56,900 17,769
NRC_ST_PETERBURG_FL_	31,670	25,397 6,273
NRC_SYRACUSE_NY	32,000	18,905 13,095
NRC_TAMPA_FL	21,489	18,905 2,584
NRC_TUSCALOOSA_AL	5,646	15,218-9,572
NRC_WATERTOWN_NY	4,720	4,7200
NRC_WHITE_RIVER_JCT_	19,616	15,2184,398
·	1,010	,,

NRC_WICHITA_KS	36,862	37,144	-282
NRC_WILMINGTON_NC	7,807	15,218	-7,411
NRF_MARQUETTE_MI	13,132	15,218	-2,086
Totals	5,353,207	4,586,822	766,385

COBRA REALIGNMENT SUMMARY REPORT (COBRA v6.10) - Page 1/2 Data As Of 5/9/2005 9:52:06 AM, Report Created 5/9/2005 9:52:11 AM

Scenario File : \\server1\cobra-hsa\DON-0118\NAVY\DON-0118, C5, V6.10, 09MAY05.CBR

Option Pkg Name: DON-0118 (A063) Close NMCRC Baton Rouge - Navy

Std Fctrs File: C:\Documents and Settings\Administrator\Desktop\COBRA 6.10\BRAC2005.SFF

Starting Year : 2006 : 2008 Final Year

Payback Year : 2011 (3 Years)

Net Costs in 2005 Constant Dollars (\$K)

0

0

0

NPV in 2025(\$K): -10,226 1-Time Cost(\$K): 3,891

Net Costs 1	in 2005 Const	ant Dollars (ŞK)					
	2006	2007	2008	2009	2010	2011	Total	Beyond
MilCon	310	3,450	0	0	0	0	3,760	0
Person	-317	-661	-661	-661	-661	-661	-3,621	-661
Overhd	-34	65	-271	-290	-290	-290	-1,109	-312
Moving	0	0	40	0	0	0	40	0
Missio	0	0	0	0	0	0	0	0
Other	0	0	0	0	0	0	0	0
TOTAL	-40	2,854	-892	-951	-951	-951	-930	-973
	2006	2007	2008	2009	2010	2011	Total	
POSITIONS E	ELIMINATED							
Off	1	0	0	0	0	0	1	
Enl	6	0	0	0	0	0	6	
Civ	0	0	0	0	0	0	0	
TOT	7	0	0	0	0	0	7	

0

0

0

0

0

0

0

0

0

0

1

10

0

11

TOT Summary:

Enl

Civ

Stu

POSITIONS REALIGNED Off 0

Close NMCRC Baton Rouge, AL and relocate to AFRC Baton Rouge, AL. The Marine Corps moves to the new AFRC in 2008; Navy staff is eliminated in 2006

1

0

0

11

10

0

0

0

Time Phasing: We do not use automatic time phasing. This is necessary in order for us to match the Army's approach to COBRA runs for this joint reserve center.

Errors: There are errors reported that are an artifact of the way COBRA handles time phasing (This may include personnel movement messages). These are not really errors. The Overhead/Sustainment message is related to introduction of a new (currently non-existent) reserve center as a destination. The results are not affected.

COBRA REALIGNMENT SUMMARY REPORT (COBRA v6.10) - Page 2/2 Data As Of 5/9/2005 9:52:06 AM, Report Created 5/9/2005 9:52:11 AM

Department : Navy
Scenario File : \\server1\cobra-hsa\DON-0118\NAVY\DON-0118, C5, V6.10, 09MAY05.CBR
Option Pkg Name: DON-0118 (A063) Close NMCRC Baton Rouge - Navy

Costs in 2	005 Constant	Dollars (\$K)						
	2006	2007	2008	2009	2010	2011	Total	Beyond
MilCon	310	3,450					3,760	
Person	34	0	0	0	0	0	34	0
Overhd	21	121	126	107	107	107	588	107
Moving	0	0	40	0	0	0	40	0
Missio	0	0	0	0	0	0	0	0
Other	0	0	0	0	0	0	0	0
TOTAL	366	3,571	166	107	107	107	4,423	107
Savings in	2005 Constan	ıt Dollars (\$K)					
	2006	2007	2008	2009	2010	2011	Total	Beyond
MilCon	0	0	0	0	0	0	0	0
Person	351	661	661	661	661	661	3,655	661
Overhd	56	56	396	396	396	396	1,698	419
Moving	0	0	0	0	0	0	0	0
Missio	0	0	0	0	0	0	0	0
Other	0	0	0	0	0	0	0	0
TOTAL	407	716	1,057	1,057	1,057	1,057	5,353	1,080

TOTAL COBRA ONE-TIME COST REPORT (COBRA v6.10) - Page 1/3Data As Of 5/9/2005 9:52:06 AM, Report Created 5/9/2005 9:52:10 AM

Department : Navy
Scenario File : \\server1\cobra-hsa\DON-0118\NAVY\DON-0118, C5, V6.10, 09MAY05.CBR
Option Pkg Name: DON-0118 (A063) Close NMCRC Baton Rouge - Navy

Std Fctrs File : C:\Documents and Settings\Administrator\Desktop\COBRA 6.10\BRAC2005.SFF

(All values in 2005 Constant Dollars)

Category	Cost	Sub-Total
Construction Military Construction Total - Construction	3,760,515	3,760,515
Personnel Civilian RIF Civilian Early Retirement Eliminated Military PCS Unemployment Total - Personnel	0 0 34,469 0	34,469
Overhead Program Management Cost Support Contract Termination Mothball / Shutdown Total - Overhead	49,436 0 6,965	56,401
Moving Civilian Moving Civilian PPP Military Moving Freight Information Technologies One-Time Moving Costs Total - Moving	0 0 0 0 0 0 40,000	40,000
Other HAP / RSE Environmental Mitigation Costs Mission Contract Startup and Termination One-Time Unique Costs Total - Other	0 0 0 0	0
Total One-Time Costs		3,891,384
One-Time Savings Military Construction Cost Avoidances Military Moving One-Time Moving Savings Environmental Mitigation Savings One-Time Unique Savings	0 0 0 0	
Total One-Time Savings		0
Total Net One-Time Costs		3,891,384

COBRA ONE-TIME COST REPORT (COBRA v6.10) - Page 2/3 Data As Of 5/9/2005 9:52:06 AM, Report Created 5/9/2005 9:52:10 AM

Option Pkg Name: DON-0118 (A063) Close NMCRC Baton Rouge - Navy

Std Fctrs File : C:\Documents and Settings\Administrator\Desktop\COBRA 6.10\BRAC2005.SFF

Base: NMCRC BATON ROUGE LA, LA (N61940) (All values in 2005 Constant Dollars)

Category	Cost	Sub-Total
Construction Military Construction Total - Construction	0	0
Personnel Civilian RIF Civilian Early Retirement Eliminated Military PCS Unemployment Total - Personnel	0 0 34,469 0	34,469
Overhead Program Management Cost Support Contract Termination Mothball / Shutdown Total - Overhead	49,436 0 6,965	56,401
Moving Civilian Moving Civilian PPP Military Moving Freight Information Technologies One-Time Moving Costs Total - Moving	0 0 0 0 0 0 40,000	40,000
Other HAP / RSE Environmental Mitigation Costs Mission Contract Startup and Termination One-Time Unique Costs Total - Other	0 0 0 0	0
Total One-Time Costs		130,870
One-Time Savings Military Construction Cost Avoidances Military Moving One-Time Moving Savings Environmental Mitigation Savings One-Time Unique Savings	0 0 0 0	
Total One-Time Savings		0
Total Net One-Time Costs		130,870

COBRA ONE-TIME COST REPORT (COBRA v6.10) - Page 3/3 Data As Of 5/9/2005 9:52:06 AM, Report Created 5/9/2005 9:52:11 AM

Department : Navy
Scenario File : \\server1\cobra-hsa\DON-0118\NAVY\DON-0118, C5, V6.10, 09MAY05.CBR
Option Pkg Name: DON-0118 (A063) Close NMCRC Baton Rouge - Navy

Std Fctrs File : C:\Documents and Settings\Administrator\Desktop\COBRA 6.10\BRAC2005.SFF

Base: Baton Rouge AFRC, LA

(All values in 2005 Constant Dollars)

(
Category	Cost	Sub-Total
Construction		
Military Construction	3,760,515	
Total - Construction		3,760,515
Personnel		
Civilian RIF	0	
Civilian Early Retirement	0	
Eliminated Military PCS	0	
Unemployment	0	
Total - Personnel		0
Overhead		
Program Management Cost	0	
Support Contract Termination	0	
Mothball / Shutdown	0	
Total - Overhead		0
Moving		
Civilian Moving	0	
Civilian PPP	0	
Military Moving	0	
Freight	0	
Information Technologies	0	
One-Time Moving Costs	0	
Total - Moving		0
Other		
HAP / RSE	0	
Environmental Mitigation Costs	0	
Mission Contract Startup and Termination One-Time Unique Costs	0	
Total - Other	U	0
Total One-Time Costs		3,760,515
One-Time Savings		
Military Construction Cost Avoidances	0	
Military Moving	0	
One-Time Moving Savings	0	
Environmental Mitigation Savings	0	
One-Time Unique Savings	0	
Total One-Time Savings		0
Makal Nat One Wime Costs		2 762 515
Total Net One-Time Costs		3,760,515

TOTAL COBRA MILITARY CONSTRUCTION ASSETS REPORT (COBRA v6.10) Data As Of 5/9/2005 9:52:06 AM, Report Created 5/9/2005 9:52:10 AM

epartment : Navy

Scenario File : \\server1\cobra-hsa\DON-0118\NAVY\DON-0118, C5, V6.10, 09MAY05.CBR

Option Pkg Name: DON-0118 (A063) Close NMCRC Baton Rouge - Navy

Std Fctrs File : C:\Documents and Settings\Administrator\Desktop\COBRA 6.10\BRAC2005.SFF

All values in 2005 Constant Dollars

	Total	Milcon Cost	Total
Base Name	MilCon*	Avoidence	Net Costs
NMCRC BATON ROUGE LA	0	0	0
Baton Rouge AFRC	3,760,515	0	3,760,515
Totals:	3,760,515	0	3,760,515

 $[\]mbox{*}$ All MilCon Costs include Design, Site Preparation, Contingency Planning, and SIOH Costs where applicable.

COBRA MILITARY CONSTRUCTION ASSETS REPORT (COBRA v6.10) - Page 2 Data As Of 5/9/2005 9:52:06 AM, Report Created 5/9/2005 9:52:10 AM

epartment : Navy

Scenario File : \\server1\cobra-hsa\DON-0118\NAVY\DON-0118, C5, V6.10, 09MAY05.CBR

Option Pkg Name: DON-0118 (A063) Close NMCRC Baton Rouge - Navy

Std Fctrs File : C:\Documents and Settings\Administrator\Desktop\COBRA 6.10\BRAC2005.SFF

MilCon for Base: Baton Rouge AFRC, LA

All values in 2005 Constant Dollars (\$K)

		New	New	Using	Rehab	Rehab	Total
FAC Title	UM	MilCon	Cost*	Rehab	Type	Cost*	Cost*
1714 Reserve Component Training Facility	SF	12,474	1,928	0	Default	0	1,928
2141 Vehicle Maintenance Shop	SF	7,300	1,186	0	Default	0	1,186
4423 Hazardous Materials Storage, Installation	SF	30	4	0	Default	0	4
4421 Covered Storage Building, Installation	SF	7,500	642	0	Default	0	642
				Total Construction Cost:			
			- Construction Cost Avoid:			oid:	0
			_	Total No	et Milcon C	Cost:	3,760

^{*} All MilCon Costs include Design, Site Preparation, Contingency Planning, and SIOH Costs where applicable.

TOTAL COBRA REALIGNMENT DETAIL REPORT (COBRA v6.10) - Page 1/9 Data As Of 5/9/2005 9:52:06 AM, Report Created 5/9/2005 9:52:11 AM

Department : Navy
Scenario File : \\server1\cobra-hsa\DON-0118\NAVY\DON-0118, C5, V6.10, 09MAY05.CBR
Option Pkg Name: DON-0118 (A063) Close NMCRC Baton Rouge - Navy

ONE-TIME COSTS	2006	2007	2008	2009	2010	2011	Total
(\$K)							
CONSTRUCTION MILCON	210	2 450	0	0	0	0	2 760
O&M	310	3,450	0	0	0	0	3,760
CIV SALARY							
Civ SALARI Civ RIF	0	0	0	0	0	0	0
Civ Rir Civ Retire	0	0	0	0	0	0	0
CIV RECITE CIV MOVING	U	U	U	U	U	U	U
Per Diem	0	0	0	0	0	0	0
POV Miles	0	0	0	0	0	0	0
Home Purch	0	0	0	0	0	0	0
HHG	0	0	0	0	0	0	0
Misc		0	0		0		
	0	0	0	0	0	0	0
House Hunt	0	0	-	-	0	-	
PPP	-	-	0	0	-	0	0
RITA	0	0	0	0	0	0	Ü
FREIGHT	•		•	•	•	•	
Packing	0	0	0	0	0	0	0
Freight	0	0	0	0	0	0	0
Vehicles	0	0	0	0	0	0	0
Unemployment OTHER	0	0	0	0	0	0	0
Info Tech	0	0	0	0	0	0	0
Prog Manage	21	16	12	0	0	0	49
Supt Contrac	0	0	0	0	0	0	0
Mothball	0	0	7	0	0	0	7
1-Time Move	0	0	40	0	0	0	40
MIL PERSONNEL MIL MOVING							
Per Diem	0	0	0	0	0	0	0
POV Miles	0	0	0	0	0	0	0
HHG	0	0	0	0	0	0	0
Misc	0	0	0	0	0	0	0
OTHER							
Elim PCS	34	0	0	0	0	0	34
OTHER							
HAP / RSE	0	0	0	0	0	0	0
Environmental	0	0	0	0	0	0	0
Misn Contract	0	0	0	0	0	0	0
1-Time Other	0	0	0	0	0	0	0
TOTAL ONE-TIME	366	3,466	59	0	0	0	3,891

TOTAL COBRA REALIGNMENT DETAIL REPORT (COBRA v6.10) - Page 2/9 Data As Of 5/9/2005 9:52:06 AM, Report Created 5/9/2005 9:52:11 AM

Department : Navy
Scenario File : \\server1\cobra-hsa\DON-0118\NAVY\DON-0118, C5, V6.10, 09MAY05.CBR
Option Pkg Name: DON-0118 (A063) Close NMCRC Baton Rouge - Navy

RECURRINGCOSTS	2006	2007	2008	2009	2010	2011	Total	Beyond
(\$K)								
M&O								
Sustainment	0	71	71	71	71	71	357	71
Recap	0	33	33	33	33	33	167	33
BOS	0	0	0	0	0	0	0	0
Civ Salary	0	0	0	0	0	0	0	0
TRICARE	0	0	0	0	0	0	0	0
MIL PERSONNEL								
Off Salary	0	0	0	0	0	0	0	0
Enl Salary	0	0	0	0	0	0	0	0
House Allow	0	0	0	0	0	0	0	0
OTHER								
Mission Activ	0	0	0	0	0	0	0	0
Misc Recur	0	0	2	2	2	2	7	2
TOTAL RECUR	0	105	107	107	107	107	532	107
TOTAL RECOR	Ü	105	107	107	107	107	332	107
TOTAL COST	366	3,571	166	107	107	107	4,423	107
ONE-TIME SAVES	2006	2007	2008	2009	2010	2011	Total	
(\$K)								
CONSTRUCTION								
MILCON	0	0	0	0	0	0	0	
O&M								
1-Time Move	0	0	0	0	0	0	0	
MIL PERSONNEL	-	-	-	-	-	-	-	
Mil Moving	0	0	0	0	0	0	0	
OTHER	· ·	Ŭ	Ŭ	Ŭ	· ·	Ŭ	Ü	
Environmental	0	0	0	0	0	0	0	
1-Time Other	0	0	0	0	0	0	0	
TOTAL ONE-TIME	0	0	0	0	0	0	0	
TOTAL ONE-TIME	O	O	O	O	O	0	O	
RECURRINGSAVES	2006	2007	2008	2009	2010	2011	Total	Beyond
(\$K)								
FAM HOUSE OPS	0	0	0	0	0	0	0	0
O&M								
Sustainment	0	0	127	127	127	127	509	150
Recap	55	55	55	55	55	55	333	55
BOS	0	0	214	214	214	214	855	214
Civ Salary	0	0	0	0	0	0	0	0
MIL PERSONNEL	O	O	O	O	O	O	· ·	O
Off Salary	62	125	125	125	125	125	687	125
Enl Salary	247	494	494	494	494	494	2,719	494
House Allow	41	41	41	41	41	41	249	41
OTHER	41	41	41	41	41	41	249	41
	0	0	0	0	0	0	0	0
Procurement	0	0	0	0	0	0	0	0
Mission Activ	0	0	0	0	0	0	0	0
Misc Recur	0	0	0	0	0	0	0	0
TOTAL RECUR	407	716	1,057	1,057	1,057	1,057	5,353	1,080
TOTAL SAVINGS	407	716	1,057	1,057	1,057	1,057	5,353	1,080

TOTAL COBRA REALIGNMENT DETAIL REPORT (COBRA v6.10) - Page 3/9 Data As Of 5/9/2005 9:52:06 AM, Report Created 5/9/2005 9:52:11 AM

Department : Navy
Scenario File : \\server1\cobra-hsa\DON-0118\NAVY\DON-0118, C5, V6.10, 09MAY05.CBR
Option Pkg Name: DON-0118 (A063) Close NMCRC Baton Rouge - Navy

ONE-TIME NET	2006	2007	2008	2009	2010	2011	Total	
(\$K)								
CONSTRUCTION								
MILCON	310	3,450	0	0	0	0	3,760	
M&O								
Civ Retir/RIF	0	0	0	0	0	0	0	
Civ Moving	0	0	0	0	0	0	0	
Info Tech	0	0	0	0	0	0	0	
Other	21	16	59	0	0	0	96	
MIL PERSONNEL								
Mil Moving	34	0	0	0	0	0	34	
OTHER								
HAP / RSE	0	0	0	0	0	0	0	
Environmental	0	0	0	0	0	0	0	
Misn Contract	0	0	0	0	0	0	0	
1-Time Other	0	0	0	0	0	0	0	
TOTAL ONE-TIME	366	3,466	59	0	0	0	3,891	
RECURRING NET	2006	2007	2008	2009	2010	2011	Total	Beyond
(\$K)								
FAM HOUSE OPS	0	0	0	0	0	0	0	0
M&O								
Sustainment	0	71	-56	-56	-56	-56	-151	-78
Recap	-55	-22	-22	-22	-22	-22	-166	-22
BOS	- 0	- 0	-214	-214	-214	-214	-855	-214
Civ Salary	0	0	0	0	0	0	0	0
TRICARE	0	0	0	0	0	0	0	0
MIL PERSONNEL								
Mil Salary	-310	-619	-619	-619	-619	-619	-3,406	-619
House Allow	-41	-41	-41	-41	-41	-41	-249	-41
OTHER								
Procurement	0	0	0	0	0	0	0	0
Mission Activ	0	0	0	0	0	0	0	0
Misc Recur	0	0	2	2	2	2	7	2
TOTAL RECUR	-407	-611	-951	-951	-951	-951	-4,821	-973
TOTAL NET COST	-40	2,854	-892	-951	-951	-951	-930	-973

COBRA REALIGNMENT DETAIL REPORT (COBRA v6.10) - Page 4/9 Data As Of 5/9/2005 9:52:06 AM, Report Created 5/9/2005 9:52:11 AM

Department : Navy
Scenario File : \\server1\cobra-hsa\DON-0118\NAVY\DON-0118, C5, V6.10, 09MAY05.CBR
Option Pkg Name: DON-0118 (A063) Close NMCRC Baton Rouge - Navy

Base: NMCRC BATON	N ROUGE LA, L	A (N61940)					
ONE-TIME COSTS	2006	2007	2008	2009	2010	2011	Total
(\$K)							
CONSTRUCTION							
MILCON	0	0	0	0	0	0	0
O&M							
CIV SALARY							
Civ RIFs	0	0	0	0	0	0	0
Civ Retire	0	0	0	0	0	0	0
CIV MOVING							
Per Diem	0	0	0	0	0	0	0
POV Miles	0	0	0	0	0	0	0
Home Purch	0	0	0	0	0	0	0
HHG	0	0	0	0	0	0	0
Misc	0	0	0	0	0	0	0
House Hunt	0	0	0	0	0	0	0
PPP	0	0	0	0	0	0	0
RITA	0	0	0	0	0	0	0
FREIGHT	-	•	-	-	•	-	_
Packing	0	0	0	0	0	0	0
Freight	0	0	0	0	0	0	0
Vehicles	0	0	0	0	0	0	0
Unemployment	0	0	0	0	0	0	0
OTHER	ŭ	· ·	ŭ	ŭ	· ·	ŭ	· ·
Info Tech	0	0	0	0	0	0	0
Prog Manage	21	16	12	0	0	0	49
Supt Contrac	0	0	0	0	0	0	0
Mothball	0	0	7	0	0	0	7
1-Time Move	0	0	40	0	0	0	40
MIL PERSONNEL	ŭ	· ·		ŭ	· ·	ŭ	10
MIL MOVING							
Per Diem	0	0	0	0	0	0	0
POV Miles	0	0	0	0	0	0	0
HHG	0	0	0	0	0	0	0
Misc	0	0	0	0	0	0	0
OTHER	-	•	-	-	•	-	_
Elim PCS	34	0	0	0	0	0	34
OTHER							
HAP / RSE	0	0	0	0	0	0	0
Environmental	0	0	0	0	0	0	0
Misn Contract	0	0	0	0	0	0	0
1-Time Other	0	0	0	0	0	0	0
TOTAL ONE-TIME	56	16	59	0	0	0	131
1011111 01111 1111111	36		3,5	•	•	•	131

COBRA REALIGNMENT DETAIL REPORT (COBRA v6.10) - Page 5/9 Data As Of 5/9/2005 9:52:06 AM, Report Created 5/9/2005 9:52:11 AM

Department : Navy
Scenario File : \\server1\cobra-hsa\DON-0118\NAVY\DON-0118, C5, V6.10, 09MAY05.CBR
Option Pkg Name: DON-0118 (A063) Close NMCRC Baton Rouge - Navy

Base: NMCRC BATON RECURRINGCOSTS	ROUGE LA, L	A (N61940) 2007	2008	2009	2010	2011	Total	Beyond
(\$K)								
M&O								
Sustainment	0	0	0	0	0	0	0	0
Recap	0	0	0	0	0	0	0	0
BOS	0	0	0	0	0	0	0	0
Civ Salary	0	0	0	0	0	0	0	0
TRICARE	0	0	0	0	0	0	0	0
MIL PERSONNEL								
Off Salary	0	0	0	0	0	0	0	0
Enl Salary	0	0	0	0	0	0	0	0
House Allow	0	0	0	0	0	0	0	0
OTHER								
Mission Activ	0	0	0	0	0	0	0	0
Misc Recur	0	0	0	0	0	0	0	0
TOTAL RECUR	0	0	0	0	0	0	0	0
TOTAL COSTS	56	16	59	0	0	0	131	0
ONE-TIME SAVES	2006	2007	2008	2009	2010	2011	Total	
(\$K)								
CONSTRUCTION								
MILCON	0	0	0	0	0	0	0	
O&M								
1-Time Move	0	0	0	0	0	0	0	
MIL PERSONNEL								
Mil Moving	0	0	0	0	0	0	0	
OTHER								
Environmental	0	0	0	0	0	0	0	
1-Time Other	0	0	0	0	0	0	0	
TOTAL ONE-TIME	0	0	0	0	0	0	0	
RECURRINGSAVES	2006	2007	2008	2009	2010	2011	Total	Beyond
(\$K)								
FAM HOUSE OPS	0	0	0	0	0	0	0	0
O&M								
Sustainment	0	0	127	127	127	127	509	150
Recap	55	55	55	55	55	55	333	55
BOS	0	0	214	214	214	214	855	214
Civ Salary	0	0	0	0	0	0	0	0
MIL PERSONNEL								
Off Salary	62	125	125	125	125	125	687	125
Enl Salary	247	494	494	494	494	494	2,719	494
House Allow	41	41	41	41	41	41	249	41
OTHER								
Procurement	0	0	0	0	0	0	0	0
Mission Activ	0	0	0	0	0	0	0	0
Misc Recur	0	0	0	0	0	0	0	0
TOTAL RECUR	407	716	1,057	1,057	1,057	1,057	5,353	1,080
TOTAL SAVINGS	407	716	1,057	1,057	1,057	1,057	5,353	1,080

COBRA REALIGNMENT DETAIL REPORT (COBRA v6.10) - Page 6/9 Data As Of 5/9/2005 9:52:06 AM, Report Created 5/9/2005 9:52:11 AM

Department : Navy
Scenario File : \\server1\cobra-hsa\DON-0118\NAVY\DON-0118, C5, V6.10, 09MAY05.CBR
Option Pkg Name: DON-0118 (A063) Close NMCRC Baton Rouge - Navy

Base: NMCRC BATON								
ONE-TIME NET	2006	2007	2008	2009	2010	2011	Total	
(\$K)								
CONSTRUCTION	•		•	•	•	•	•	
MILCON	0	0	0	0	0	0	0	
O&M	0	0	0	•	•	0	0	
Civ Retir/RIF	0	0	0	0	0	0	0	
Civ Moving	0	0	0	0	0	0	0	
Info Tech	0	0	0	0	0	0	0	
Other	21	16	59	0	0	0	96	
MIL PERSONNEL	2.4	•	•	•	•	•	2.4	
Mil Moving	34	0	0	0	0	0	34	
OTHER	_							
HAP / RSE	0	0	0	0	0	0	0	
Environmental	0	0	0	0	0	0	0	
Misn Contract	0	0	0	0	0	0	0	
1-Time Other	0	0	0	0	0	0	0	
TOTAL ONE-TIME	56	16	59	0	0	0	131	
RECURRING NET	2006	2007	2008	2009	2010	2011	Total	Beyond
(\$K)								
FAM HOUSE OPS	0	0	0	0	0	0	0	0
O&M								
Sustainment	0	0	-127	-127	-127	-127	-509	-150
Recap	-55	-55	-55	-55	-55	-55	-333	-55
BOS	- 0	- 0	-214	-214	-214	-214	-855	-214
Civ Salary	0	0	0	0	0	0	0	0
TRICARE	0	0	0	0	0	0	0	0
MIL PERSONNEL								
Mil Salary	-310	-619	-619	-619	-619	-619	-3,406	-619
House Allow	-41	-41	-41	-41	-41	-41	-249	-41
OTHER								
Procurement	0	0	0	0	0	0	0	0
Mission Activ	0	0	0	0	0	0	0	0
Misc Recur	0	0	0	0	0	0	0	0
TOTAL RECUR	-407	-716	-1,057	-1,057	-1,057	-1,057	-5,353	-1,080
TOTAL NET COST	-351	-700	-998	-1,057	-1,057	-1,057	-5,222	-1,080

COBRA REALIGNMENT DETAIL REPORT (COBRA v6.10) - Page 7/9 Data As Of 5/9/2005 9:52:06 AM, Report Created 5/9/2005 9:52:12 AM

Department : Navy
Scenario File : \\server1\cobra-hsa\DON-0118\NAVY\DON-0118, C5, V6.10, 09MAY05.CBR
Option Pkg Name: DON-0118 (A063) Close NMCRC Baton Rouge - Navy

Base: Baton Rouge	AFRC, LA						
ONE-TIME COSTS	2006	2007	2008	2009	2010	2011	Total
(\$K)							
CONSTRUCTION							
MILCON	310	3,450	0	0	0	0	3,760
M&O							
CIV SALARY							
Civ RIFs	0	0	0	0	0	0	0
Civ Retire	0	0	0	0	0	0	0
CIV MOVING							
Per Diem	0	0	0	0	0	0	0
POV Miles	0	0	0	0	0	0	0
Home Purch	0	0	0	0	0	0	0
HHG	0	0	0	0	0	0	0
Misc	0	0	0	0	0	0	0
House Hunt	0	0	0	0	0	0	0
PPP	0	0	0	0	0	0	0
RITA	0	0	0	0	0	0	0
FREIGHT							
Packing	0	0	0	0	0	0	0
Freight	0	0	0	0	0	0	0
Vehicles	0	0	0	0	0	0	0
Unemployment	0	0	0	0	0	0	0
OTHER							
Info Tech	0	0	0	0	0	0	0
Prog Manage	0	0	0	0	0	0	0
Supt Contrac	0	0	0	0	0	0	0
Mothball	0	0	0	0	0	0	0
1-Time Move	0	0	0	0	0	0	0
MIL PERSONNEL							
MIL MOVING							
Per Diem	0	0	0	0	0	0	0
POV Miles	0	0	0	0	0	0	0
HHG	0	0	0	0	0	0	0
Misc	0	0	0	0	0	0	0
OTHER							
Elim PCS	0	0	0	0	0	0	0
OTHER							
HAP / RSE	0	0	0	0	0	0	0
Environmental	0	0	0	0	0	0	0
Misn Contract	0	0	0	0	0	0	0
1-Time Other	0	0	0	0	0	0	0
TOTAL ONE-TIME	310	3,450	0	0	0	0	3,760
	3 = 3	5,155	ŭ	ŭ	ŭ	ŭ	5,.50

COBRA REALIGNMENT DETAIL REPORT (COBRA v6.10) - Page 8/9 Data As Of 5/9/2005 9:52:06 AM, Report Created 5/9/2005 9:52:12 AM

Department : Navy
Scenario File : \\server1\cobra-hsa\DON-0118\NAVY\DON-0118, C5, V6.10, 09MAY05.CBR
Option Pkg Name: DON-0118 (A063) Close NMCRC Baton Rouge - Navy

Base: Baton Rouge	AFRC, LA							
RECURRINGCOSTS	2006	2007	2008	2009	2010	2011	Total	Beyond
(\$K)								
O&M								
Sustainment	0	71	71	71	71	71	357	71
Recap	0	33	33	33	33	33	167	33
BOS	0	0	0	0	0	0	0	0
Civ Salary	0	0	0	0	0	0	0	0
TRICARE	0	0	0	0	0	0	0	0
MIL PERSONNEL								
Off Salary	0	0	0	0	0	0	0	0
Enl Salary	0	0	0	0	0	0	0	0
House Allow	0	0	0	0	0	0	0	0
OTHER								
Mission Activ	0	0	0	0	0	0	0	0
Misc Recur	0	0	2	2	2	2	7	2
TOTAL RECUR	0	105	107	107	107	107	532	107
TOTAL COSTS	310	3,555	107	107	107	107	4,292	107
ONE-TIME SAVES	2006	2007	2008	2009	2010	2011	Total	
(\$K)								
CONSTRUCTION						_		
MILCON	0	0	0	0	0	0	0	
O&M	•	•	•		•	•	•	
1-Time Move	0	0	0	0	0	0	0	
MIL PERSONNEL						_		
Mil Moving	0	0	0	0	0	0	0	
OTHER	•	•	•	•	•	•	•	
Environmental	0	0	0	0	0	0	0	
1-Time Other	0	0	0	0	0	0	0	
TOTAL ONE-TIME	0	0	0	0	0	0	0	
RECURRINGSAVES	2006	2007	2008	2009	2010	2011	Total	Beyond
(\$K)								
FAM HOUSE OPS	0	0	0	0	0	0	0	0
O&M								
Sustainment	0	0	0	0	0	0	0	0
Recap	0	0	0	0	0	0	0	0
BOS	0	0	0	0	0	0	0	0
Civ Salary	0	0	0	0	0	0	0	0
MIL PERSONNEL								
Off Salary	0	0	0	0	0	0	0	0
Enl Salary	0	0	0	0	0	0	0	0
House Allow	0	0	0	0	0	0	0	0
OTHER								
Procurement	0	0	0	0	0	0	0	0
Mission Activ	0	0	0	0	0	0	0	0
Misc Recur	0	0	0	0	0	0	0	0
TOTAL RECUR	0	0	0	0	0	0	0	0
TOTAL SAVINGS	0	0	0	0	0	0	0	0

COBRA REALIGNMENT DETAIL REPORT (COBRA v6.10) - Page 9/9 Data As Of 5/9/2005 9:52:06 AM, Report Created 5/9/2005 9:52:12 AM

Department : Navy
Scenario File : \\server1\cobra-hsa\DON-0118\NAVY\DON-0118, C5, V6.10, 09MAY05.CBR
Option Pkg Name: DON-0118 (A063) Close NMCRC Baton Rouge - Navy

Base: Baton Rouge								
ONE-TIME NET	2006	2007	2008	2009	2010	2011	Total	
(\$K)								
CONSTRUCTION								
MILCON	310	3,450	0	0	0	0	3,760	
O&M								
Civ Retir/RIF	0	0	0	0	0	0	0	
Civ Moving	0	0	0	0	0	0	0	
Info Tech	0	0	0	0	0	0	0	
Other	0	0	0	0	0	0	0	
MIL PERSONNEL								
Mil Moving	0	0	0	0	0	0	0	
OTHER								
HAP / RSE	0	0	0	0	0	0	0	
Environmental	0	0	0	0	0	0	0	
Misn Contract	0	0	0	0	0	0	0	
1-Time Other	0	0	0	0	0	0	0	
TOTAL ONE-TIME	310	3,450	0	0	0	0	3,760	
RECURRING NET	2006	2007	2008	2009	2010	2011	Total	Beyond
(\$K)								
FAM HOUSE OPS	0	0	0	0	0	0	0	0
O&M								
Sustainment	0	71	71	71	71	71	357	71
Recap	0	33	33	33	33	33	167	33
BOS	0	0	0	0	0	0	0	0
Civ Salary	0	0	0	0	0	0	0	0
TRICARE	0	0	0	0	0	0	0	0
MIL PERSONNEL								
Mil Salary	0	0	0	0	0	0	0	0
House Allow	0	0	0	0	0	0	0	0
OTHER								
Procurement	0	0	0	0	0	0	0	0
Mission Activ	0	0	0	0	0	0	0	0
Misc Recur	0	0	2	2	2	2	7	2
TOTAL RECUR	0	105	107	107	107	107	532	107
TOTAL NET COST	310	3,555	107	107	107	107	4,292	107

COBRA TOTAL PERSONNEL SUMMARY REPORT (COBRA v6.10) Data As Of 5/9/2005 9:52:06 AM, Report Created 5/9/2005 9:52:09 AM

Department : Navy
Scenario File : \\server1\cobra-hsa\DON-0118\NAVY\DON-0118, C5, V6.10, 09MAY05.CBR
Option Pkg Name: DON-0118 (A063) Close NMCRC Baton Rouge - Navy

TOTAL	SCENARIO	POPULATION	(FY	2005,	Prior	to	BRAC	Action)	:
-------	----------	------------	-----	-------	-------	----	------	---------	---

Officers	Enlisted		11101 00		3	Civilians	
2		16			0		0
TOTAL PERSONNE	L REALIGNMENT	S, ENTIRE	E SCENARIO)):			
	2006	2007	2008	2009	2010	2011	Total
Officers	0	0	1	0	0	0	1
Enlisted	0	0	10	0	0	0	10
Students	0	0	0	0	0	0	0
Civilians	0	0	0	0	0	0	0
TOTAL	0	0	11	0	0	0	11
TOTAL SCENARIO	POSITION CHA	NGES, EN	TIRE SCENA	ARIO:			
	2006	2007	2008	2009	2010	2011	Total
Officers	-1	0	0	0	0	0	-1
Enlisted	-6	0	0	0	0	0	-6
Civilians	0	0	0	0	0	0	0
TOTAL	-7	0	0	0	0	0	-7
TOTAL SCENARIO	POPULATION (After BRA	AC Action)				
Officers	Enl			Students	3	Civ	ilians

Officers	Enlisted	Students	Civilians
1	10	0	0

COBRA PERSONNEL SUMMARY REPORT (COBRA v6.10) - Page 2 Data As Of 5/9/2005 9:52:06 AM, Report Created 5/9/2005 9:52:10 AM

Department : Navy
Scenario File : \\server1\cobra-hsa\DON-0118\NAVY\DON-0118, C5, V6.10, 09MAY05.CBR
Option Pkg Name: DON-0118 (A063) Close NMCRC Baton Rouge - Navy

			ROUGE LA,				
BASE POPULATION Officers	Enl	isted	RAC Action	Student	s	Civ	ilians
2		16			0		0
PERSONNEL REALIC		T 7\					
To Base: Baton	_		2008	2009	2010	2011	Total
Officers	0	0	1 10	0	0	0	1
Enlisted				0	0	0	10
Students Civilians	0	0 0	0 0	0	0 0	0	0
TOTAL			11	0	0		11
OTAL PERSONNEL			NMCRC BAT 2008				: Total
	2006	2007		2009			
Officers	0	0	1	0		0	1
Enlisted	0	0	10	0		0	10
Students	0	0 0 0 0	0			0	0
Civilians	0	0	0	0 0	0 0	0	0
TOTAL	0	0	11	0	0	0	11
CENARIO POSITIO				UGE LA,	LA (N6194	0)	
		2007				2011	Total
Officers	 -1		0	0		0	-1
Enlisted	-1 -6	0	0	0	0	0	-6
Civilians	0	0	0	0		0	0
TOTAL	- 7	0 0	0	0		0	-7
ASE POPULATION Officers	Enl	isted		Student	s	Civ	ilians
0		0			0		0
		-			-		-
	W EOD Det	na Davisa	A EDG IA				
PERSONNEL SUMMAN BASE POPULATION Officers	(FY 2005, P: Enl:	rior to B isted	RAC Action		S 	Civ	ilians
PERSONNEL SUMMAN BASE POPULATION Officers	(FY 2005, P: Enl:	rior to B isted	RAC Action	Student	s	Civ	ilians
ERSONNEL SUMMARASE POPULATION Officers 0 ERSONNEL REALIC	(FY 2005, P: Enl 	rior to B isted 	RAC Action	Student	S 	Civ	ilians
ERSONNEL SUMMAF ASE POPULATION Officers 0 ERSONNEL REALIC	(FY 2005, PERL CONTROL OF CONTROL	rior to E isted 0 GE LA, LA	RAC Action	Student	s 0	Civ	ilians 0
ERSONNEL SUMMAN ASE POPULATION Officers 0 ERSONNEL REALIC	(FY 2005, P: Enl 	rior to E isted 0 GE LA, LA	RAC Action	Student	s 0	Civ	ilians 0
ERSONNEL SUMMAN ASE POPULATION Officers 0 ERSONNEL REALIC From Base: NMCI	(FY 2005, PERIL CONTROL CONTRO	rior to E isted 0 GE LA, LA 2007	(N61940) 2008	Student	s 0 2010	Civ 2011	ilians 0 Total
ERSONNEL SUMMAN ASE POPULATION Officers 0 ERSONNEL REALIGHTON Base: NMCN	(FY 2005, PERL CONTROL	rior to E isted 0 GE LA, LA 2007	(N61940) 2008	2009	s 0 2010 	2011	ilians 0 Total
CRSONNEL SUMMAN USE POPULATION Officers 0 CRSONNEL REALIC TOM Base: NMCN Officers Enlisted Students	(FY 2005, PERL STATE OF THE PROOF OF T	rior to B isted 0 GE LA, LA 2007 0 0 0	(N61940) 2008 1 10 0	2009 0 0	2010 0 0	2011 0 0	ilians 0 Total 1 10 0
RESONNEL SUMMAN SE POPULATION Officers O RESONNEL REALIC OM Base: NMCN Officers Enlisted Students Civilians	(FY 2005, PERL STATE OF THE PROPERTY OF THE PR	rior to E isted 0 GE LA, LA 2007 0 0 0	(N61940) 2008 1 10 0	2009 0 0 0	2010 0 0 0 0	2011 0 0 0	ilians 0 0 Total 1 10 0
ERSONNEL SUMMAN ASE POPULATION Officers 0 ERSONNEL REALICE COM Base: NMCI	(FY 2005, PERL STATE OF THE PROOF OF T	rior to B isted 0 GE LA, LA 2007 0 0 0	(N61940) 2008 1 10 0	2009 0 0	2010 0 0	2011 0 0	ilians 0 Total 1 10 0
ERSONNEL SUMMAN ASE POPULATION Officers 0 ERSONNEL REALIC From Base: NMCH Officers Enlisted Students Civilians TOTAL	(FY 2005, P: En1 GNMENTS: RC BATON ROUG 2006 0 0 0 0	rior to E isted 0 GE LA, LA 2007 0 0 0	(N61940) 2008 1 10 0 0	2009 0 0 0	2010 0 0 0 0 0	2011 0 0 0	ilians 0 0 Total 1 10 0
ERSONNEL SUMMAN ASE POPULATION Officers 0 ERSONNEL REALIC From Base: NMCN Officers Enlisted Students Civilians TOTAL	(FY 2005, P: En1 GNMENTS: RC BATON ROUG 2006 0 0 0 0	rior to E isted 0 GE LA, LA 2007 0 0 0	(N61940) 2008 1 10 0 0	2009 0 0 0	2010 0 0 0 0 0	2011 0 0 0	ilians 0 0 Total 1 10 0
ERSONNEL SUMMAN ASE POPULATION Officers 0 ERSONNEL REALIC From Base: NMCN Officers Enlisted Students Civilians TOTAL	GNMENTS: RC BATON ROUG 2006 0 0 0 REALIGNMENT:	rior to E isted 0 GE LA, LA 0 O 0 O 0 O 0 S (Into E	(N61940) 2008 1 0 0 11 saton Rouge	2009 0 0 0 0	S 0 2010 0 0 0 0 0 0 LA):	2011 0 0 0	ilians 0 Total 1 0 0 11
ERSONNEL SUMMAN ASE POPULATION Officers 0 ERSONNEL REALIC rom Base: NMCH Officers Enlisted Students Civilians TOTAL	(FY 2005, PER ENT STATE OF THE	rior to E isted 0 GE LA, LA 2007 0	(N61940) 2008 1 10 0 11 saton Rouge 2008	2009 0 0 0 0 0	S 0 2010 0 0 0 0 0 0 0 LA):	2011 0 0 0 0	ilians 0 Total 1 0 0 11 Total
ERSONNEL SUMMAN ASE POPULATION Officers O ERSONNEL REALIC COM Base: NMCN Officers Enlisted Students Civilians TOTAL DTAL PERSONNEL	(FY 2005, PERI GINMENTS: RC BATON ROUG 2006 0 0 0 0 REALIGNMENT: 2006	rior to E isted 0 GE LA, LA 2007 0 0 0 0 0 0 0 0 0 0 0 0 0 0 0 0 0 0	(N61940) 2008 1 10 0 11 saton Rouge 2008	2009 0 0 0 0 0	2010 2010 0 0 0 0 0 1LA): 2010 	2011 0 0 0 0	Total 1 10 0 11 Total
ERSONNEL SUMMANT ASE POPULATION Officers O ERSONNEL REALICATION OFFICERS NMCNON Base: NMCNON NMCNN NMCNON NMCNON NMCNON NMCNON NMCNON NMCNON NMCNON NMCNON NMCNON	(FY 2005, PERI GIMMENTS: RC BATON ROUG 2006 0 0 0 0 REALIGNMENTS 2006 0	rior to E isted 0 GE LA, LA 2007 0 0 0 0 0 0 0 S (Into E 2007 0	(N61940) 2008 1 10 0 11 saton Rouge 2008 1	2009 0 0 0 0 0 2009 0	2010 2010 0 0 0 0 0 0 LA): 2010 0	2011 0 0 0 0 0	Total 1 10 0 11 Total 1 10 11
ERSONNEL SUMMAN ASE POPULATION Officers O ERSONNEL REALICATION OFFICERS NMCMON Base: NMCMON	(FY 2005, PERL ENL ENL ENL ENL ENL ENL ENL ENL ENL EN	rior to E isted 0 GE LA, LA 2007 0 0 0 0 0 0 0 0 0 0 0 0 0 0 0 0	(N61940) 2008 1 10 0 11 saton Rouge 2008 1 10	2009 0 0 0 0 0 AFRC, 2009 0	S 0 0 2010 0 0 0 0 LA): 2010 0 0 0	2011 0 0 0 0	Total 1 10 0 11 Total 1 10 10

COBRA PERSONNEL SUMMARY REPORT (COBRA v6.10) - Page 3 Data As Of 5/9/2005 9:52:06 AM, Report Created 5/9/2005 9:52:10 AM

Option Pkg Name: DON-0118 (A063) Close NMCRC Baton Rouge - Navy

Std Fctrs File : C:\Documents and Settings\Administrator\Desktop\COBRA 6.10\BRAC2005.SFF

BASE POPULATION (After BRAC Action) FOR: Baton Rouge AFRC, LA

Officers	Enlisted	Students	Civilians
1	10	0	0

COBRA PERSONNEL/SF/SUSTAINMENT/RECAP/BOS DELTAS REPORT (COBRA v6.10) Data As Of 5/9/2005 9:52:06 AM, Report Created 5/9/2005 9:52:10 AM

Department : Navy
Scenario File : \\server1\cobra-hsa\DON-0118\NAVY\DON-0118, C5, V6.10, 09MAY05.CBR
Option Pkg Name: DON-0118 (A063) Close NMCRC Baton Rouge - Navy

			_		
Base	Start*	P Finish*	ersonnel Change	%Change	
NMCRC BATON ROUGE LA	18	0		-100%	
Baton Rouge AFRC	0	11		0%	
TOTAL	18	11	-7	-39%	
		San	are Footage		
Base	Start		Change	%Change	Chg/Per
NMCRC BATON ROUGE LA Baton Rouge AFRC	38,694 0	0 27,304			
TOTAL	38,694	27,304	-11,390	-29%	1,627
		Base Operati	ons Support (:	2005\$)	
Base		Finish*	Change	%Change	Chg/Per
NMCRC BATON ROUGE LA	213 778	0	-213,778		
Baton Rouge AFRC	0	0	0	0%	0
TOTAL					
IOIAL	213,778	Ü	-213,778	-100%	30,540
_			nment (2005\$)		en (=
Base	Start	Finish	Change	*Change	Chg/Per
NMCRC BATON ROUGE LA				-100%	
Baton Rouge AFRC		71,522		715119%	
TOTAL	149,657		-78,135		
Base	Start		lization (2009 Change		Cha/Per
NMCRC BATON ROUGE LA Baton Rouge AFRC	55,574 0	0	-55,574 33,495	-100%	3,087
		33,493			
TOTAL	55,574	33,495	-22,079	-40%	3,154
		Sustain + R	ecap + BOS (2)	0.05\$)	
Base	Start	Finish	Change	%Change	Chg/Per
NMCRC BATON ROUGE LA				100%	
Baton Rouge AFRC		105,017			
TOTAL	419,009	105,017	-313,992	-75%	44,856
			cement Value		
Base	Start	Finish	Change		
NMCRC BATON ROUGE LA			-6,335,479		
Baton Rouge AFRC	0	3,450,013	3,450,013	0%	313,637
TOTAL	6.335 479	3,450,013	-2.885.465		
	0,000,110	5,150,015	2,303,103	100	112,200

COBRA PERSONNEL/SF/SUSTAINMENT/RECAP/BOS DELTAS REPORT (COBRA v6.10) - Page 2
Data As Of 5/9/2005 9:52:06 AM, Report Created 5/9/2005 9:52:10 AM

Department : Navy

Scenario File : \\server1\cobra-hsa\DON-0118\NAVY\DON-0118, C5, V6.10, 09MAY05.CBR

Option Pkg Name: DON-0118 (A063) Close NMCRC Baton Rouge - Navy

Std Fctrs File : C:\Documents and Settings\Administrator\Desktop\COBRA 6.10\BRAC2005.SFF

* "Start" and "Finish" values for Personnel and BOS both include the Programmed Installation Population (non-BRAC) Changes, so that only changes attributable to the BRAC action are reflected in the "Change" columns of this report.

TOTAL COBRA PERSONNEL IMPACT REPORT (COBRA v6.10) - Page 1/3 Data As Of 5/9/2005 9:52:06 AM, Report Created 5/9/2005 9:52:10 AM

Department : Navy

Scenario File : \\server1\cobra-hsa\DON-0118\NAVY\DON-0118, C5, V6.10, 09MAY05.CBR

Option Pkg Name: DON-0118 (A063) Close NMCRC Baton Rouge - Navy

Std Fctrs File : C:\Documents and Settings\Administrator\Desktop\COBRA 6.10\BRAC2005.SFF

	Rate	2006	2007	2008	2009	2010	2011	Total
CIVILIAN POSITIONS REALIGNIN		-	0	0	0	-	0	0
Early Retirement*	8.10%			0	-	-	0	-
Regular Retirement*		0		0	0		0	0
Civilian Turnover*		0	0	0	0	-	0	0
Civs Not Moving (RIFs)*				0	0		0	0
Civilians Moving (the rema		0	0	0	0	0	0	0
Civilian Positions Availab	le	0	0	0	0	0	0	0
CIVILIAN POSITIONS ELIMINATED			0	0	0	0	0	0
Early Retirement	8.10%	0	0	0	0	0	0	0
Regular Retirement	1.67%	0	0	0	0	0	0	0
Civilian Turnover	9.16%	0	0	0	0	0	0	0
Civs Not Moving (RIFs)*			0	0	0	0	0	0
Priority Placement#	39.97%	0	0	0	0	0	0	0
Civilians Available to Mov	е	0	0	0	0	0	0	0
Civilians Moving		0	0	0	0	0	0	0
Civilian RIFs (the remaind	er)	0	0	0	0	0	0	0
CIVILIAN POSITIONS REALIGNIN	G IN	0	0	0	0	0	0	0
Civilians Moving		0	0	0	0	0	0	0
New Civilians Hired		0	0	0	0	0	0	0
Other Civilian Additions		0	0	0	0	0	0	0
TOTAL CIVILIAN EARLY RETIREM	ENTS	0	0	0	0	0	0	0
TOTAL CIVILIAN RIFS		0	0	0	0	0	0	0
TOTAL CIVILIAN PRIORITY PLAC	EMENTS#	0	0	0	0	0	0	0
TOTAL CIVILIAN NEW HIRES		0	0	0	0	0	0	0

^{*} Early Retirements, Regular Retirements, Civilian Turnover, and Civilians Not Willing to Move are not applicable for moves under fifty miles.

[#] Not all Priority Placements involve a Permanent Change of Station. The rate of PPP placements involving a PCS is 50.70%

COBRA PERSONNEL IMPACT REPORT (COBRA v6.10) - Page 2/3 Data As Of 5/9/2005 9:52:06 AM, Report Created 5/9/2005 9:52:10 AM

Department : Navy

Scenario File : \\server1\cobra-hsa\DON-0118\NAVY\DON-0118, C5, V6.10, 09MAY05.CBR

Option Pkg Name: DON-0118 (A063) Close NMCRC Baton Rouge - Navy

Std Fctrs File : C:\Documents and Settings\Administrator\Desktop\COBRA 6.10\BRAC2005.SFF

Base: NMCRC BATON ROUGE LA, 1	LA (N6194	10)Rate	2006	2007	2008	2009	2010	2011	Total
CIVILIAN POSITIONS REALIGNING	G OUT	0	0	0	0	0	0	0	
Early Retirement*	8.10%	-	0	0	0	0	0	0	
Regular Retirement*	1.67%		0	0	0	0	0	0	
Civilian Turnover*	9.16%	0	0	0	0	0	0	0	
Civs Not Moving (RIFs) *	6.00%	0	0	0	0	0	0	0	
Civilians Moving (the remai	inder)	0	0	0	0	0	0	0	
Civilian Positions Availab	le	0	0	0	0	0	0	0	
CIVILIAN POSITIONS ELIMINATE	0	0	0	0	0	0	0		
Early Retirement	8.10%	0	0	0	0	0	0	0	
Regular Retirement	1.67%	0	0	0	0	0	0	0	
Civilian Turnover	9.16%	0	0	0	0	0	0	0	
Civs Not Moving (RIFs)*	6.00%	0	0	0	0	0	0	0	
Priority Placement#	39.97%	0	0	0	0	0	0	0	
Civilians Available to Move	9	0	0	0	0	0	0	0	
Civilians Moving		0	0	0	0	0	0	0	
Civilian RIFs (the remainde	er)	0	0	0	0	0	0	0	
CIVILIAN POSITIONS REALIGNING	3 IN	0	0	0	0	0	0	0	
Civilians Moving		0	0	0	0	0	0	0	
New Civilians Hired		0	0	0	0	0	0	0	
Other Civilian Additions		0	0	0	0	0	0	0	
TOTAL CIVILIAN EARLY RETIRMEN	NTS	0	0	0	0	0	0	0	
TOTAL CIVILIAN RIFS		0	0	0	0	0	0	0	
TOTAL CIVILIAN PRIORITY PLACE	EMENTS#	0	0	0	0	0	0	0	
TOTAL CIVILIAN NEW HIRES		0	0	0	0	0	0	0	

^{*} Early Retirements, Regular Retirements, Civilian Turnover, and Civilians Not Willing to Move are not applicable for moves under fifty miles.

[#] Not all Priority Placements involve a Permanent Change of Station. The rate of PPP placements involving a PCS is 50.70%

COBRA PERSONNEL IMPACT REPORT (COBRA v6.10) - Page 3/3 Data As Of 5/9/2005 9:52:06 AM, Report Created 5/9/2005 9:52:10 AM

Department : Navy

Scenario File : \\server1\cobra-hsa\DON-0118\NAVY\DON-0118, C5, V6.10, 09MAY05.CBR

Option Pkg Name: DON-0118 (A063) Close NMCRC Baton Rouge - Navy

Std Fctrs File : C:\Documents and Settings\Administrator\Desktop\COBRA 6.10\BRAC2005.SFF

Base: Baton Rouge AFRC, LA	Rate	2006	2007	2008	2009	2010	2011	Total
CIVILIAN POSITIONS REALIGNIN		-	0	0	•	-	0	0
2	8.10%		0	-	0	0	-	0
Regular Retirement*			0	0	0	-	0	0
	9.16%		-	0	0	0	0	0
Civs Not Moving (RIFs)*	6.00%	0	0	0	0	0	0	0
Civilians Moving (the rema	inder)	0	0	0	0	0	0	0
Civilian Positions Availab	0	0	0	0	0	0	0	
CIVILIAN POSITIONS ELIMINATE	0	0	0	0	0	0	0	
Early Retirement	8.10%	0	0	0	0	0	0	0
Regular Retirement	1.67%	0	0	0	0	0	0	0
Civilian Turnover	9.16%	0	0	0	0	0	0	0
Civs Not Moving (RIFs)*	6.00%	0	0	0	0	0	0	0
Priority Placement#			0	0	0	0	0	0
Civilians Available to Mov	е	0	0	0	0	0	0	0
Civilians Moving		0	0	0	0	0	0	0
Civilian RIFs (the remaind	er)	0	0	0	0	0	0	0
CIVILIAN POSITIONS REALIGNIN	G IN	0	0	0	0	0	0	0
Civilians Moving		0	0	0	0	0	0	0
New Civilians Hired		0	0	0	0	0	0	0
Other Civilian Additions		0	0	0	0	0	0	0
TOTAL CIVILIAN EARLY RETIRME	NTS	0	0	0	0	0	0	0
TOTAL CIVILIAN RIFS		0	0	0	0	0	0	0
TOTAL CIVILIAN PRIORITY PLAC	EMENTS#	0	0	0	0	0	0	0
TOTAL CIVILIAN NEW HIRES		0	0	0	0	0	0	0

^{*} Early Retirements, Regular Retirements, Civilian Turnover, and Civilians Not Willing to Move are not applicable for moves under fifty miles.

[#] Not all Priority Placements involve a Permanent Change of Station. The rate of PPP placements involving a PCS is 50.70%

COBRA NET PRESENT VALUES REPORT (COBRA v6.10) Data As Of 5/9/2005 9:52:06 AM, Report Created 5/9/2005 9:52:11 AM

Department : Navy
Scenario File : \\server1\cobra-hsa\DON-0118\NAVY\DON-0118, C5, V6.10, 09MAY05.CBR
Option Pkg Name: DON-0118 (A063) Close NMCRC Baton Rouge - Navy

 ${\tt Std \ Fctrs \ File : C:\Documents \ and \ Settings\Administrator\Desktop\COBRA \ 6.10\BRAC2005.SFF}$

Year	Cost(\$)	Adjusted Cost(\$)	NPV(\$)
2006	-40,550	-39,994	-39,994
2007	2,854,473	2,738,648	2,698,654
2008	-891,674	-832,191	1,866,463
2009	-950,664	-863,080	1,003,383
2010	-950,664	-839,572	163,811
2011	-950,664	-816,704	-652,893
2012	-973,111	-813,218	-1,466,111
2013	-973,111	-791,068	-2,257,179
2014	-973,111	-769,521	-3,026,700
2015	-973,111	-748,562	-3,775,262
2016	-973,111	-728,173	-4,503,435
2017	-973,111	-708,339	-5,211,775
2018	-973,111	-689,046	-5,900,821
2019	-973,111	-670,278	-6,571,099
2020	-973,111	-652,022	-7,223,121
2021	-973,111	-634,262	-7,857,383
2022	-973,111	-616,987	-8,474,370
2023	-973,111	-600,182	-9,074,552
2024	-973,111	-583,834	-9,658,386
2025	-973,111	-567,932	-10,226,318

COBRA SUSTAINMENT/RECAP/BOS/HOUSING CHANGE REPORT (COBRA v6.10) Data As Of 5/9/2005 9:52:06 AM, Report Created 5/9/2005 9:52:10 AM

Department : Navy
Scenario File : \\server1\cobra-hsa\DON-0118\NAVY\DON-0118, C5, V6.10, 09MAY05.CBR
Option Pkg Name: DON-0118 (A063) Close NMCRC Baton Rouge - Navy

 ${\tt Std \ Fctrs \ File : C:\Documents \ and \ Settings \ Administrator \ Desktop \ COBRA \ 6.10 \ BRAC2005.SFF}$

Net Change(\$K)	2006	2007	2008	2009	2010	2011	Total	Beyond
Sustain Change	0	71	-56	-56	-56	-56	-151	-78
Recap Change	-55	-22	-22	-22	-22	-22	-166	-22
BOS Change	- 0	- 0	-214	-214	-214	-214	-855	-214
Housing Change	0	0	0	0	0	0	0	0
TOTAL CHANGES	-56	49	-291	-291	-291	-291	-1,173	-314
NMCRC BATON ROUGE L	A, LA (N619	940)						
Net Change(\$K)	2006	2007	2008	2009	2010	2011	Total	Beyond
Sustain Change		0	 -127	 -127	 -127	 -127	-509	-150
Recap Change	-55	-55	-55	-55	-55	-55	-333	-55
BOS Change	-0	-0	-214	-214	-214	-214	-855	-214
Housing Change	0	0	0	0	0	0	0	0
TOTAL CHANGES	-56	-56	-396	-396	-396	-396	-1,698	-419
Baton Rouge AFRC, Li	A							
Net Change(\$K)	2006	2007	2008	2009	2010	2011	Total	Beyond
Sustain Change		 71	 71	71	 71	 71	 357	71
Recap Change	0	33	33	33	33	33	167	33
BOS Change	0	0	0	0	0	0	0	0
Housing Change	0	0	0	0	0	0	0	0
TOTAL CHANGES	0	105	105	105	105	105	525	105

COBRA ECONOMIC IMPACT REPORT (COBRA v6.10) Data As Of 5/9/2005 9:52:06 AM, Report Created 5/9/2005 9:52:09 AM

Department : Navy
Scenario File : \\server1\cobra-hsa\DON-0118\NAVY\DON-0118, C5, V6.10, 09MAY05.CBR
Option Pkg Name: DON-0118 (A063) Close NMCRC Baton Rouge - Navy

 ${\tt Std \ Fctrs \ File : C:\Documents \ and \ Settings \ Administrator \ Desktop \ COBRA \ 6.10 \ BRAC2005.SFF}$

NMCRC BATON ROUGE	LA, LA (N	51940)					
	2006	2007	2008	2009	2010	2011	Total
Jobs Gained-Mil	0	0	0	0	0	0	0
Jobs Lost-Mil	7	0	11	0	0	0	18
NET CHANGE-Mil	-7	0	-11	0	0	0	-18
Jobs Gained-Civ	0	0	0	0	0	0	0
Jobs Lost-Civ	0	0	0	0	0	0	0
NET CHANGE-Civ	0	0	0	0	0	0	0
Jobs Gained-Stu	0	0	0	0	0	0	0
Jobs Lost-Stu	0	0	0	0	0	0	0
NET CHANGE-Stu	0	0	0	0	0	0	0
Baton Rouge AFRC,	LA						
, , , , , , , , , , , , , , , , , , ,		2007	2008	2009	2010	2011	Total
Jobs Gained-Mil	0	0	11	0	0	0	11
Jobs Lost-Mil	0	0	0	0	0	0	0
NET CHANGE-Mil	0	0	11	0	0	0	11
Jobs Gained-Civ	0	0	0	0	0	0	0
Jobs Lost-Civ	0	0	0	0	0	0	0
NET CHANGE-Civ	0	0	0	0	0	0	0
Jobs Gained-Stu	0	0	0	0	0	0	0
Jobs Lost-Stu	0	0	0	0	0	0	0
NET CHANGE-Stu	0	0	0	0	0	0	0

COBRA INPUT DATA REPORT (COBRA v6.10) Data As Of 5/9/2005 9:52:06 AM, Report Created 5/9/2005 9:52:09 AM

Department : Navy

Scenario File : \\server1\cobra-hsa\DON-0118\NAVY\DON-0118, C5, V6.10, 09MAY05.CBR

Option Pkg Name: DON-0118 (A063) Close NMCRC Baton Rouge - Navy

Std Fctrs File : C:\Documents and Settings\Administrator\Desktop\COBRA 6.10\BRAC2005.SFF

INPUT SCREEN ONE - GENERAL SCENARIO INFORMATION

Model Year One : FY 2006

Model does Time-Phasing of Construction/Shutdown: No

Base Name, ST (Code) Strategy:

NMCRC BATON ROUGE LA, LA (N61940) Closes in FY 2008

Baton Rouge AFRC, LA Realignment

INPUT SCREEN TWO - DISTANCE TABLE

(Only shows distances where personnel or equipment are moving)

Point A: Point B: Distance:
----NMCRC BATON ROUGE LA, LA (N61940) Baton Rouge AFRC, LA 3 mi

INPUT SCREEN THREE - MOVEMENT TABLE

Transfers from NMCRC BATON ROUGE LA, LA (N61940) to Baton Rouge AFRC, LA

	2006	2007	2008	2009	2010	2011
Officer Positions:	0	0	1	0	0	0
Enlisted Positions:	0	0	10	0	0	0
Civilian Positions:	0	0	0	0	0	0
Student Positions:	0	0	0	0	0	0
NonVeh Missn Eqpt(tons):	0	0	27	0	0	0
Suppt Eqpt (tons):	0	0	2	0	0	0
Military Light Vehicles:	0	0	20	0	0	0
Heavy/Special Vehicles:	0	0	0	0	0	0

INPUT SCREEN FOUR - STATIC BASE INFORMATION

Name: NMCRC BATON ROUGE LA, LA (N61940)

Total Officer Employees:

Total Enlisted Employees:	16	Total Sustai	inment(\$K	(Year):	150
Total Student Employees:	0	Sustain Payr	coll (\$K/	Year):	0
Total Civilian Employees:	0	BOS Non-Payr	coll (\$K/	Year):	214
Accomp Mil not Receiving BA	AH: 0.0%	BOS Payroll	(\$K/Year	·):	0
Officer Housing Units Avail	.: 0	Family Housi	ing (\$K/Y	(ear):	0
Enlisted Housing Units Avai	11: 0	Installation	n PRV(\$K)	:	6,335
Starting Facilities(KSF):	39	Svc/Agcy Rec	cap Rate	(Years):	114
Officer BAH (\$/Month):	1,119	Homeowner As	ssistance	Program	: No
Enlisted BAH (\$/Month):	779				
Civ Locality Pay Factor:	1.109	TRICARE	In-Pat		
Area Cost Factor:	0.92		Admits	Visits	Prescrip
Per Diem Rate (\$/Day):	121	CostFactor	0.00	0.00	0.00
Freight Cost (\$/Ton/Mile):	0.48	Actv MTF	0	0	0
Vehicle Cost (\$/Lift/Mile):	4.84	Actv Purch	0	0	
Latitude:	30.533200	Retiree	0	0	0
Longitude:	-91.178620	Retiree65+	0	0	0

2 Base Service (for BOS/Sust): Navy

COBRA INPUT DATA REPORT (COBRA v6.10) - Page 2 Data As Of 5/9/2005 9:52:06 AM, Report Created 5/9/2005 9:52:09 AM

Department : Navy

Scenario File : \\server1\cobra-hsa\DON-0118\NAVY\DON-0118, C5, V6.10, 09MAY05.CBR

Option Pkg Name: DON-0118 (A063) Close NMCRC Baton Rouge - Navy

Std Fctrs File : C:\Documents and Settings\Administrator\Desktop\COBRA 6.10\BRAC2005.SFF

INPUT SCREEN FOUR - STATIC BASE INFORMATION

Name: Baton Rouge AFRC, LA

Total Officer Employees: 0	Base Service (for BOS/Sust): Army
Total Enlisted Employees: 0	Total Sustainment (\$K/Year):
Total Student Employees: 0	Sustain Payroll (\$K/Year):
Total Civilian Employees: 0	BOS Non-Payroll (\$K/Year):
Accomp Mil not Receiving BAH: 0.0%	BOS Payroll (\$K/Year):
Officer Housing Units Avail: 0	Family Housing (\$K/Year):
Enlisted Housing Units Avail: 0	Installation PRV(\$K):
Starting Facilities (KSF): 0	Svc/Agcy Recap Rate (Years): 103
Officer BAH (\$/Month): 1,119	Homeowner Assistance Program: No
Enlisted BAH (\$/Month): 779	3
Civ Locality Pay Factor: 1.000	TRICARE In-Pat Out-Pat
Area Cost Factor: 0.92	Admits Visits Prescrip
Per Diem Rate (\$/Day): 0	CostFactor 0.00 0.00 0.00
Freight Cost (\$/Ton/Mile): 0.33	Actv MTF 0 0
Vehicle Cost (\$/Lift/Mile): 0.00	Acty Purch 0 0
Latitude: 0.000000	Retiree 0 0
Longitude: 0.000000	Retiree65+ 0 0 0

INPUT SCREEN FIVE - DYNAMIC BASE INFORMATION

Name:	NMCRC	BATON	ROUGE	LА,	LА	(N6194)	10)				
					200	6	2007	2008	2009	2010	2011

	2000	2007	2000	2000	2010	2011
1-Time Unique Cost (\$K):	0	0	0	0	0	0
1-Time Unique Save (\$K):	0	0	0	0	0	0
1-Time Moving Cost (\$K):	0	0	40	0	0	0
1-Time Moving Save (\$K):	0	0	0	0	0	0
Env Non-MilCon Reqd(\$K):	0	0	0	0	0	0
Activ Mission Cost (\$K):	0	0	0	0	0	0
Activ Mission Save (\$K):	0	0	0	0	0	0
Misn Contract Start(\$K):	0	0	0	0	0	0
Misn Contract Term (\$K):	0	0	0	0	0	0
Supt Contract Term (\$K):	0	0	0	0	0	0
Misc Recurring Cost(\$K):	0	0	0	0	0	0
Misc Recurring Save(\$K):	0	0	0	0	0	0
One-Time IT Costs (\$K):	0	0	0	0	0	0
Construction Schedule(%):	0%	0왕	0%	0%	0%	0%
Shutdown Schedule (%):	0 %	0 %	100%	0 %	0%	0%
Misn Milcon Avoidnc(\$K):	0	0	0	0	0	0
Procurement Avoidnc(\$K):	0	0	0	0	0	0
MTF Closure Action:	None Fac	c ShDn(KS	F):	39	FH ShDn:	0.000%

COBRA INPUT DATA REPORT (COBRA v6.10) - Page 3 Data As Of 5/9/2005 9:52:06 AM, Report Created 5/9/2005 9:52:09 AM

Department : Navy

Scenario File : \\server1\cobra-hsa\DON-0118\NAVY\DON-0118, C5, V6.10, 09MAY05.CBR

Option Pkg Name: DON-0118 (A063) Close NMCRC Baton Rouge - Navy

Std Fctrs File : C:\Documents and Settings\Administrator\Desktop\COBRA 6.10\BRAC2005.SFF

INPUT SCREEN FIVE - DYNAMIC BASE INFORMATION

Name: Baton Rouge AFRC, LA

	2006	2007	2008	2009	2010	2011
1-Time Unique Cost (\$K):	0	0	0	0	0	0
1-Time Unique Save (\$K):	0	0	0	0	0	0
1-Time Moving Cost (\$K):	0	0	0	0	0	0
1-Time Moving Save (\$K):	0	0	0	0	0	0
Env Non-MilCon Reqd(\$K):	0	0	0	0	0	0
Activ Mission Cost (\$K):	0	0	0	0	0	0
Activ Mission Save (\$K):	0	0	0	0	0	0
Misn Contract Start(\$K):	0	0	0	0	0	0
Misn Contract Term (\$K):	0	0	0	0	0	0
Supt Contract Term (\$K):	0	0	0	0	0	0
Misc Recurring Cost(\$K):	0	0	2	2	2	2
Misc Recurring Save(\$K):	0	0	0	0	0	0
One-Time IT Costs (\$K):	0	0	0	0	0	0
Construction Schedule(%):	0%	100%	0%	0%	0%	0%
Shutdown Schedule (%):	0%	0%	0%	0%	0%	0%
Misn Milcon Avoidnc(\$K):	0	0	0	0	0	0
Procurement Avoidnc(\$K):	0	0	0	0	0	0
MTF Closure Action:	None Fa	c ShDn(KSF)):	0 F	H ShDn:	0.000%

INPUT SCREEN SIX - BASE PERSONNEL INFORMATION

Name: NMCRC BATON ROUGE LA, LA (N61940)

	2006	2007	2008	2009	2010	2011
Off Scenario Change:	-1	0	0	0	0	0
Enl Scenario Change:	-6	0	0	0	0	0
Civ Scenario Change:	0	0	0	0	0	0
Off Prog nonBRAC Change:	0	0	0	0	0	0
Enl Prog nonBRAC Change:	0	0	0	0	0	0
Civ Prog nonBRAC Change:	0	0	0	0	0	0
Stu Prog nonBRAC Change:	0	0	0	0	0	0
Prog FH Privatization:	0%	0%	0%	0%	0%	0%

INPUT SCREEN SEVEN - BASE MILITARY CONSTRUCTION INFORMATION

Name: Baton Rouge AFRC, LA

FAC	UM	New MilCon	Rehab MilCon	TotCost(\$K)	FPG Con CF	FPG Sust CF
1714	SF	12,474	0 Default	0	137.77	4.15
2141	SF	7,300	0 Default	0	144.86	3.01
4423	SF	30	0 Default	0	122.74	5.17
4421	SF	7,500	0 Default	0	75.98	2.06

COBRA INPUT DATA REPORT (COBRA v6.10) - Page 4 Data As Of 5/9/2005 9:52:06 AM, Report Created 5/9/2005 9:52:09 AM

Department : Navy

Scenario File : \\server1\cobra-hsa\DON-0118\NAVY\DON-0118, C5, V6.10, 09MAY05.CBR

Option Pkg Name: DON-0118 (A063) Close NMCRC Baton Rouge - Navy

Std Fctrs File : C:\Documents and Settings\Administrator\Desktop\COBRA 6.10\BRAC2005.SFF

STANDARD FACTORS SCREEN ONE - PERSONNEL

SF File Descrip:

Perc Officers Accompanied:	72.00%	Priority Placement Program:	39.97%
Perc Enlisted Accompanied:	55.00%	PPP Actions Involving PCS:	50.70%
Officer Salary(\$/Year):	124,971.93	Civilian PCS Costs (\$):	35,496.00
Enlisted Salary(\$/Year):	82,399.09	Home Sale Reimburse Rate:	10.00%
Civilian Salary(\$/Year):	59,959.18	Max Home Sale Reimburs(\$):	50,000.00
Avg Unemploy Cost(\$/Week):	272.90	Home Purch Reimburse Rate:	5.00%
Unemployment Eligibility (We	eks): 16	Max Home Purch Reimburs(\$):	25,000.00
Civilians Not Willing To Mo	ve: 6.00%	Civilian Homeowning Rate:	68.40%
Civilian Turnover Rate:	9.16%	HAP Home Value Reimburse Rat	e: 13.46%
Civilian Early Retire Rate:	8.10%	HAP Homeowner Receiving Rate	18.44%
Civilian Regular Retire Rat	e: 1.67%	RSE Home Value Reimburse Rat	e: 0.00%
Civilian RIF Pay Factor:	86.32%	RSE Homeowner Receiving Rate	e: 0.00%
Civ Early Retire Pay Factor	: 18.03%		

STANDARD FACTORS SCREEN TWO - FACILITIES

	Ar	my	Navy	Air Force	Marines
Service Sustainment Rate	87.	00%	93.00%	92.00%	97.00%
Unit Cost Adjustment (BOS)	10332.	00	8879.00	3032.00	3904.00
Program Management Factor:	10.00	MilCon	Site Pre	ep Cost (\$/SF):	0.74
Mothball (Close) (\$/SF):	0.18	MilCon	Continge	ency Plan Rate:	5.00%
Mothball (Deac/Realn) (\$/SF):	0.45	MilCon	Design B	Rate (Medical):	13.00%
Rehab vs. MilCon (Default):	47.00%	MilCon	Design B	Rate (Other):	9.00%
Rehab vs. MilCon (Red):	64.00%	MilCon	SIOH Rat	te:	6.00%
Rehab vs. MilCon (Amber):	29.00%	Discou	nt Rate i	for NPV/Payback	: 2.80%

STANDARD FACTORS SCREEN THREE - TRANSPORTATION

Material/Assigned Mil (Lb):	710	Storage-In-Transit (\$/Pers): 373.76
HHG Per Off Accomp (Lb):	15,290.00	POV Reimburse(\$/Mile): 0.20
HHG Per Enl Accomp (Lb):	9,204.00	Air Transport (\$/Pass Mile): 0.20
HHG Per Off Unaccomp (Lb):	13,712.00	IT Connect (\$/Person): 200.00
HHG Per Enl Unaccomp (Lb):	6,960.00	Misc Exp(\$/Direct Employee): 1,000.00
HHG Per Civilian (Lb):	18,000.00	Avg Mil Tour Length (Months): 30.02
Total HHG Cost (\$/100Lb):	8.78	One-Time Off PCS Cost(\$): 10,477.58
Equip Pack & Crate(\$/Ton):	180.67	One-Time Enl PCS Cost(\$): 3,998.52

COBRA INPUT DATA REPORT (COBRA v6.10) - Page 5 Data As Of 5/9/2005 9:52:06 AM, Report Created 5/9/2005 9:52:09 AM

Department : Navy

Scenario File : \\server1\cobra-hsa\DON-0118\NAVY\DON-0118, C5, V6.10, 09MAY05.CBR

Option Pkg Name: DON-0118 (A063) Close NMCRC Baton Rouge - Navy

Std Fctrs File : C:\Documents and Settings\Administrator\Desktop\COBRA 6.10\BRAC2005.SFF

FOOTNOTES FOR SCREEN ONE

Close NMCRC Baton Rouge, AL and relocate to AFRC Baton Rouge, AL. The Marine Corps moves to the new AFRC in 2008; Navy staff is eliminated in 2006

Time Phasing: We do not use automatic time phasing. This is necessary in order for us to match the Army's approach to COBRA runs for this joint reserve center.

Errors: There are errors reported that are an artifact of the way COBRA handles time phasing (This may include personnel movement messages). These are not really errors. The Overhead/Sustainment message is related to introduction of a new (currently non-existent) reserve center as a destination. The results are not affected.

FOOTNOTES FOR SCREEN THREE

Only the Marine Corps staff is moving

FOOTNOTES FOR SCREEN FOUR

The Army did not enter BAH for their sites. If we leave the Army BAH blank there are false saving calculated for moving to the Army site. We enter the BAH costs from the nearest Navy reserve center.

FOOTNOTES FOR SCREEN FIVE

The recuring costs at AFRC are 23% of the reported Army recurring BOS cost

FOOTNOTES FOR SCREEN SIX

The eliminations are the Navy personnel

SCENARIO ERROR REPORT (COBRA v6.10) Data As Of 5/9/2005 9:52:06 AM, Report Created 5/9/2005 9:52:09 AM

Department : Navy

Scenario File : \\server1\cobra-hsa\DON-0118\NAVY\DON-0118, C5, V6.10, 09MAY05.CBR

Option Pkg Name: DON-0118 (A063) Close NMCRC Baton Rouge - Navy

Std Fctrs File : C:\Documents and Settings\Administrator\Desktop\COBRA 6.10\BRAC2005.SFF

SCENARIO DATA:

NMCRC BATON ROUGE LA's Milcon time-phasing adds up to 0%. Baton Rouge AFRC's Shutdown time-phasing adds up to 0%.

OVERHEAD/SUSTAINMENT:

Baton Rouge AFRC had a Sustainment budget of \$0K with 0 SF of facities.

Economic Impact Report

This report depicts the economic impact of the following Scenarios:

DON-0118: Close NMCRC Baton Rouge

The data in this report is rolled up by Region of Influence

ECONOMIC IMPACT DATA

Scenario: All Selected (see title page)

Economic Region of Influence(ROI): Baton Rouge, LA Metropolitan Statistical Area

Base: All Bases Action: All Actions

Overall Economic Impact of Proposed BRAC-05 Action:

ROI Population (2002):

ROI Employment (2002):

Authorized Manpower (2005):

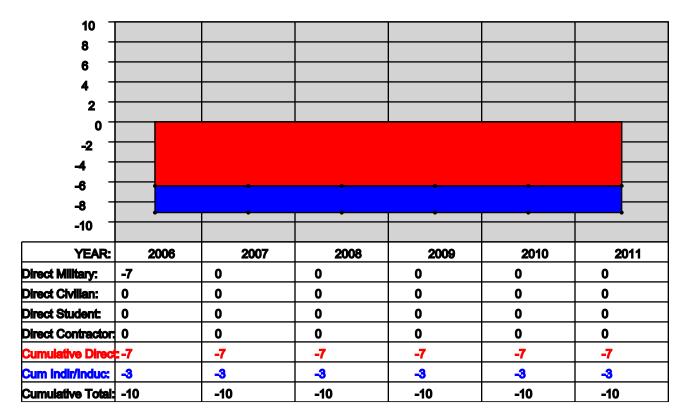
Authorized Manpower(2005) / ROI Employment(2002):

Total Estimated Job Change:

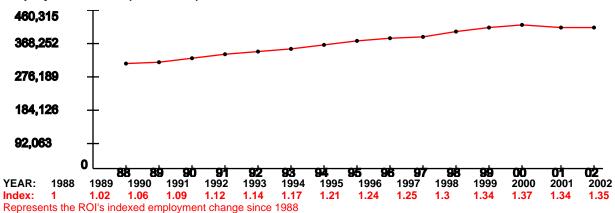
Total Estimated Job Change / ROI Employment(2002):

-0%

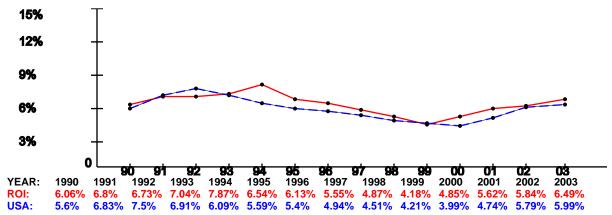
Cumulative Job Change (Gain/Loss) Over Time:



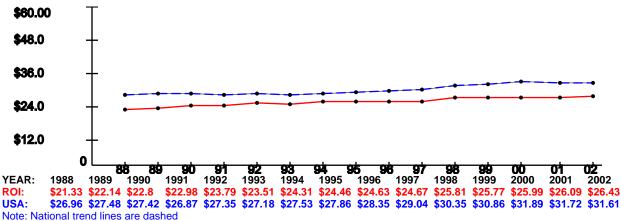
Employment Trend (1988-2002)



Unemployment Percentage Trend (1990-2003)



Per Capita Income x \$1,000 (1988-2002)



Deliberative Document - For Discussion Purposes Only - Do Not Release Under FOIA Page 3

This document may contain information protected from disclosure by public law, regulations or orders.

NAVMARCORESCEN_BATON_ROUGE_LA, LA

Demographics

The following tables provide a short description of the area near the installation/activity. NAVMARCORESCEN_BATON_ROUGE_LA is 57.67 miles from Lafayette, LA, the nearest city with a population of 100,000 or more. The nearest metropolitan statistical area (MSA) is

MSA	Population
Baton Rouge, LA MSA	526,267

The following entities comprise the military housing area (MHA):

County/City	Population
East Baton Rouge	412852
Iberville	33320
Livingston	91814
West Baton Rouge	21601
Total	559,587

Child Care

This attribute captures the number of nationally accredited child-care centers within the local community: 56

Cost of Living

Cost of Living provides a relative measure of cost of living in the local community. General Schedule (GS) Locality pay provides a relative scale to compare local salaries with government salaries and Basic Allowance for Housing (BAH) is an indicator of the local rental market. Instate tuition is an indicator of the support provided by the state for active duty family members to participate in higher-level education opportunities. For median household income and house value, the basis of the data (either MSA or number of counties in the MHA or the county of the installation) is indicated.

Median Household Income	(US Avg \$41,994)	\$38,438	Basis:
Median House Value	(US Avg \$119,600)	\$98,500	MSA
GS Locality Pay	("Rest of US" 10.9%)	10.9%	
O-3 with Dependents BAH R	\$1,119		
In-state Tuition for Family Member		Yes	
In-state Tuition Continues if Member PCSs Out of State		Yes	

Education

This attribute defines the population in local school districts and identifies capacity. The pupil/teacher ratio, graduation rate, and composite SAT I/ACT scores provide a relative quality

DRAFT DELIBERATIVE DOCUMENT - FOR DISCUSSION PURPOSES ONLY - NOT RELEASABLE UNDER FOIA

This document may contain information protected from disclosure by public law, regulations or orders. indicator of education. This attribute also attempts to give communities credit for the potential intellectual capital they provide.

NOTE: "MFR"--means a Memorandum For Record is on file at the installation/activity/agency to document problems in obtaining the required information. Reasons for not being able to obtain information may be that the school district refused to provide the information or the school district does not use or track the information. For each entry, the number of school districts for which data are available of the total number of school districts reported, and the number of MFRs is indicated.

		Basis
School District(s) Capacity		0 of 5
		districts, 5
		MFRs
Students Enrolled	83,441	5 of 5
	,	districts
Average Pupil/Teacher Ratio	13.4:1	5 of 5
11voluge 1 upil/ 1 eucher reacto	13.1.1	districts
High School Students Enrolled	18,606	4 of 5
Titgh behoof students Emoned	10,000	districts, 1
		MFR
Average High School Graduation Rate (US Avg 67.3%)	87.5%	3 of 5
Average riigh school Graduation Rate (OS Avg 07.570)	07.570	districts, 2
		MFRs
Average Composite SAT I Score (US Avg 1026)		0 of 5
Tiverage composite sixi i score (65 iivg 1020)		districts, 5
		MFRs
Average ACT Score (US Avg 20.8)	20	5 of 5
(05 11 vg 20.0)	20	districts
Available Graduate/PhD Programs	3	
Available Colleges and/or Universities	4	
	-	
Available Vocational and/or Technical Schools	40	

Employment

Unemployment and job growth rates provide an indicator of job availability in the local community. National rates from the Bureau of Labor Statistics are also provided. For each entry, the basis of the data (either MSA or number of counties in the MHA or the county of the installation) is indicated.

The unemployment rates for the last five years:

	1999	2000	2001	2002	2003
Local Data	4.0%	4.6%	5.4%	5.6%	6.2%
National	4.2%	4.0%	4.7%	5.8%	6.0%
Basis:	MSA	MSA	MSA	MSA	MSA

The annual job growth rate for the last five-years:

	1999	2000	2001	2002	2003
Local Data	3.1%	.0%	-3.6%	.4%	2.6%
National	1.5%	2.4%	.03%	31%	.86%

DRAFT DELIBERATIVE DOCUMENT - FOR DISCUSSION PURPOSES ONLY - NOT RELEASABLE UNDER FOIA

This document may contain information protected from disclosure by public law, regulations or orders.

This accumen	и тиу сониин туо	munon protecteu j	rom aisciosare by p	ubiic iuw, reguiuiib	ns or oracis.	
Basis:	MSA	MSA	MSA	MSA	MSA	

Housing

This attribute provides an indication of availability of housing, both sales and rental, in the local community. Note: According to the 2000 Census, Vacant Sale and Vacant Rental Units do not equal total Vacant Housing Units. Vacant housing units may also include units that are vacant but not on the market for sale or rent. For each entry, the basis of the data (either MSA or number of counties in the MHA or the county of the installation) is indicated.

Total Vacant Housing Units	19,478	ъ.
Vacant Sale Units	3,084	Basis: MSA
Vacant Rental Units	8,251	1715/1

Medical Providers

This attribute provides an indicator of availability of medical care for military and DoD civilians in the local community. The table reflects the raw number of physicians/beds and ratio of physicians/beds to population. The basis of the data (either MSA or number of counties in the MHA or the county of the installation) is indicated.

	# Physicians	# Beds	Population	
Local Community	1,203	1,467	526,267	Basis:
Ratio	1:437	1:359		MSA
National Ratio (2003)	1:421.2	1:373.7		

Safety/Crime

The local community's Uniform Crime Reports (UCR) Index for 2002 per 100,000 people and the national UCR based on information from the Federal Bureau of Investigation (FBI) for 2002 is provided. The basis of the data (either MSA or state) is indicated.

Local UCR	6,680.7	Basis: MSA
National UCR	4,118.8	

Transportation

Distance to an airport shows convenience and availability of airline transportation. Public transportation shows potential for members and DoD civilians to use it to commute to/from work under normal circumstances and for leisure.

Distance from NAVMARCORESCEN_BATON_ROUGE_LA to nearest commercial airport: 1.0 miles

Is NAVMARCORESCEN_BATON_ROUGE_LA served by regularly scheduled public transportation? Yes

Utilities

This attribute identifies a local community's water and sewer systems' ability to receive 1,000 additional people.

DRAFT DELIBERATIVE DOCUMENT - FOR DISCUSSION PURPOSES ONLY - NOT RELEASABLE UNDER FOIA

This document may contain information protected from disclosure by public law, regulations or orders. Does the local community's water system have the ability to meet an expanded need of an additional 1,000 people moving in the local community? Yes

Does the local community's sewer system have the ability to meet an expanded need of an additional 1,000 people moving in the local community? Yes

Summary of Scenario Environmental Impacts DON scenario DON-0118

Action 1: Close Navy Marine Corps Reserve Center Baton Rouge, LA and relocate Navy and Marine Corps reserve units and support staff to Armed Forces Reserve Center, Baton Rouge, LA

General Environmental Impacts

Environmental Resource Area	Navy Marine Corps Reserve Center Baton Rouge, LA (Activity Closed)
Air Quality	No impact.
Cultural/Archeological/ Tribal Resources	No impact.
Dredging	No impact.
Land Use Constraints/Sensitive Resource Areas	No impact.
Marine Mammals/Marine Resources/ Marine Sanctuaries	No impact.
Noise	No impact.
Threatened& Endangered Species/Critical Habitat	No impact.
Waste Management	No impact.
Water Resources	No impact.
Wetlands	No impact.

Impacts of Costs

Selection Criterion 8	Navy Marine Corps Reserve Center Baton Rouge, LA
Environmental Points	(Activity Closed)
Environmental Restoration	No DERA Program
Waste Management	None
Environmental Compliance	None